

Brogent Technologies Inc.

## 2017

# **Annual Report**

#### Notice to readers

This English-version annual report is a summary translation of the Chinese version and is not an official document of the shareholders' meeting. If there is any discrepancy between the English and Chinese versions, the Chinese version shall prevail.

Date Printed: 02 April, 2018

Taiwan Stock Exchange Market Observation Post System: http://newmops.twse.com.tw

1. Name, Title, Contact No., and Email of the Company's spokesperson

Spokesperson name: Chih-Hung Ouyang

Title: President

Telephone:(07)537-2869 Email:stock@brogent.com

Representative spokesperson: Hui-Chuang Lin

Title: Chief Financial Officer

Telephone:(07)537-2869

Email:stock@brogent.com

2. Head office address and telephone no.

Head office: Number 9, Fuxing 4th Rd., Qianzhen District, Kaohsiung City (80661) Taiwan

Telephone: (07) 537-2869

3. Name, address, website, and telephone no. of stock transfer agency

Stock transfer institute: Share Administration Agency, Taishin International Bank

Address: No.96, Sec. 1, Jianguo N. Rd., Jhongshan District, Taipei City 10489, Taiwan

Website:www.taishinbank.com.tw

Telephone: (02) 2504-8125

4. External auditor for most recent financial statement

External auditor: Yielson Chang, CPA

Yu-Chieh Lo, CPA

Accounting firm: Grant Thornton Taiwan

Address: 13F.-2&-3, No.91 Chung Shan 2nd Road, Kaohsiung, Taiwan

Website: www.gti.com.tw Telephone: (07)537-2589

5. Name of overseas trading office of listed valuable securities and method of searching for information of valuable overseas securities: None.

6. Company website: www.brogent.com

## **Table of Contents**

	${f I}$	Page
I.	LETTER TO SHAREHOLDERS	- 1 -
II.	COMPANY PROFILE	- 6 -
1.	DATE OF ESTABLISHMENT	- 6 -
2.	COMPANY HISTORY	- 6 -
III.	CORPORATE GOVERNANCE REPORT.	- 9 -
1.	ORGANIZATIONAL SYSTEM	- 9 -
2.	PROFILE OF DIRECTORS, SUPERVISORS, PRESIDENT, VICE PRESIDENTS, ASSISTANT VICE PRESIDENTS, AND DEPARTMENT AND BRANCH DIRECTORS	
4. I	MPLEMENTATION OF CORPORATE GOVERNANCE	. 20
5. I	NFORMATION ON FEES TO CPA	. 44
6.	CHANGES TO CPA INFORMATION	. 45
7.	THE CHAIRMAN, PRESIDENT, FINANCIAL OR ACCOUNTING MANAGER OF THE COMPANY WHO HAD WORKED FOR THE CERTIFYING ACCOUNTING FIRM OR ITS AFFILIATED ENTERPRISE IN THE PAST YEAR	. 45
8.	SHARE TRANSFER BY DIRECTORS, SUPERVISORS, MANAGERS AND SHAREHOLDER HOLDING MORE THAN 10% INTERESTS AND CHANGES TO SHARE PLEDGING BY TH IN THE PAST YEAR AND UP TO THE DATE OF REPORT	EM
9.	INFORMATION ON RELATIONSHIP BETWEEN ANY OF THE TOP TEN SHAREHOLDERS (RELATED PARTY, SPOUSE, OR KINSHIP WITHIN THE SECOND DEGREE)	
10.	THE SHAREHOLDING OF THE COMPANY, DIRECTOR, SUPERVISOR, MANAGEMENT AND AN ENTERPRISE THAT IS DIRECTLY OR INDIRECTLY CONTROLLED BY THE COMPANY IN THE INVESTED COMPANY, AND CONSOLIDATE THE SHAREHOLDING PERCENTAGE:	. 48
IV.	PLACEMENT SITUATION	. 49
1.	COMPANY CAPITAL AND SHARE CAPITAL	. 49
2.	CORPORATE BOND (INCLUDING OVERSEAS CORPORATE BOND)	. 56
3.	ISSUANCE OF PREFERRED STOCKS	. 58
4.	ISSUANCE OF GLOBAL DEPOSITARY RECEIPTS (GDR)	. 58
5.	EXERCISE OF EMPLOYEE STOCK OPTION PLAN (ESOP)	. 58
6.	RESTRICTED STOCK AWARDS	. 58
7.	MERGER AND ACQUISITION	. 58
8	ISSUANCE OF NEW SHARES FOR ACQUISITION OF SHARES OF OTHER COMPANIES	

IMPLEMENTATION OF CAPITAL ALLOCATION PLAN	58
BUSINESS OVERVIEW	59
BUSINESS ACTIVITIES	59
MARKET, PRODUCTION AND SALES	70
EMPLOYEE INFORMATION IN THE PAST 2 YEARS TO THE DATE OF THE ANNUAL REPORT	84
ENVIRONMENTAL PROTECTION EXPENDITURE INFORMATION	84
LABOR RELATIONS	87
IMPORTANT CONTRACTS	90
FINANCIAL OVERVIEW	91
CONDENSED BALANCE SHEETS AND STATEMENT OF INCOME (2011 - 2015)	91
FINANCIAL ANALYSIS	96
SUPERVISOR REVIEW REPORT.	. 100
FINANCIAL REPORT AND CPA REVIEW REPORT	. 100
NDIVIDUAL FINANCIAL REPORT REVIEWED BY CPA (2011 - 2015)	. 100
FINANCIAL DIFFICULTIES AND CORPORATE EVENTS ENCOUNTERED BY THE COMPA AND AFFILIATES IN THE PAST TWO YEARS AND UP TO THE DATE OF REPORT THAT HAVE MATERIAL IMPACT ON THE FINANCIAL STATUS OF THE COMPANY	
I.PRECAUTIONS OF REVIEW AND ANALYSIS OF FINANCIAL STATUS AND BUSINE	
	. 103
OPERATIONOPERATION ON FINANCIAL POSITION AND BUSINESS	. 104
INVESTMENT POLICY IN THE PAST YEAR, PROFIT/LOSS ANALYSIS, IMPROVEMENT PLAN, AND INVESTMENT PLAN FOR THE COMING YEAR	. 104
NALYSIS OF RISKS IN RECENT YEARS UP TO THE PUBLISHING DATE OF THE ANNUARE PORT	
OTHER IMPORTANT EVENTS	110
II. IMPORTANT NOTICES	111
PROFILE ON AFFILIATES AND SUBSIDIARIES	111
PRIVATE PLACEMENT OF CORPORATE BONDS IN THE PAST YEARS TO THE DATE OF	
	BUSINESS OVERVIEW  BUSINESS ACTIVITIES.  MARKET, PRODUCTION AND SALES.  EMPLOYEE INFORMATION IN THE PAST 2 YEARS TO THE DATE OF THE ANNUAL REPORT.  ENVIRONMENTAL PROTECTION EXPENDITURE INFORMATION.  LABOR RELATIONS.  IMPORTANT CONTRACTS.  FINANCIAL OVERVIEW.  CONDENSED BALANCE SHEETS AND STATEMENT OF INCOME (2011 - 2015).  FINANCIAL ANALYSIS.  SUPERVISOR REVIEW REPORT.  FINANCIAL REPORT AND CPA REVIEW REPORT.  NOIVIDUAL FINANCIAL REPORT REVIEWED BY CPA (2011 - 2015).  FINANCIAL DIFFICULTIES AND CORPORATE EVENTS ENCOUNTERED BY THE COMPAND AFFILIATES IN THE PAST TWO YEARS AND UP TO THE DATE OF REPORT THAT HAVE MATERIAL IMPACT ON THE FINANCIAL STATUS OF THE COMPANY.  LPRECAUTIONS OF REVIEW AND ANALYSIS OF FINANCIAL STATUS AND BUSINE PERFORMANCE.  FINANCIAL STATUS.  FINANCIAL PERFORMANCE.  CASH FLOWS.  SEFECT OF MAJOR CAPITAL SPENDING ON FINANCIAL POSITION AND BUSINESS OPERATION.  NVESTMENT POLICY IN THE PAST YEAR, PROFIT/LOSS ANALYSIS, IMPROVEMENT PLAN, AND INVESTMENT PLAN FOR THE COMING YEAR  NALYSIS OF RISKS IN RECENT YEARS UP TO THE PUBLISHING DATE OF THE ANNUA REPORT.  OTHER IMPORTANT EVENTS.  II. IMPORTANT NOTICES.  PROFILE ON AFFILIATES AND SUBSIDIARIES.

3.	HOLDING OR DISPOSAL OF STOCKS OF THE COMPANY BY SUBSIDIARIES IN THE PA	AST
	YEAR AND UP TO THE DATE OF REPORT: NOT APPLICABLE.	118
4.	OTHER SUPPLEMENTAL INFORMATION	118
IX.	ITEMS OF IMPACT OF INTERESTS OF SHAREHOLDERS OR STOCK PRICE	118
AP	PENDIX	119
API	PENDIX 1: STATEMENT OF INTERNAL CONTROL SYSTEM	119
AP	PENDIX 2 : SUPERVISOR'S REVIEW REPORT	. 120
API	PENDIX 3: CONSOLIDATED FINANCIAL STATEMENTS AND INDEPENDENT AUDITOR	S'
	REPORT	. 121

## I. Letter to Shareholders

Dear Shareholders,

We thank you for your support to Brogent Technologies (hereafter "Brogent") and for attending our annual 2018 shareholders' meeting amidst your busy schedule.

In 2017, Brogent's revenue amounted to NT\$1,514 million. The gross profit was NT\$725 million. The operating profit was NT\$340 million. The net income was NT\$271 million, the earnings per share reached NT\$6.00. The total amount of new contract signed in 2017 broke our company's record again. There was an 8.5% growth on the total amount of new contracts in 2017. In addition to construction contracts, film production and service and maintenance revenue made significant improvement over the year.

In 2017, there were three flying theaters opening in Europe, i.e. German, Spain and Netherland. Among them, Europa Park had an outstanding record by its over 2 million visitors within only 6 months. In addition, the i-Ride "Voletarium" of Europa Park has awarded Europe's Best New Ride, which further established the leading status of Brogent's brand in the high-end theme park market. As for the Asian market, we expect that Chinese theme parks will head for a high-value direction in the near future; Brogent had several sales contracts signed with premium Chinese franchise companies. Starting this year, our revenue will benefit from the mid-to-low end market; though the revenue from high-end market will grow steadily, the profit from the mid-to-low end one will surge significantly. The equipment maintenance cycle of the mid-to-low end market is relatively short; therefore, we look forward to seeing that the service and maintenance revenue becomes our next profit driver which cannot be underestimated. The Company continues to expand its scale of operations and diversification; in the foreseeable future, the operation of Brogent will be driven by three aspects, i.e. the high-end market, the mid-to-low end market and film and equipment maintenance.

For years, the Company continues to engage in advanced technological R&D and innovative applications, and implement product-centric design and research as well as

systematic management to maintain the leading position of products and technologies. Our new product Q-Ride launched in IAAPA Attractions Expo in Orlando, Florida, U.S.A. Q-Ride combines AR and VR technology; with a VR gaggle, Q-Ride can extend the experience of premium theme parks to the undeveloped and unsatisfied markets. The current market looks high on this new product; we are confident to win more new contracts through it!

As Brogent expands its operation globally and the profit grows steadily, we have initiated the construction of Taiwan's theme park industry supply chain. Last October, we held our "i-Ride Experience Center" grand opening ceremony in our Kaohsiung headquarters; the center has earned positive reviews. The "i-Ride Experience Center" has run by its subsidiary "Brogent Global Inc." for the operation execution and been supported by Brogent for the integration of software and hardware. We expect to connect Taiwan's premium manufacturers through this "store-front-and-factory-back" business model, in order to present sophisticated craftworks of Taiwan to the world. Looking ahead, the Company and all of its employees will continue to achieve the Company's various operating goals in gratitude of each and every shareholder's long-term support and encouragement.

Our best wishes for the health and prosperity of all our shareholders!

Chairman, Chung-Ming Huang



#### 1. Accomplishments in 2017

#### (1) Business Plan Implementation Outcomes in 2017

Unit: NT\$1,000

Year Item	2016	2017	Change (amount)	% Change
Sales revenue	881,670	1,514,469	632,799	71.77
Gross profit	444,937	725,335	280,398	63.02
Operating expenses	336,429	384,601	48,172	14.32
Operating income	108,508	340,734	232,226	214.02
Net income (loss) before tax	129,584	327,563	197,979	152.78
Net income(loss)	106,112	271,181	165,069	155.56

#### (2) 2017 Budget Execution

According to the Regulations Governing the Publication of Financial Forecasts of Public Companies, the Company did not need to compile a financial forecast for 2017, and therefore this section is not disclosed.

#### (3) Analysis of Financial Gains and Losses and Profitability

Unit: NT1,000

			,
Item	Year	2016	2017
Financial	Debt-to-assets ratio	19.56	19.26
structure (%)	Long-term fund to property, plant and equipment (fixed assets) ratio	370.76	332.31
	Current ratio	728.64	703.72
Solvency (%)	Quick ratio	537.88	451.84
	Times interest earned	2615.71	5351.09
	Return on assets (%)	3.45	8.17
	Return on equity (%)	4.08	9.95
Profitability	Paid-in capital to income before tax (%)	29.00	73.32
	Net profit margin (%)	12.04	17.91
	Earnings per share (NT\$)	2.30	6.0

#### (4) Research and Development

To continuously enhance the Company's competitiveness, the Company has always actively invested in R&D efforts. In 2016 and 2017, it has expended a total of NT\$95.569 million and NT\$129.949 million in R&D, respectively accounting for 10.84% and 8.58% of the net operating income. 2017 R&D expense was lowered maily because the development of new projects was encluded in the cost of good sold.

# (5) Impacts of External Competitive Environment, Regulatory Environment, and Overall Operation Environment

The Company operates its business in accordance with domestic and foreign laws and regulations and periodically notes any changes in domestic and foreign policies and development trends, to facilitate immediate response. The Company's employees also receive training regularly to update them on current political and economic changes and trends; therefore, changes to laws and regulations will not exert a material impact on the Company's business development.

Regarding external competition and the overall business environment, because the Company has successfully expanded into overseas markets in 2016, we will continue to develop our businesses based on market internationalization. By seeking high-quality customers, attaining product recognition, raising product sales prices, and adopting a product composite marketing model concurrent with mature technologies and scaled production, the Company expects to accurately ascertain the pulse of the global market. Thus, based on the economic recovery of European and American countries as well as China's entertainment market demand, Brogent will expand its businesses into the global market, thereby enhancing its overall revenue performance.

#### 2. Summary of Business Plan for 2018

## (1) 2018 Operational Goals and Crucial Product Marketing Policies

- 1. Continue to optimize the quality of sensory simulation amusement park facilities and diversify product category.
- 2. Actively extend into the international market and raise its global brand

awareness.

- 3. Deepen the design and production of digital contents and heighten product added value.
- 4. Engage in industry–academic cooperation to actively cultivate high-quality specialists in digital content.

#### (2) Expected Sales Volume and Criteria

The Company's operational revenues mainly come from the sales of motion simulation entertainment facilities. According to the Regulations Governing the Publication of Financial Forecasts of Public Companies, the Company did not need to compile a financial forecast for 2016, and therefore this section is not disclosed.

#### 3. Future Corporate Development Strategy

- (1) Product diversification: We will continue to extend our product line from the current 15 product types.
- (2) Market internationalization: The North America and European markets are growing rapidly, with the Chinese market will become the largest single market.
- (3) Diversification of revenue models: In addition to the outright selling of our equipment, profit distribution, ventures, peripheral products, themed IP, and content licensing will also be our stable source of income.
- (4) Integration of strategic partner resources: Licensing of themed IPs will be strengthened, and more business locations will be established.

## **II. Company Profile**

# 1. Date of Establishment October 30, 2001.

### 2. Company History

Company milestones up to the date of this report:

April 2011	Opening of 4D Theater at Formosan Aboriginal Culture Village.							
June 2011	Conversion of employee stock options to 1,744,000 ordinary shares; the paid-up							
June 2011	capital following capital increase totaled to NT\$213,560,000.							
Santambar 2011	Seasoned equity offering (SEO) of NT\$12,700,000; following capital increase, the							
September 2011	paid-up capital totaled to NT\$226,260,000.							
October 2011	Approved public offering of stock.							
December 2011	Registered on emerging stock market.							
June 2012	Constructed started on new research and test center at Kaohsiung Software Park.							
September 2012	Passed the market listing application by the Board of Directors of the Taipei Exchange.							
Na	Public underwriting of SEO prior to listing amounted to NT\$28,290,000, and the							
November 2012	paid-up capital following capital increase totaled to NT\$254,550,000.							
December 2012	Stock market launch.							
January 2013	Completion of the operational headquarters and R&D test center.							
F.1 2012	The i-Ride passed China's A-grade large-scale amusement park facility							
February 2013	authentication and a commercial business license was received for it.							
April 2013	The i-Ride opened at an anime themed shopping center in Hangzhou, China.							
July 2013	The new generation of i-Ride, Fly Over Canada, opened in Vancouver,							
July 2013	Canada.							
October 2013	Attended the National Palace Museum First New Media creative contest; the							
October 2013	Company's 3D interactive new media art gained honorable mention.							
October 2013	Signed a Memorandum of Understanding with Kodansha, Japan.							
October 2013	Surplus transfer of NT\$12,727,500, and the paid-up capital following capital increase							
October 2013	totaled to NT\$267,277,500.							
Echrucry 2014	Conversion of convertible corporate bond to ordinary bond totaled to NT\$7,422,770;							
February 2014	the paid-up capital following capital increase totaled to NT\$274,700,270.							
	First-quarter revenue reached NT\$312 million, with net profit after tax							
March 2014	amounting to NT\$100 million, both represented record highs in Brogent's							
	history.							
April 2014	The i-Ride received the 2014 Taiwan Excellence Reward for the category of							

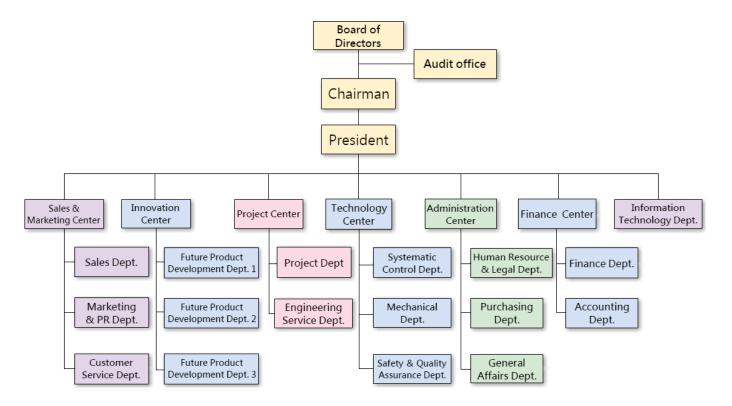
	fashion, life, culture and creativity product.								
2014	Conversion of convertible corporate bond to ordinary bond totaled to NT\$15,433,990;								
May 2014	the paid-up capital following capital increase totaled to NT\$290,134,260.								
June 2014	Held the Groundbreaking Ceremony for the 2nd stage of the R&D Center.								
X 1 2014	Fuji Q Highland held the Grand Opening of the i-Ride flight theater "Fuji								
July 2014	Airways" in Fujiyoshida, Japan.								
T 1 2014	Conversion of convertible corporate bond to ordinary bond totaled to NT\$18,753,440;								
July 2014	the paid-up capital following capital increase totaled to NT\$308,887,700.								
September 2014	Capital reserve transfer of NT\$27,470,020; the paid-up capital following capital								
0.4.12014	increase totaled to NT\$336,357,720.								
October 2014	Signed the "Attack on Titan" IP licensing contract with Kodansha Ltd.								
November 2014	Conversion of convertible corporate bond to ordinary bond totaled to NT\$442,070; the paid-up capital following capital increase totaled to NT\$336,799,790.								
1	Seasoned equity offering (SEO) of NT\$60,000,000; following capital increase, the								
January 2015	paid-up capital totaled to NT\$396,799,770.								
January 2015	Signed another MOU with Kodansha Ltd. to establish marketing companies								
January 2015	for peripheral products.								
	Awarded the Potential Mittelstand Enterprise for the 3rd Taiwan Mittelstand								
March 2015	Award held by the Industrial Development Bureau, Ministry of Economic								
	Affairs (MOEA).								
June 2015	Seasoned equity offering (SEO) of NT\$10,300,000, following capital increase, the								
June 2013	paid-up capital totaled to NT\$407,099,770.								
July 2015	Surplus transfer of NT\$39,680,000, following capital increase, the paid-up capital								
July 2015	totaled to NT\$446,779,770.								
November 2015	Awarded government subsidies under the international market development								
11010111001 2013	program by the Bureau of Foreign Trade, Ministry of Economic Affairs.								
December 2015	The grand opening of i-Ride flight theater themed "Attack on Titan" was								
December 2015	held in Shan-Shun World, Toufen Township, Miaoli County, Taiwan.								
January 2016	Grand opening of the 2 <sup>nd</sup> stage Office Building.								
March 2016	Grand opening of the 4D motion simulating theater in the famous European								
Widien 2010	safari "Zoo Emmen" in Netherlands.								
April 2016	New launch of i-Ride flight theater "FlyOver America" in Mall of								
71pm 2010	America, Minnesota, U.S.A.								
May 2016	The Joint Research and Development Center between Brogent and								
111uy 2010	National Sun Yat-Sen University was established.								

	The Research and Development Center of Somatosensory Content								
July 2016	between Brogent and Southern Taiwan University of Science and								
	Technology was established.								
Contombou 2016	The Lord Mayor of Brisbane, Australia, Graham Quirk, visited Brogent								
September 2016	with the Brisbane delegation and experienced i-Ride flight theater.								
December 2016	Awarded the Enterprise with Outstanding Contribution by Export								
December 2010	Processing Zone, M.O.E.								
March 2017	Feng Tang, Minister without Portfolio of Executive Yuan, came to Brogent								
Widicii 2017	to experience i-Ride flight theater.								
March 2017	Activated the filming project "Flying Over Australia" with Cutting Edge, a								
Water 2017	leading Australian filmmaker.								
April 2017	The Flying Theater of Spain's famous theme park officially opened								
J 2017	The Flying Theater "Voletarium" of Germany's prestigious Europa Park								
June 2017	officially opened.								
September 2017	Won Europe's Best New Ride of the European Star Awards 2017.								
Oatobar 2017	The Flying Theater "This is Holland" of Netherland officially opened in								
October 2017	Amsterdam.								
November 2017	Brognet's i-Ride Experience Center officially opened in Kaohsiung								
November 2017	Software Park.								
November 2017	Brogent's new VR product "Q-Ride" launched in IAAPA Attractions Expo								
November 2017	in Orlando, Florida, U.S.A.								
December 2017	Dentsu Japan invested in Brogent's subsidiary "Brogent Japan								
December 2017	Entertainment."								
December 2017	Vice President Chien-Jen Chen visited i-Ride Experience Center of								
December 2017	Brogent.								

## III. Corporate Governance Report

### 1. Organizational System

(1) Organizational Profile



## (2) Business Activities of Each Major Division

Major Divisions	Primary Duties
Chairman's Office	Supervise the execution of the corporate internal audit
Audit Office	<ul> <li>A.Inspects and evaluates whether internal control systems are sound and provides recommendations relating to analysis and evaluations.</li> <li>B.Plan, implement, and improve internal auditing systems; requests operational procedures to comply with laws, regulations, and articles of incorporation; and assists in increasing business performance.</li> </ul>
President's Office	<ul><li>A.Plan the corporate mid-term and long-term business strategy, as well as the new business direction and market deployment.</li><li>B.Control and evaluate the operation results of subsidiaries.</li></ul>

Major Divisions	Primary Duties
Sales & Marketing Center	<ul> <li>A. Plan and implement marketing strategies.</li> <li>B.Achieve company-defined business goals and prepare for overseas exhibitions.</li> <li>C.Handle general tasks (product presentation, proposal, quotation, negotiation, payment collection, and payment notification) and determine customer's status in contract compliance.</li> <li>D.Coordinate and communicate with marketing business and technical teams.</li> </ul>
Innovation Center	<ul><li>A.Design and excute new technology and products.</li><li>B. Develop new interactive game.</li><li>C. Produce animation.</li></ul>
Project Center	<ul><li>A.Supervisor implementation and management of construction projects.</li><li>B.Communicate and manage customers when implementing projects.</li></ul>
Technology Center	<ul> <li>A.Design, develop, and produce hardware structures such as six-axis platforms, steel structures, and dynamic structures such as elevators.</li> <li>B.Organize and archive information for certification regulations and product technical operating maintenance handbook.</li> </ul>
Finance Center	<ul> <li>A.Formulate financial plans, business strategy, treasury and risk management.</li> <li>B.Manage and operate accounting, budgeting, tax, and stock affairs, and provide analysis and reports to assist decision-making.</li> </ul>
Administration Center	<ul> <li>A.Organize and plan human resources, recruit and train employees, develop and plan employee salaries.</li> <li>B.Carry out performance evaluations and devise welfare policies</li> <li>C.Assisting departments' Chinese and English contract(s) drafting and reviewing, providing negotiation strategies and analysis of legal risks. Assisting departments' legal dispute conducting and discussing risk preventing strategies.</li> <li>D.Assist in executing and promoting general affairs and cooperate with establishing relevant systems</li> <li>E.Control product production processes and manage outsourced contractors.</li> </ul>
IT Department	<ul> <li>A.Develop and maintain computer networks and application systems.</li> <li>B.Maintain and manage computer hardware, peripheral equipment, and information files.</li> <li>C.Plan and execute system safety.</li> </ul>

# 2. Profile of Directors, Supervisors, President, Vice Presidents, Assistant Vice Presidents, and Department and Branch Directors

- (1) Directors and Supervisors
  - 1. Directors and Supervisors

March 31, 2018; Unit: Shares; %

Title	Nationality or place of registration	Name	Date elected	Term	Date first elected	n	elected		Number of shares currently held		Shares held by spouse and minor children		Number of shares held in the name of others		Education/work experience	Other positions	Other officer, director or supervisor who is the spouse or a relative within the second degree				
						Shares	Share holding Percentage	Number of shares	Shareholding Percentage	Number of shares	Shareholding Percentage	Number of shares	Shareh olding Percentage	gs ege		Title	Name	Relationship			
Chairman	ROC	Chung-Ming Huang	2017.05.31	3 years	2011.10.05	2,381,654	5.33%	2,381,654	5.33%	269,784	0.60%	2,381,654	5.33%	1.Ph.D in Engineering Management,     University Of Missouri-Rolla     2.Director, Business Administration     Office; Dean, Engineering &         Management of Advanced         Technology Dept; Dean,         International Business Dept, Chang         Jung Christian University     3.Supervisor, Taiwan Water         Corporation	Director, Fu Yi Investment Ltd.     Professor,     Engineering & Management of Advanced     Technology Dept, Chang Jung     Christian     University	None.	None.	None.			
Director	ROC	Chih-Hung Ouyang	2017.05.31	3 years	2011.10.05	2,822,581	6.32%	2,822,581	6.32%	80,308	0.18%	2,822,581	6.32%	1.Electrical Engineering, National Sun Yat-sen University     2.R&D Engineer, Acer Incorporated     3.Project Manager, Ai West Co. Ltd.     4.President, Micro Sova	<ol> <li>President, Brogent Techonologies Inc.</li> <li>Chairman, Fu Wu Investment Ltd.</li> <li>Chairman, Brogent Global Inc.</li> <li>Chairman, Brogent Mechanical Inc.</li> </ol>	None.	None.	None.			
Director	ROC	Chin-Huo Huang	2017.05.31	3 years	2011.10.05	912,256	2.04%	912,256	2.04%	200,771	0.45%	912,256	2.04%	1.Chang Hua Industrial Vocational     High School     2.Director, SANFU Motors Industrial     Corp.     3.Director, Chun Ying Metal     Industrial Co., Ltd.	Chairman, Fu Ying Metal Industrial Co., Ltd.     Chairman, Fujing Co., Ltd.	None.	None.	None.			
Direcor		Chang chun Investment Co. Ltd.	2017.05.31	3	2016.05.21	1,706,565	3.82%	1,706,565	3.82%	_	_	1,706,565	3.82%	M.B.A., National Taiwan     University     Director, Mass Solutio	Vice President, Investment Administration	None.	None.	None.			
Direcor	1 12 ( )( )	Representa -tive: Chih-Chua n Chen	2017.03.31	years	years	2016.05.31	2016.05.31	2016.05.31	24,144	0.05%	24,144	0.05%	_	_	24,144	0.05%	Technologies 3.Supervisor, RT-Mart International 4.Supervisor, Gogoro Taiwan Limited	Division, RT-Mart International	None.	NOHE.	rvone.

Title	Nationality or place of registration	Name	Date elected	Tarm	Tarm	Tarm	Tarm	Tarm	Date first elected	elected		Number of shares currently held		Shares held by spouse and minor children		Number of shares held in the name of others		Education/work experience	Other positions	Other officer, director or supervisor who is the spouse or a relative within the second degree		
						Shares	Share holding Percentage	Number of shares	Shareholding Percentage	Number of shares	Shareholding Percentage	Number of shares	Shareh olding Percentage			Title	Name	Relationship				
Direcor	ROC	Chun-Hao Cheng (Note 1)	2017.05.31	3 years	2016.05.31	125,781	0.28%	125,781	0.28%	_	_	_	_	1.Ph.D in Business Studies, Meiji     University     2.Supervisor, Taiwan Water     Corporation     3.Associate Professor, Department of     Finance, I-Shou University     4.Associate Professor, Graduate     Institute of Hospitality     Management, NKUHT	Professor, Graduate Institute of Hospitality Management, NKUHT	None.	None.	None.				
Independent Director	ROC	Chin-We n Chuang	2017.05.31	3 years	2011.11.23	_	_	-	_	2,291	0.01%	_	_	Ph D in Control System,     Department of Electrical     Engineering, National Sun     Yat-sen University (NSYSU)     Professor of the Department of     Electrical Engineering, I Shou     University     Dean of College of Electrical and     Information Engineering	_	None.	None.	None.				
Independent Director	ROC	Shun-Jen Cheng	2017.05.31	3 years	2013.06.19	_	-	I	_	_	_	_	_	1.Ph.D in Business Studies, Manuel L.Q University 2.Doctoral Seminar in Institute of Technology & Innovation Management, Chung Hua University	1. Consultant at Kaohsiung City Government 2. Vice President, Cheng Shiu University	None.	None.	None.				
Supervisor		Yung-Lia ng Huang	2017.05.31	3 years	2014.06.11	1,050,466	2.35%	1,050,466	2.35%	_	_	_	_	Masters in Business Management, US International Asia Pacific University     Continued education in Masters Program at Dayeh University     Media advertisement agency	Director, Wing Yue Advertising Company	None.	None.	None.				
Supervisor	ROC	Yi-Hsiang Huang	2017.05.31	3 years	2016.05.31	_			_	_	_	_	_	1.Ph.D, Financial Management,     National Central University     2.Department Chair, Department of     Finance, National University of     Kaohsiung     3.Director, Extension Education     Center, National University of     Kaohsiung	Professor, Department of Finance, National University of Kaohsiung	None.	None.	None.				

Title	Nationality or place of registration	Name	Date elected	Term	Date first	Numbe shares hele electe	d when	Number of currentl	y held	Shares h spouse an child	d minor ren	Number of held in the of oth	e name ers	Education/work experience	Other positions	relativ		who is or a in the
						Shares	Share holding Percentage	Number of shares	Shareholding Percentage	Number of shares	Shareholding Percentage	Number of shares	Shareh olding Percentage			Title	Name	Relationship
Supervisor	ROC	Ken-Hua ng Lin	2017.05.31		2016.05.31	0.00%	0	0.00%	0	4,000	0.01%	0.00%		Urbana-Champaign.  2 master of science, the Graduate	Director of southern taiwan industry promotion center	None.	None.	None.

2. Director and Supervisor Expertise and Independence

	Has at least 5 year	rs of work experience an ving professional qualific	d meets one of		Meet	the i	ndep	ende	nce c	riteri	a (No	ote 1)	)	Number of other public
Name Criteria	An instructor or higher position in a department of commerce, law, finance, accounting or other department related to the business needs of the Company in a public or private junior college or university	A judge, public prosecutor, attorney, accountant, or other professional or technical specialist related to the needs of the Company who has passed a national examination and received a certificate therefor	Has work experience in commerce, law, finance, or accounting or a profession necessary for the business of the Company	1	2	3	4	5	6	7	8	9	10	companies in which the Director also serves as an Independen t Director
Chung-Ming Huang	<b>√</b>		✓	✓	✓	-	✓	-	✓	✓	✓	✓	✓	None.
Chih-Hung Ouyang			✓	-	-	-	✓	-	✓	✓	✓	✓	✓	None.
Chin-Huo Huang			✓	✓	✓	-	✓	✓	✓	✓	✓	✓	✓	None.
Chang chun Investment Co. Ltd Representative: Chih-Chuan Chen			<b>~</b>	<b>√</b>	<b>√</b>	1	<b>&gt;</b>	<b>√</b>	>	<b>√</b>	✓	<b>√</b>	-	None.
Chun-Hao Cheng	✓		✓	✓	-	✓	✓	✓	✓	✓	✓	✓	✓	None.
Chin-Wen Chuang	✓		✓	✓	✓	✓	✓	✓	✓	✓	✓	✓	✓	None.
Shun-Jen Cheng	✓		✓	<b>✓</b>	✓	✓	<b>✓</b>	<b>✓</b>	✓	✓	✓	✓	✓	2
Yung-Liang Huang			✓	✓	✓	-	✓	✓	✓	✓	✓	✓	✓	None.
Yi-Hsiang Huang	✓		✓	✓	✓	✓	✓	✓	✓	✓	✓	✓	✓	None.
Ken-Huang Lin	✓		<b>✓</b>	✓	✓	✓	✓	✓	✓	✓	✓	✓	✓	None.

Note 1: If a director or supervisor meets any of the following criteria in the two years before being elected or during the term of office, a check "✓" is placed in the corresponding boxes.

- (1) Not an employee of the Company or any of its affiliates.
- (2) Not a Director or Supervisor of the Company or any of its affiliates unless the person is an Independent Director of the Company or its parent company, or any subsidiary in which the Company holds, directly and indirectly, more than 50% of the voting shares.
- (3) Not a natural-person shareholder whose shareholding, together with those of his/her spouse, minor children, and shares held under others' names, exceed 1% of the total number of outstanding shares of the Company, or ranks the person in the top ten shareholders of the Company.
- (4) Not a spouse, relative within second degree of kinship, or lineal relative within third degree of kinship of any of the persons in the preceding three paragraphs.
- (5) Not a director, supervisor or employee of a juristic-person shareholder that holds directly 5% or more of the total number of outstanding shares of the Company or ranks in the top five shareholders.
- (6) Not a director, supervisor, manager or shareholder holding 5% or more of the shares of a specified company or institution that has a financial or business relationship with the Company.
- (7) Not a professional or an owner, partner, director, supervisor, manager or a spouse of the abovementioned who provides commercial, legal, financial, accounting services or consultation to the Company or an affiliate of the Company. Excluding members of compensation committee who exercise power in accordance with Article 7 of the Regulations Governing the Appointment and Exercise of Powers by the Compensation committee of a Company Whose Stock is Listed on the Stock Exchange or Traded Over the Counter.
- (8) Not having a marital relationship or a relative within the second degree of kinship to any other director of the Company.
- (9) Not corresponding to any of the situations set forth in Article 30 of the Company Act of the R.O.C.
- (10)Not a government agency, juristic person, or its representative set forth in Article 27 of the Company Act of the R.O.C.

### (2) Profile of President, Vice Presidents, Assistant Vice Presidents, and Department Directors

March 31, 2018; Unit: Shares; %

Title	Nationality	Name	Date appointed	Shares	held	Shares h spouse child	and and	in th	es held e name others	Education/work experience	Other positions	sup	pervisor se or a r	r, director or who is the elative within degree
				Shares	Shareholding Percentage	Shares	Shareholding Percentage	Shares	Shareholding Percentage			Title	Name	Relationship
President	ROC	Chih-Hung Ouyang	2001.10	2,822,581	6.32%	80,308		-	-	Electrical Engineering, National Sun Yat-sen University R&D Engineer, Acer Incorporated Project Manager, Ai West Co. Ltd. President, Micro Sova	Chairman, Fu Wu Investment Ltd. Chairman, Brogent Global Inc. Chairman, Brogent Machanical Inc.	-	-	-
Chief Financial Officer	ROC	Sui-Chuan Lin	2013.01	170,462	0.38%	22,585	0.05%	-	-	Master Graduate from the Department of Finance, National Sun Yat-sen University Finance Office at Chienmei Construction Development Corp. Finance Department Manager at Brogent Technology	Supervisor, Brogent Global Inc.	1	-	-
Director of Technology Center	ROC	Teng-Hung Lai	2010.11	25,442	0.06	-	-	-	-	Masters in the Department of Computer Science and Engineering at National Chung-Hsing University Technical Chief Officer at Meihsing Technology President of Liang Chuan Co. Ltd.	Director, Brogent Machanical Inc.	1	-	-
Chief Engineer & Director of Project Center	ROC	Yi-Chung Huang	2015.08	19,313	0.04	-	-	-	-	PhD, Electrical Engineering, National Sun Yat-sen University Chang Gu Construction Inc. Manager, KungYuanInternational Technology	Chairman,Tong Shun Technology Inc.	-	-	-
Senior Manager of Audit Office	ROC	Hui-Ping Li	2008.03	30,077	0.07	3,000	0.01	-	-	Master Graduate from the Department of Finance, National Sun Yat-sen University Accounting Department in Taiflex Scientific Co. Ltd.  Auditor at Ernst & Young Global Limited	None.	-	-	-

### 3. Remunerations to Directors, Supervisors, President, and Vice Presidents in recent years

1. Remunerations to Directors (including Independent Directors) in the most recent year (2017)

Unit: NT\$1,000

				Е	Director'	s remur	eration									Pa	y recei	ved as a	an empl	oyee						
		Remur		Pens	ion (B)	appro	nings priation C)	Busi	iness ase (D)	B, C, a	f total A, and D to a income	Salary, and sp allowa	pecial	Pensi	on (F)	Profit	sharing	& bon	, ,	subsc: un employ	ares ribable ider ree stock ns (H)	through	obtained restricted award	B, C, I and	f total A, D, E, F, G to x income	Remuneration
Title	Name	Brogent	All companies in consolidated statements	Brogent	All companies in consolidated statements	Brogent	All companies in consolidated statements	0	Brogent	statements	All companies in	Brogent	All companies in consolidated statements	Brogent	All companies in consolidated statements	Brogent	All companies in consolidated statements	received from investees other than subsidiaries								
			150 lidated		1so lidated		150 lidated		150 lidated		1so lidated		ısolidated		1so lidated		Stock bonus		Stock bonus		1so lidated		nsolidated		1so lidated	
Chairman	Chung-Ming Huang	3,071	3,071	_	_	985	985	60	60	1.55	1.52	_		1	_	_	_	_	_	_	_	_	_	1.55	1.52	None.
Director	Chih-Hung Ouyang	_	1,312	_	_	985	985	60	60	0.39	0.87	3,071	3,071	_	_	_	_	_	_	_	_	_	_	1.55	2.00	None.
Director	Chin-Huo Huang	_	_	_	_	985	985	60	60	0.39	0.39	_	_	_	_	_	_	_	_	_	_	_	_	0.39	0.39	None.
Director	Chang chun Investment Co. Ltd. Representa- tive: Chih-Chuan Chen	_	_	_	_	985	985	54	54	0.39	0.38	_		_	_	_	_	_	_	_	_	_	_	0.39	0.38	None.
Director	Chun-Hao Cheng	_	_	_	_	985	985	60	60	0.39	0.39	_	_	_	_	_	_	_	_	_	_	_	_	0.39	0.39	None.
Independent Director	Chin-Wen Chuang	210	210	_	_	_	_	42	42	0.09	0.09	_	_	_	_	_	_	_	_	_	_	_	_	0.09	0.09	None.
Independent Director	Shun-Jen Cheng	340	340	_	_	_	_	48	48	0.15	0.14	_	_	_	_	_	_	_	_	_	_	_	_	0.15	0.14	None.

		Name of 1	Directors	
Range of Remuneration	Total of (A	A+B+C+D)	Total of (A+B+	-C+D+E+F+G)
Kange of Kemuneration	The company	Companies in the consolidated financial statements	The company	Companies in the consolidated financial statements
Under NT\$ 2,000,000	Chih-Hung Ouyang Chin-Huo Huang Changchun Investment Co. Ltd. Representative: Chih-Chuan Chen Chun-Hao Cheng Chin-Wen Chuang Shun-Jen Cheng	Chih-Hung Ouyang Chin-Huo Huang Changchun Investment Co. Ltd. Representative: Chih-Chuan Chen Chun-Hao Cheng Chin-Wen Chuang Shun-Jen Cheng	Chin-Huo Huang Changchun Investment Co. Ltd. Representative: Chih-Chuan Chen Chun-Hao Cheng Chin-Wen Chuang Shun-Jen Cheng	Chin-Huo Huang Changchun Investment Co. Ltd. Representative: Chih-Chuan Chen Chun-Hao Cheng Chin-Wen Chuang Shun-Jen Cheng
NT\$2,000,001 ~ NT\$5,000,000	Chung-Ming Huang	Chung-Ming Huang	Chung-Ming Huang	Chung-Ming Huang
NT\$5,000,001 ~ NT\$10,000,000			Chih-Hung Ouyang	Chih-Hung Ouyang
NT\$10,000,001 ~ NT\$15,000,000				
NT\$15,000,001 ~ NT\$30,000,000				
NT\$30,000,001~ NT\$50,000,000				
NT\$50,000,001 ~ NT\$100,000,000				
Over NT\$100,000,000	7	7	7	7
Total	/	/	/	/

<sup>\*</sup>The compensation content disclosed in this table differs from the income concept of the Income Act; therefore, this table serves to disclose information rather than for tax purposes.

# 2. Remunerations to Supervisors in the most recent year (2017) Unit: NT\$1,000

			Sı	ıpervisoı	r's Remuneratio	n		Ratio of	total A, B, and	Remuneration
Tid.	Nome	Remu	neration (A)	Profi	t sharing (B)	Busine	ss expense (C)	C to af	ter-tax income	received from
Title	Name	Brogent	All companies in consolidated statements	Brogent	All companies in consolidated statements	Brogent	All companies in consolidated statements	Brogent	All companies in consolidated	Investees other than subsidiaries
Supervisor	Yung-Liang Huang	_	_	985	985	60	60	0.39	0.39	None.
Supervisor	Yi-Hsiang Huang	210	210	1	_	24	24	0.09	0.09	None.
Supervisor	Ken-Huang Lin	210	210		_	30	30	0.09	0.09	None.

	Name o	of Supervisors
Range of Remuneration	Total	of (A+B+C)
	The company	Companies in the consolidated financial statements
	Chun-Hao Cheng	Chun-Hao Cheng
Under NT\$ 2,000,000	Yi-Hsiang Huang	Yi-Hsiang Huang
	Ken-Huang Lin	Ken-Huang Lin
NT\$2,000,001 ~ NT\$5,000,000		
NT\$5,000,001 ~ NT\$10,000,000		
NT\$10,000,001 ~ NT\$15,000,000		
NT\$15,000,001 ~ NT\$30,000,000		
NT\$30,000,001 ~ NT\$50,000,000		
NT\$50,000,001 ~ NT\$100,000,000		
Over NT\$100,000,000		
Total	3	3

<sup>\*</sup>The compensation content disclosed in this table differs from the income concept of the Income Act; therefore, this table serves to disclose information rather than for tax purposes.

#### 3. Remunerations to President, and Vice Presidents in the last year (2017)

Unit: NT\$1,000

		G 1	(4)	Pe	nsion	Bonus	and special	F	,		(B)		o of total A,	-	nares cribable		obtained rough	
		Sal	ary (A)		(B)	allo	wance (C)	Emp	oloyee	bonus	(D)	after-	tax income	under	employee	restric	cted stock	Remuneratio
													(%)	stock	options	a	ward	n received from
Title	Name	Brogent	All companies	Brogent		Brogent	All companies in consolidated	Bro	gent		npanies olidated ments		All companies in consolidated	Brogent	All companies in	Brogent	All companies in	Investees other than
			consolidated statements		consolidated statements		statements	Cash	Stock	Cash	Stock		statements		consolidated statements		consolidated statements	substatatics
President	Chih-Hung Ouyang	2,371	3,683	-	-	700	700	-	-	-	-	1.16	1.13	-	-	-	-	None.

	Name of	President
Range of Remuneration	The company	Companies in the consolidated financial statements
Under NT\$ 2,000,000	-	-
NT\$2,000,001 ~ NT\$5,000,000	Chih-Hung Ouyang	Chih-Hung Ouyang
NT\$5,000,001 ~ NT\$10,000,000		
NT\$10,000,001 ~ NT\$15,000,000		
NT\$15,000,001 ~ NT\$30,000,000		
NT\$30,000,001 ~ NT\$50,000,000		
NT\$50,000,001 ~ NT\$100,000,000		
Over NT\$100,000,000		
Total	1	1

<sup>\*</sup>The compensation content disclosed in this table differs from the income concept of the Income Act; therefore, this table serves to disclose information rather than for tax purposes.

#### 4. Manager name and distribution situation regarding employee bonus in the last year (2016):

	Title	Name	Stock bonus	Cash bonus	Total	Total amount as a percentage of earnings (%)
Managerial officer	Officer	Chih-Hung Ouyang Teng-Hung Lai Yi-Chung Huang Sui-Chuan Lin Hui-Ping Li	0	1,718	1,718	1.70
	Audit Office					

Note: As of the printing date of this Annual Report, the distribution list of employee profit sharing has not been fixed, and shall be proposed as stipulated according to the actual distribution of last year.

(4) Respectively compare and describe the analysis of remunerations to Directors, Supervisors, President and Vice Presidents as a percentage of earnings in the last two years and description of the policy, standards and packages of remunerations, procedure for making such decision and relation to business performance and future risks:

Unit: NT\$1,000

		2017	,	2016
Title	Brogent	All companies in consolidated statements	Brogent	All companies in consolidated statements
Director				
Supervisor	13,720	17,579	9,668	13,339
President				

Note: The Company did not set up a Vice President position.

The total amount as a percentage of earnings (losses) in 2017 and 2016 were respectively 6.48% and 12.57%. The Company determines the aforementioned personnel remunerations according to the Company's business performance, management performance, and standards in the market. The paid remuneration also conforms to the Company's salary-related management regulations and should be adequate for assuming responsibilities and risks.

#### 4. Implementation of corporate governance

#### (1)Operations of the Board of Directors

In 2017, a total of 9 (A) meetings of the Board of Directors were held in the most recent

year. The attendance was as follows:

year. The att	endance was as re	onows.			
Title	Name (Note 1)	Attendance in person (B)	By proxy	Attendance rate (%) [B/A] (Note 2)	Note
Chairman	Chung-Ming Huang	9	0	100.00	Reelected on 2017.05.31
Director	Chih-Hung Ouyang	9	0	100.00	Reelected on 2017.05.31
Director	Chin-Huo Huang	9	0	100.00	Reelected on 2017.05.31
Director	Changchun Investment Co. Ltd. Representative: Chih-Chuan Chen	9	0	100.00	Reelected on 2017.05.31
Director	Chun-Hao Cheng	9	0	100.00	Reelected on 2017.05.31
Independent Director	Yi-Hsiang Huang	4	0	100.00	Removed on 2017.05.31
Independent Director	Chin-Wen Chuang	5	0	100.00	Elected on 2017.05.31
Independent Director	Shun-Jen Cheng	7	0	77.78	Reelected on 2017.05.31

Other matters that require reporting:

<sup>1.</sup> Matters stipulated in Article 14-3 of the Securities and Exchange Act and resolutions adopted by the Board of Directors, to which an Independent Director has a dissenting or qualified opinion that is on record or stated in a written statement, shall describe the date of the board meeting, term of the board, agenda items, opinions of Independent Directors, and actions taken by the company in response to the opinion of the Independent Directors: None.

	Name	Attendance in		Attendance rate (%)	
Title	(Note 1)	person (B)	By proxy	[B/A]	Note
		person (B)		(Note 2)	

- Regarding Directors who recuse themselves from discussion or voting on an agenda item in
  which they have an interest, their names, agenda items, reason for recusal, and voting on an
  agenda item shall be stated: Please refer to the Opinions from all the directors in the record of
  Board of Directors' Meetings.
- 3. An evaluation of the goals set for strengthening the functions of the Board (e.g., setting up an auditing committee and enhancing information transparency) and implementation status during the current and immediately preceding fiscal years.
  - (1) The operation of the Board of the Company complies with laws and regulations, the Articles of Incorporation, and the Exercise of Powers of the resolutions in shareholders' meetings. All Directors adhere to the principle of good faith and duty of care in addition to possessing the expertise, skills, and literacy required for exercising their powers, in order to maximize benefits for all of their shareholders.
  - (2) To establish a favorable governing system for the Company's Board of Directors, a sound supervision function, and strengthened management mechanism, the Company formulated the Board of Director Meeting Agenda Regulations in accordance with Article 26-3 of the Securities and Exchange Act, including agenda items, execution of operations, matters that should be recorded in meeting minutes, announcements, and other matters that should be adhered to, and the aforementioned shall be handled in accordance with the formulated regulations.
  - (3) In addition to regularly conducting self-examination of the operation of the Board of Directors and reinforcing the functions of the Board, the Company requires its internal auditors to produce auditing reports that describe the Board operations in order to conform with government regulations.
  - (4) Establish a Remuneration Committee to assist the Board of Directors in executing its duties.
- Note 1: Directors and Supervisors who are also legal persons shall disclose the name of corporate shareholders and their representatives.

#### Note 2:

- (1) For Directors or Supervisors who resigned from their position prior to the end of the financial year, the date of their resignation shall be noted in the Note column. Their actual attendance rate (%) shall be calculated according to the frequency they attended meetings of the Board during their tenure and their attendance in person.
- (2) For changes to Directors or Supervisors before the end of the financial year, the new and old Directors or Supervisors shall be listed and Directors or Supervisors who are old or new and the date of their reelection and changes shall be noted in the Note column. Their actual attendance rate (%) shall be calculated according to the frequency they attended meetings of the Board during their tenure and their attendance in person.
- (2)State of operations of the audit committee or attendance of Supervisors in board meetings: The Company does not have an audit committee set up. Attendance of Supervisors in board meetings:

In 2016, a total of 8 (A) meetings of the Board of Directors were held in the most

recent year. The Supervisor attendance was as follows:

Title	Name	Attendance in person (B)	Attendance rate (%) (B/A) (Note)	Note
Supervisor	Chun-Nan Chen	4	100.00	Removed on 2017.05.31
Supervisor	Yung-Lian g Huang	9	100.00	Reelected on 2017.05.31
Supervisor	Yi-Hsiang Huang	5	100.00	Elected on 2017.05.31
Supervisor	Ken-Huan g Lin	5	100.00	Elected on 2017.05.31

- 1. Composition and responsibility of Supervisors:
  - (1) Communication between Supervisors and Company's employees and shareholders: Supervisors communicate with employees and shareholders through the company spokesperson. This communication channel has been effective in past years, thereby facilitating supervisory functions.
  - (2) Communication between Supervisors and the Company's internal Audit Manager and CPA (e.g., items, methods, and outcomes of communicating company financial status and business conditions): The Company invites its Supervisors to attend board meetings; therefore, the Company reports the financial statement and business conditions of the Company during the board meetings or designates the Audit Manager to report the evaluation results of internal audits. All Supervisors may express their opinions during the meetings. Moreover, the financial statements approved by the CPA are submitted to the Supervisors for approval. If Supervisors voice their opinion when reviewing the financial statements, such opinion shall be either first explained by the CPA or be communicated to the CPA.
- 2. If a Supervisor voices an opinion in the Board of Directors meeting, the date of the board meeting, term of the board, agenda items, resolutions adopted by the board, and actions taken by the company in response to the opinion of the Supervisor shall be described: None.

#### Note:

- \*For Independent Directors who resigned from their position prior to the end of the financial year, the date of their resignation shall be noted in the Note column. Their actual attendance rate (%) shall be calculated according to the frequency they attended meetings of the Board during their tenure and their attendance in person.
- \*For changes to Independent Directors before the end of the financial year, the new and old Independent Directors shall be listed and Independent Directors who are old or new and the date of their reelection and changes shall be noted in the Note column. Their actual attendance rate (%) shall be calculated according to the frequency they attended meetings of the audit committee during their tenure and their attendance in person.

# (3)Corporate governance implementation status and deviations from Corporate Governance Best-Practice Principles for TWSE/TPEx Listed Companies and reasons

Assessed areas			State of Operations (Note 1)	Deviations from Corporate
		No	Summary	Governance Best-Practice Principles for TWSE/TPEx Listed Companies and reasons
Does the company establish and disclose its corporate governance principles in accordance with the Corporate Governance Best-Practice Principles for TWSE/TPEx Listed Companies?	V		Handled in accordance with Corporate Governance Best-Practice Principles for TWSE/GTSM Listed Companies.	No deviation from Corporate Governance Best-Practice Principles for TWSE/GTSM Listed Companies.
<ol> <li>Shareholding structure &amp; shareholders' rights</li> <li>Does the company establish internal operating procedures for handling shareholder suggestions, questions, complaints or litigation and handled related matters accordingly?</li> <li>Does the company have a list of major shareholders that have actual control over the Company and a list of ultimate owners of those major shareholders?</li> <li>Does the company establish and implement risk management and firewall systems between the Company and its affiliates?</li> <li>Does the company establish internal rules against insiders trading with undisclosed information?</li> </ol>	V		<ol> <li>The Company has stock affairs specialists and a stock affairs proxy agency to assist with handling such affairs.</li> <li>Yes, according to the shareholders' registry provided by the stock affairs proxy agency, and we regularly report changes to the stock rights of our Directors, Supervisors, and managerial officers.</li> <li>The Companyhas set up internal rules in the Company's Internal Control System and Affiliated Corporations Management.</li> <li>The Company's operation is conducted according to the extent of internal control.</li> </ol>	No deviation from Corporate Governance Best-Practice Principles for TWSE/GTSM Listed Companies.
<ul><li>3. Composition and responsibilities of the Board of Directors</li><li>(1) Does the Board of Directors develop and implement a diversified policy for the</li></ul>	V		(1) The Company has set up 2 seats for Independent Directors.	No deviation from Corporate Governance Best-Practice Principles for TWSE/GTSM

Assessed areas			State of Operations (Note 1)	Deviations from Corporate
		No	Summary	Governance Best-Practice Principles for TWSE/TPEx Listed Companies and reasons
composition of its members?  (2) Does the company voluntarily establish other functional committees in addition to remuneration committee and audit committee?  (3) Does the company establish standards and method for evaluating the performance of the Board of Directors, and implemented it annually?  (4) Does the company regularly evaluate the independence of CPAs?			<ul> <li>(2) The Company has established a Remuneration Committee and proposed recommendations regarding the remunerations to its Directors, Supervisors, and managerial officers.</li> <li>(3) The Company currently has no method for evaluating the performance of the Board of Directors.</li> <li>(4) The Company regularly evaluates the independence of CPAs. The Company's CPAs are hired by the Board of Directors at least once per year, and they have no interest relationship with the Company and are strictly independent.</li> </ul>	Listed Companies.
4. Does the Company established a full- (or part-) time corporate governanceunit or personnel to be in charge of corporate governance affairs (includingbut not limited to furnish information required for business execution bydirectors, handle matters relating to board meetings and shareholders' meetings according to laws, handle corporate registration and amendmentregistration, produce (or record?) minutes of board meetings andshareholders meetings, etc.	V		We arrange specific officers in charge of corporate governance affairs	No deviation from Corporate Governance Best-Practice Principles for TWSE/GTSM Listed Companies.

			State of Operations (Note 1)	Deviations from Corporate
Assessed areas		es No Summary		Governance Best-Practice Principles for TWSE/TPEx Listed Companies and reasons
5. Does the company establish a communication channel and build a designated section on its website for stakeholders, and properly respond to corporate social responsibility issues of concern to the stakeholders?	V		The Company has a spokesperson and representative spokesperson who act as the communication channel for the Company.	No deviation from Corporate Governance Best-Practice Principles for TWSE/GTSM Listed Companies.
6. Does the company designate a professional shareholder service agency to deal with shareholder affairs?	V		The Company commissions the stock affairs agency department of Taishin International Bank to handle shareholder affairs.	
<ul> <li>7. Information disclosure</li> <li>(1) Does the company establish a corporate website to disclose information regarding the company's financial, business and corporate governance status?</li> <li>(2) Does the company have other information disclosure channels (e.g., maintaining an English-language website, appointing responsible people to handle information collection and disclosure, creating a spokesperson system, webcasting investor conference on the company website)?</li> </ul>	V		<ol> <li>Web address: www.brogent.com; the Company has designated personnel to collect and disclose Company information.</li> <li>Spokesperson: President Chih-Hung Ouyang; investors can also access the Company's information regarding the company's financial, business and corporate governance status from the Market Observation Post System.</li> </ol>	Governance Best-Practice Principles for TWSE/GTSM Listed Companies.
8. Is there any other important information to facilitate a better understanding of the company's corporate governance practices (including but not limited to employee rights, employee wellness, investor relations, supplier relations, rights of stakeholders, continuing education of Directors and Supervisors, the implementation of risk management policies	V		1 1 1	Governance Best-Practice Principles for TWSE/GTSM Listed Companies.

			State of Operations (Note 1)	Deviations from Corporate
Assessed areas		res No Summary		Governance Best-Practice Principles for TWSE/TPEx Listed Companies and reasons
and risk evaluation standards, the implementation of customer relations policies, and purchasing insurance for Directors and Supervisors)?			labor and health insurance and disburse pension reserve funds to them. The Company establishes appropriate channels for employees to file their complaint and values the importance of employee training.  (2) The Company's relationship with its investors: The Company holds shareholder meetings according to law every year and adequately gives its shareholders the chance to raise questions and make proposals. In addition, we also have set up spokespersons and representative spokesperson in accordance with law and designate them to handle matters between the Company and its investors. Moreover, the Company announces and reports any information that should be disclosed as required by the competent authorities. Thus, information that potentially influences investor decisions is provided in real-time.  (3) The Company maintains a smooth communication channel with its suppliers and stakeholders, including partner banks, other creditors, employees, and clients.  (4) Continuing education of Directors and Supervisors: The members of the Company's Board of Directors possess professional backgrounds and practical experience in business management; they occasionally attend relevant educational courses. The continuing education	

			State of Operations (Note 1)	Deviations from Corporate
Assessed areas		No	Summary	Governance Best-Practice Principles for TWSE/TPEx Listed Companies and reasons
			status of the Board of Directors in 2016 and 2017 to the print date of the Prospectuses are displayed in the following table.  (5) Implementation status of risk management policies and standard risk measures: The Company emphasizes the importance of risk management, complies with relevant laws and regulations in executing various policies, and establishes internal auditors who ensure that the execution of relevant policies conforms to regulations.  (6) Accountability insurance for Directors and Supervisors: The Company has purchased relevant accountability insurance for its Directors, Supervisors, and managerial officers.	

	The Continuing Ed	lucation Status of Directors and Su	upervisors in 2017 and 2018 to the date of this Annual Repor	t
Title	Name	Organizer	Course name	Hours
Chairman	Chung-Ming Huang	Taiwan Corporate Governance Association	Group Governance	3 hours
Chairman	Chung-Ming Huang	Taiwan Corporate Governance Association	Using Corporate Governance to Reinforce Corporate Operation	3 hours
Chairman	Chung-Ming Huang	Taiwan Corporate Governance Association	Corporate Governance Forum- Family Business Succession	3 hours
Director	Chih-Hung Ouyang	Taiwan Corporate Governance Association	Group Governance	3 hours
Director	Chih-Hung Ouyang	Taiwan Corporate Governance Association	Using Corporate Governance to Reinforce Corporate Operation	3 hours
Director	Chin-Huo Huang	Taiwan Corporate Governance Association	Group Governance	3 hours
Director	Chin-Huo Huang	Taiwan Corporate Governance Association	Using Corporate Governance to Reinforce Corporate Operation	3 hours
Director	Changchun Investment Co. Ltd. Representative: Chih-Chuang Chen	Accounting Research and Development Foundation	Regulation and Practical Application of Corporate Preventing Money Laundering and Combating the Financing of Terrorism	3 hours
Director	Changchun Investment Co. Ltd. Representative: Chih-Chuang Chen	Accounting Research and Development Foundation	Major Economy and Tax Policies under Trump Administration and the Accordance Strategy for Taiwanese Corporates	3 hours
Director	Changchun Investment Co. Ltd. Representative: Chih-Chuang Chen	Accounting Research and Development Foundation	Discussion on "Special Perfidious Crimes" in Economic Crimes and Related Leagal Resposibilities	3 hours
Director	Chun-Hao Cheng	Taiwan Corporate Governance Association	Group Governance	3 hours

Director	Chun-Hao Cheng	Taiwan Corporate Governance Association	Using Corporate Governance to Reinforce Corporate Operation	3 hours
Independent Director	Shun-Jen Cheng	Taiwan Corporate Governance Association	Group Governance	3 hours
Independent Director	Shun-Jen Cheng	Taiwan Corporate Governance Association	Using Corporate Governance to Reinforce Corporate Operation	3 hours
Independent Director (Note1)	Yi-Hsiang Huang	Taiwan Corporate Governance Association	Group Governance	3 hours
Independent Director (Note1)	Yi-Hsiang Huang	Taiwan Corporate Governance Association	Using Corporate Governance to Reinforce Corporate Operation	3 hours
Supervisor (Note 2)	Chun-Nan Chen	Taiwan Corporate Governance Association	Group Governance	3 hours
Supervisor (Note 2)	Chun-Nan Chen	Taiwan Corporate Governance Association	Using Corporate Governance to Reinforce Corporate Operation	3 hours
Supervisor	Yung-Liang Huang	Taiwan Corporate Governance Association	Group Governance	3 hours
Supervisor	Yung-Liang Huang	Taiwan Corporate Governance Association	Using Corporate Governance to Reinforce Corporate Operation	3 hours
Supervisor	Gen-Huang Lin	Taipei Exchange	Seminar on Insiders' Equity of Emerging and Over-the-Counter Stock Market Listed Companies	3 hours

Note 1: Independent Director, Yi-Hsiang Huang, was re-elected as supervisor on May 31, 2017.

Note 2: Supervisor, Chun-Nan Chen, resigned on May 31, 2017.

## (4) If the company has established a remuneration committee, it shall disclose the composition, duties, and operation of the committee

1. Members of the Compensation Committee

	Criteria	and me	Has at least 5 years of work experience and meets one of the following professional qualifications					depe (Not						
Position	Name	An instructor or higher position in the epartment of commerce, law, finance, accounting or other department related to the business needs of the	A judge, public prosecutor, attorney, accountant, or other professional or technical specialist related to the needs of the Company who has passed a national examination and received a certificate therefor	Have work experience in commerce, law, finance, or accounting or a profession		2	3	4	5	6	7	8	Number of other public companies in which the member also serves as a member of their compensatio n committee	Note (Note 2)
Independent Director	Ching-Wen Chuang	✓	-	✓	✓	<b>✓</b>	✓	✓	<b>✓</b>	<b>✓</b>	✓	<b>√</b>	-	
External committee member	Liang-Chien Li	<b>✓</b>	-	<b>✓</b>	<b>√</b>	<b>√</b>	<b>√</b>	<b>✓</b>	<b>~</b>	<b>√</b>	<b>√</b>	<b>√</b>	2	None.
External committee member	Rong-Da Liang	<b>✓</b>	-	<b>✓</b>	✓	✓	✓	<b>√</b>	✓	✓	<b>√</b>	✓	-	

Note 1: If the committee member meets any of the following criteria in the two years before being appointed or during the term of office, please check "\script" in the corresponding boxes.

- (1) Not an employee of the Company or any of its affiliates;
- (2) Not a Director or Supervisor of the Company or any of its affiliates; The same does not apply, however, in cases where the committee member is an Independent Director of the Company, its parent company, or any subsidiary in which the Company holds, directly or indirectly, more than 50 percent of the voting shares.
- (3) Not a natural-person shareholder whose shareholding, together with those of his/her spouse, minor children, and shares held under others' names, exceed 1% of the total number of outstanding shares of the Company, or ranks the person in the top ten shareholders of the Company.
- (4) Not a spouse, relative within second degree of kinship, or lineal relative within third degree of kinship of any of the persons in the preceding three paragraphs.
- (5) Not a Director, Supervisor or employee of an institutional shareholder that holds directly 5% or more of the total number of outstanding shares of the Company or ranks in the top five shareholders.
- (6) Not a Director, Supervisor, manager or shareholder holding 5% or more of the shares of a specified company or institution that has a financial or business relationship with the Company.
- (7) Not a professional or an owner, partner, Director, Supervisor, manager or a spouse of the above mentioned who provides commercial, legal, financial, accounting services or consultation to the Company or an affiliate of the Company.
- (8) Not having any of the situations set forth in Article 30 of the Company Act of the R.O.C.

Note 2: If the member is a Director, please describe whether it conforms to Article 6-5 of the Regulations Governing the Appointment and Exercise of Powers by the Remuneration Committee of a Company Whose Stock is Listed on the Stock Exchange or Traded Over the Counter.

#### 2. State of operations of the compensation committee

(A) The Compensation Committee comprises 3 members.

Current term of office: August 9, 2017–May 30, 2020; a total of 2 (A) meetings of the Compensation Committee were held in the most recent year. The members'

qualifications and attendance were as follows:

Title	Name	Attendance in person (B)	By proxy Frequency	Attendance rate (%) (B/A)	Note
Convenor- Independent Director, Brogent	Ching-Wen Chuang	2	0	100.00	-
Committee- member-External committee member	Liang-Chien Li	2	0	100.00	-
Committee member-External committee member	Rong-Da Liang	2	0	100.00	-

#### Other matters that require reporting:

- 1. If the Board of Directors did not adopt or revised the recommendations of the compensation committee, describe the date of the board meeting, term of the board, agenda item, resolutions adopted by the board, and actions taken by the company in response to the opinion of the compensation committee (if the remunerations approved by the Board of Directors are better than those recommended by the compensation committee, describe the difference and reasons): None.
- 2. If with respect to any resolution of the compensation committee, any member has a dissenting or qualified opinion that is on record or stated in a written statement, describe the date of committee meeting, term of the committee, agenda item, opinions of all members, and actions taken by the company in response to the opinion of members: None.

# (5) Implementation of corporate social responsibility (CSR)

			State of Operations (Note 1)	Departure from Corporate Social
Assessed areas	Yes	No	Summary (Note 2)	Responsibility Best Practice Principles for TWSE/GTSM listed companies and reasons
<ol> <li>Corporate governance implementation</li> <li>Does the company establish corporate social responsibility policy or system and examine its implementation results?</li> <li>Does the company provide educational training on corporate social responsibility on a regular basis?</li> <li>Does the company establish a dedicated or concurrent unit in charge of promoting CSR with senior management authorized by the board to take charge of proposing CSR policies and reporting to the board?</li> <li>Does the company establish a reasonable salary remuneration policy, and integrate the employee performance evaluation system with its CSR policy, and establish an effective reward and disciplinary system?</li> </ol>	V		<ol> <li>The Company has established Corporate Social Responsibility Best Practice Principles and examined its implementation effectiveness.</li> <li>The departments related to the social responsibility of the Company all handle relevant matters according to their duties.</li> <li>The Company has established the Ethical Code of Conducts for Directors, Supervisors, and Managerial Officers.</li> <li>The Company has established Work Rules Guideline for Salary Management and Guideline for Performance Management, which clearly specifies relevant effective rewarding and punishment systems.</li> </ol>	No deviation from Corporate Governance Best-Practice Principles for TWSE/GTSM Listed Companies.
<ol> <li>2. Fostering a sustainable environment</li> <li>(1) Does the company endeavor to improve the efficiency of resource utilization and use recycled materials which have a low impact on the environment?</li> <li>(2) Does the company establish a proper environmental management system based on the characteristics of the industry?</li> <li>(3) Does the company monitor the impact of climate change on business operations, conduct</li> </ol>	V		<ol> <li>The Company generally endeavor to increase the efficiency of resource utilization and use environmentally friendly materials as much as possible to reduce the impact on the environment.</li> <li>The Company has established relevant management regulations for the safety of working environment.</li> <li>The Company often holds internal promotional</li> </ol>	Governance Best-Practice Principles for TWSE/GTSM Listed Companies.

			State of Operations (Note 1)	Departure from Corporate Social
Assessed areas	Yes	No	Summary (Note 2)	Responsibility Best Practice Principles for TWSE/GTSM listed companies and reasons
greenhouse gas inventory and formulate strategies for energy conservation and carbon and greenhouse gas reduction?			activity, reminds employees to switch off lights when leaving a room and classify their trash, to facilitate reducing the environmental impact of the company's operation.	
<ol> <li>Upholding public interests</li> <li>Does the company formulate appropriate management policies and procedures according to relevant regulations and the International Bill of Human Rights?</li> <li>Has the company set up an employee hotline or grievance mechanism to handle complaints properly?</li> <li>Does the company provide a safe and healthy working environment and provide employees with regular safety and health training?</li> <li>Does the company set up a channel for communicating with employees on a regular basis, and reasonably inform employees of any significant changes in operations that may have an impact on them?</li> <li>Does the company set up effective career development and training programs for its employees?</li> <li>Does the company establish any consumer protection mechanisms and complaint procedures regarding R&amp;D, purchasing, production, operation</li> </ol>	V		(1) The Company adheres to the labor regulations in the Labor Standards Act to protect employees' legal rights. In addition, the Company disburses pension fund and labor welfare fund in accordance with law. Concurrently, the Company and its employees have also established employee welfare committee and hold employer—employee meetings to implement various welfare activities and coordinate employer—employee relationship, thereby promoting matters related to employer—employee cooperation.  (2) Yes, the Company has set up employee grievance mailbox and has designated personnel to handle relevant matters.  (3) The Company endeavors to provide a safe and healthy working environment and provide employees with regular safety and health training.  (4) The Company regularly convenes meetings to present and communicate the Company's business development direction and strategies to its employees.	Governance Best-Practice Principles for TWSE/GTSM Listed Companies.
<ul><li>and service?</li><li>(7) Does the company advertise and label its goods and services according to relevant regulations and international standards?</li></ul>			(5) The Company has two training programs, namely Supervisors/regular training and general employee/occasional training. The content of	

				State of Operations (Note 1)	Departure from Corporate Social
Assessed areas		Yes	No	Summary (Note 2)	Responsibility Best Practice Principles for TWSE/GTSM listed companies and reasons
supplie society (9) Do the major s which compared the corp	the company evaluate the records of rs' impact on the environment and before doing business with the supplier? contracts between the company and its suppliers include termination clauses come into force once the suppliers breach porate social responsibility policy and ignificant impact on the environment elety?			training depends on the job position of the employees.  (6) There are no relevant operations currently.  (7) Company products are designed and manufactured in accordance with standard regulations of various countries. These products have also been certified by the following:  China: GB-8408 Amusement Device Safety Code(Amusement device satety Cood)  Europe: EN-13814(Fairground and amusement park machinery and Structure-Safety)  USA and Canada: ASTM-F2291 (Standard Practice for Design of Amusement and Devices)  (8) No, a list of supplier evaluation standards was added.  (9) The Company upholds the principle of ethical corporate management and collectively cooperate with the suppliers in development projects to facilitate coexistence and collective prosperity.	
(1) Does the information response	nformation disclosure company disclose relevant and reliable ation regarding its corporate social sibility on its website and the Market ation Post System?	V		The Company discloses relevant information regarding its corporate social responsibility on its website, annual report, and the prospectuses.	

			State of Operations (Note 1)	Departure from Corporate Social
Assessed areas	3.7	N		Responsibility Best Practice
	Yes	No	Summary (Note 2)	Principles for TWSE/GTSM
		., .,		listed companies and reasons
5. If the Company has established the corporate social	-		• • • • • • • • • • • • • • • • • • • •	•
TWSE/TPEx Listed Companies", please describe any di	iscrepa	ancy b	etween the principles and their implementation: Not	applicable
6. Other important information to facilitate a better under	erstanc	ding of	f the company's corporate social responsibility practi	ices: None.
7. If the corporate social responsibility reports have rece	eived a	ıssurar	nce from external institutions, they should state so be	elow: Not applicable

Note 1: The operating condition shall be described in the Summary column regardless of whether "Yes" or "No" is selected. Note 2: For companies that have compiled CSR reports, the summary may specify the CSR reporting method and page numbers.

# (6) Implementation of ethical corporate management

			State of Operations (Note 1)	Departure from "Ethical
Assessed areas		No	Summary	Corporate Management Best Practice Principles for TWSE/GTSM Listed Companies" and reasons
<ol> <li>1. Establishment of ethical corporate management policy and approaches</li> <li>(1) Does the company declare its ethical corporate management policies and procedures in its rules and external documents, as well as the commitment of its board and management to implementing the management policies?</li> <li>(2) Does the company establish policies to prevent unethical conduct with relevant procedures, guidelines of conduct, punishment for violation, rules of appeal clearly stated in the policies, and implement the policies?</li> <li>(3) Does the company establish appropriate precautionary measures for operating activities with higher risk of unethical conducts provided in Paragraph 2, Article 7 of the Ethical Corporate Management Best-Practice Principles for TWSE/TPEx Listed Companies or within its scope of business?</li> </ol>	V		<ol> <li>The Company strictly adheres to the laws and regulations stipulated in the Company Act, Securities and Exchange Act, Business Entity Accounting Act, and other regulations for listed and OTC companies. The Company has formulated internal control systems according to regulations, established internal auditing office, and ensured the effective implementation of relevant operations, to realize the fundamental concepts of ethical corporate management.</li> <li>The Company has formulated Ethical Corporate Management Principle according to the Ethical Corporate Management Best Practice Principles for TWSE/GTSM Listed Companies and promoted the importance of ethical code of conduct, educating each employee on the company's core value and compliance systems. The Company regularly offers training programs.</li> <li>The Company requires its Directors, Supervisors, managerial officers, and employees to refrain from engaging in bribery or providing illegal political donations during a</li> </ol>	Corporate Governance Best-Practice Principles for TWSE/GTSM Listed Companies.

			State of Operations (Note 1)	Departure from "Ethical
Assessed areas	Yes	No	Summary	Corporate Management Best Practice Principles for TWSE/GTSM Listed Companies" and reasons
			business activity. The Company stipulates that they may not directly or indirectly provide or receive unreasonable gifts, treatments, or other improper benefits to prevent employees from pursuing personal interests at the expense of the company's rights and interests.	
<ol> <li>Implementation of ethical corporate management         <ul> <li>Does the company evaluate the ethical records of parties it does business with and stipulate ethical conduct clauses in business contracts?</li> </ul> </li> <li>Does the company establish a dedicated (concurrent) unit under the Board of Directors to promote ethical corporate management, and report the status of implementation to the board?</li> <li>Does the company establish policies to prevent conflicts of interest, provide appropriate channels for filing related complaints and implement the policies accordingly?</li> <li>Does the company have effective accounting system and internal control systems set up to facilitate ethical corporate management, and are those systems audited by either internal auditors or CPAs on a regular basis?</li> </ol>	V		<ol> <li>(1) The Company's clients and suppliers are mostly well-known companies whose ethical management information is easily accessible. When signing a business contract, the contract also incorporates regulations regarding ethical management.</li> <li>(2) The Company invites Supervisors to attend the meeting of the Board of Directors, thereby maximizing the supervisory functions of Supervisors.</li> <li>(3) The Company has an Internal Material Information Processing Operating Procedure, specifying that Directors, Supervisors, managerial offices, and employees may not leak internal material information to others, inquire the company's internal material information from others, or collate unpublished internal material information of companies that are irrelevant to their job duties. They are also prohibited from leaking the company's</li> </ol>	Best-Practice Principles for TWSE/GTSM Listed Companies.

			State of Operations (Note 1)	Departure from "Ethical
Assessed areas		No	Summary	Corporate Management Best Practice Principles for TWSE/GTSM Listed Companies" and reasons
(5) Does the company hold internal and external educational trainings on operational integrity regularly?			unpublished internal material information to others.  (4) To implement ethical management, the Company has established effective accounting system and internal control system, and has internal auditors regularly check the situation regarding compliance with the aforementioned systems. To implement ethical management, the Company has established effective accounting system and internal control system, and has internal auditors regularly check the situation regarding compliance with the aforementioned systems.  (5) The Company promotes the concepts of ethical management in Director and Supervisor training and managerial meetings.	1
<ul> <li>3. Operation of whistleblowing system</li> <li>(1) Does the company establish concrete whistleblowing and reward system and have a convenient reporting channel in place, and assign an appropriate person to communicate with the accused?</li> <li>(2) Does the company establish standard operating procedures for investigating reported cases and related confidentiality mechanism?</li> <li>(3) Does the company provide proper whistleblower protection?</li> </ul>	V		<ul><li>(1) The Company has established whistleblowing channels and developed relevant punishment systems and reporting mechanisms.</li><li>(2) Yes.</li><li>(3) The Company adopts an anonymous reporting policy.</li></ul>	Corporate Management Best Practice Principles for TWSE/GTSM Listed Companies."

			State of Operations (Note 1)	Departure from "Ethical	
Assessed areas		No	Summary	Corporate Management Best Practice Principles for	
				TWSE/GTSM Listed Companies" and reasons	
4. Enhancing information disclosure (1) Does the company disclose information regarding the company's ethical corporate management principles and implementation status on its website and the Market Observation Post System?	V				
5. If the company has established Ethical Corporate Management Principles in accordance with the "Ethical Corporate Management Best Practice Principles for TWSE/TPEx Listed Companies", describe any discrepancy between the principles and their implementation: None.					
6. Other important information to facilitate a better understrevise existing ethical management principles) None	anding	g of th	ne company's implementation of ethical corporate ma	unagement: (e.g., inspect and	

Note 1: The operating condition shall be described in the Summary column regardless of whether "Yes" or "No" is selected.

- (7) If the company has established corporate governance principles and related guidelines, disclose the means of accessing this information: The Company has not formulated corporate governance principles but has disclosed rules pertaining to corporate governance on the Market Observation Post System, such as: Ethical Corporate Management Principles and Remuneration Committee Organization Rules.
- (8) Other significant information which may improve the understanding of corporate governance and operation: None.
- (9) The following matters pertaining to the implementation status of internal control systems should be disclosed:
  - 1. Statement on Internal Control: (Please refer to Appendix 1).
  - 2. The Company engages an accountant to examine its internal control system, disclose the CPA examination report: None.
- (10) Penalty on the Company and its personnel or punishment imposed by the Company on personnel in violation of internal control system regulations, major deficiencies and improvement in the past year and up to the date of report: None.
- (11) Important resolutions adopted in shareholders meeting and Board of Directors' meeting in the past year and up to the date of report.

#### 1. Shareholder's Meeting

Date	Type of Meeting	Resolutions	Implementation Status
		A. Matters for Discussion	All items passed and
		(1): Amendment of clauses of the "Articles of	executed as scheduled.
		Incorporation."	
		(2): Amendment of clauses of the "Procedures	
		for the Acquisition or Disposal of Assets."	
		(3) Amendment of clauses of the "Guidelines	
	Shareholders'	for the Election of Directors and Supervisors."	
2017.05.31			
	meeting	B. Reporting Items	All items passed and
		(1) 2016 Business Report	executed as scheduled.
		(2) 2016 Supervisor's Audit Report	
		(3) 2016 Report on Remuneration Distribution	
		of Employees, Directors, and Supervisors.	
		(4) Report on Private Placement Status	
		-	

Date	Type of Meeting	Resolutions	Implementation Status
		C. Passed Items	All items passed and
		(1) 2016 Business Report and Financial Report	executed as scheduled.
		(2) 2016 Earnings Distribution Proposal.	The distributable profits
			available as of the end of
			2016 amounted to
			NT\$110,609,943. According
			to Article 22 of the
			Company's Articles of
			Incorporation, a cash
			dividend of NT\$2.5 per
			share is proposed for the
			current year.
		D Voto Itams	All items passed and
		D. Vote Items	executed as scheduled.
		Comprehensive Re-election of Directors and Supervisors.	The list of elected Directs:
		Supervisors.	Chih-Hung Ouyang \
			Chih-Chuan Chen(The
			Representative of Chang
			chun Investment Co. Ltd.)
			Chung-Ming Huang
			· Chin-Huo Huang ·
			Chun-Hao Cheng.
			The list of elected
			Independent Directs:
			Chin-Wen Chuang \
			Shun-Jen Cheng
			The list of elected
			Supervisors:
			Yung-Liang Huang \
			Yi-Hsiang Huang \
			Ken-Huang Lin
			411.
		E. <u>Discussion Items</u>	All items passed and
		Proposal for lifting the ban on competition	executed as scheduled.
		between newly elected Directors and their	
		representatives.	

# 2. Board of Directors' Meeting

Date	Proposal
	Approved the Year-End Bonus Disbursement Principle and Manager Year-End Bonus.
	Approved the Amended Plan of the Manager Remuneration.
	Approved the Evaluation plan of the independence of CPAs.
2017.01.18	Approved the Authorization of Grant Thorton as 2017 Auditor for the Company's financial report.
2017.01.16	Approved the Plan of establishing the exhibition center.
	Approved the Leasing plan of the operation equipment.
	Approved the Endorsement and Guarantee Plan for Subsidiaries- Brogent Rides (Shanghai) Limited
	Approved the Endorsement and Guarantee Plan for Subsidiaries-Brogent Creative (Shanghai) Limited.

Opinions from all the midependent directors and the ecompany's response to such opinions. Some Resolution: Unanimous consent from all the directors present  Approved the 2016 Director and Employee Bonus Plan Approved the 2016 Business report and financial statements. Approved the 2016 Business report and financial statements. Approved the 2016 Employee Bonus Plan Approved the 2016 Employee Bonus Plan Approved the 2016 Employee Bonus Plan Approved the Amendment of the Criteria for Handling Acquisition and Disposal of Assets. Approved the Amendment of the Criteria for Handling Acquisition and Disposal of Assets. Approved the Amendment of the Roard of Directors and Supervisors. Approved the Proposed calling of 2017 General Shareholders' Meetings.  Opinions from all the midependent directors on the Company's response to such opinions some from all the midependent directors and the company's response to such opinions. Approved the Examination of the Nominees' Qualification of Independent Directors. Approved the Approved the Approved the Membrane and the company's response to such opinions from all the midependent directors and the company's response to such opinions from all the midependent directors and the company's response to such opinions and the company's response to such opin	Date	Proposal
The company's response to such opinions none south opinions and the company's response to such opinions from all the independent directors and the company's response to such opinions from all the independent directors and the company's response to such opinions from all the independent directors and the company's response to such opinions from all the independent directors and the company's response to such opinions from all the independent directors and the company's response to such opinions from all the independent directors and the company's response to such opinions from all the independent directors and the company's response to such opinions from all the independent directors and the company's response to such opinions from all the independent directors and the company's response to such opinions from all the independent directors and the company's response to such opinions from all the independent directors and the company's response to such opinions from all the independent directors and the company's response to such opinions from all the independent directors and the company's response to such opinions from all the independent directors and the company's response to such opinions from all the independent directors and the company's response to such opinions from all the independent directors and the company's response to such opinions from all the independent directors and the company's response to such opinions from all the independent directors and the company's response to such opinions from all the independent directors and the company's response to such opinions from all the independent directors and the company's response to such opinions from all the independent directors and the company's response to such opinions from all the independent directors and the company's response to such opinions from all the independent directors and the company's response to such op	Opinions from all the	
usuch opinions Approved the 2016 Statement on Internal Control. Approved the 2016 Extraings distribution plan. Approved the Amendment of the Criteria for Handling Acquisition and Disposal of Assets. Approved the Amendment of the Criteria for Handling Acquisition and Disposal of Assets. Approved the Amendment of the Criteria for Handling Acquisition and Disposal of Assets. Approved the Dissolution of Business Staffe Limitation Clause of New Director and Its Representative. Approved the Dissolution of Business Staffe Limitation Clause of New Director and Its Representative. Approved the Dissolution of Business Staffe Limitation Clause of New Director and Its Representative. Approved the Dissolution of Business Staffe Limitation Clause of New Director and Its Representative. Approved the Dissolution of Business Staffe Limitation Clause of New Director and Its Representative. Approved the Dissolution of Business Staffe Limitation Clause of New Director and Its Representative. Approved the Possibility of Proposed calling of 2017 General Shareholders' Meeting. Approved the Company's response to such opinions: none Resolution: unanimous consent from all the directors on the company's response to such opinions none Resolution: unanimous consent from all the directors present  2017.06.23  Approved the Election of Claimman.  Opinion from all the independent directors and the company's response to such opinions none Resolution: unanimous consent from all the directors present  2017.08.09  Approved the Resolution on determining the 2017 Resolution date and payable date. Approved the Resolution on determining the 2017 Resolution date and payable date. Approved to change Chartered Public Accountant due to the inte		
Approved the 2016 Director and Employee Bonus Plan Approved the 2016 Business report and financial statements. Approved the Amendment of the Article of Incorporation. Approved the Amendment of the Article of Incorporation. Approved the Amendment of the Board of Directors and Disposal of Assets. Approved the Amendment of the Board of Directors and Supervisors. Approved the Proposal calling of 2017 General Shareholders' Meetings. Approved the Proposal calling of 2017 General Shareholders' Meeting. Opinions from all the independent directors and the company's response to such opinions.  Approved the Examination of the Nominees' Qualification of Independent Directors. Approved the Examination of the Nominees' Qualification of Independent Directors. Approved the Examination of the Nominees' Qualification of Independent Directors. Approved the Examination of the Nominees' Qualification of Independent Directors. Approved the Examination of the Nominees' Qualification of Independent Directors. Approved the Examination of the Nominees' Qualification of Independent Directors. Approved the Examination of the Nominees' Qualification of Independent Directors. Approved the Examination of the Nominees' Qualification of Independent Directors and Independent directors and the company's response to such opinions. Approved the Adjustment of the Manager Remuneration. Approved the Adjustment of the Manager Remuneration and Independent directors and the company's response to such opinions. But the Adjustment of the Manager Remuneration and the directors and the company's response to such opinions and the contract of the Adjustment of the Manager Remuneration and the co	such opinions	Resolution: unanimous consent from all the directors present
Approved the 2016 Business report and financial statements. Approved the 2016 Earnings distribution plan. Approved the Amendment of the Article of Incorporation. Approved the Amendment of the Article of Incorporation. Approved the Amendment of the Rules and Procedures of Board of Directors Meetings. Approved the Dissolution of Business Strile Limitation Clause of New Director and Its Representative. Approved the Proposed calling of 2017 General Shareholders' Meeting. Opinions from all the independent directors and he company's response to such opinions from all the independent directors and the company's response to such opinions.  Opinion from all the independent directors and the company's response to such opinions.  2017.05.19 Opinion from all the independent directors and the company's response to such opinions.  2017.05.20 Opinion from all the independent directors and the company's response to such opinions.  2017.05.21 Approved the State of State opinions.  2017.05.21 Approved the State of		Approved the 2016 Statement on Internal Control.
Approved the 2016 Earnings distribution plan. Approved the Amendment of the Article of Incorporation. Approved the Amendment of the Article of Incorporation. Approved the Amendment of the Criteria for Handling Acquisition and Disposal of Assets. Approved the Amendment of the Board of Directors and Supervisors. Approved the Dissolution of Business Strife Limitation Clause of New Director and Its Representative. Approved the Dissolution of Business Strife Limitation Clause of New Director and Its Representative. Approved the Proposed calling of 2017 General Shareholders' Meeting. Opinions from all the independent directors and the company's response to such opinions: none Such opinions from all the independent of the Company of Stripped Proposal for Approved the Agriculture of the Manager Remuneration. Approved the 2017 First Quarter Financial Report. Opinions from all the independent directors and the company's response to such opinions: none Resolution: unanimous consent from all the directors present Approved the Agriculture of Agriculture of the Agriculture of the Agriculture of the Agricult		
Approved the Amendment of the Article of Incorporation. Approved the Amendment of the Criteria for Handling Acquisition and Disposal of Assets. Approved the Amendment of the Rules and Procedures of Board of Directors Meetings. Approved the Re-election of the Board of Directors and Supervisors. Approved the Possolution of Business Strife Limitation Clause of New Director and Its Representative. Approved the Proposed calling of 2017 General Shareholders' Meeting. Opinions from all the independent directors and the company's response to such opinions: none Resolution: unaninous consent from all the directors present Approved the Examination of the Nominates' Qualification of Independent Directors. Approved the 2016 Director and Employee Renumeration Plan. Approved the Examination of the Nominates' Qualification of Independent Directors. Approved the Standard of Plan for Independent directors, Directors and Supervisors without shareholdings. Opinions from all the independent directors and the company's response to such opinions: none Resolution: unanimous consent from all the directors present Such opinions  2017.05.31 Opinions from all the independent directors and the company's response to such opinions: none Resolution: unanimous consent from all the directors present Such opinions  2017.06.23 Approved the Resolution on determing the 2017ex-dividend date and payable date. Approved the Resolution on determing the 2017ex-dividend date and payable date. Approved the Proposal for Appointment of Renumeration Committee. Opinions from all the independent directors and the company's response to such opinions: none Resolution: unanimous consent from all the directors present  Approved the Resolution on determing the 2017ex-dividend date and payable date. Approved the Proposal for Appointment of Renumeration Committee.  Opinions from all the independent directors and the company's response to such opinions: none Resolution: unanimous consent from all the directors present  Approved the Proposal for Appointment of Renumera		Approved the 2016 Business report and financial statements.
Approved the Amendment of the Criteria for Handling Acquisition and Disposal of Assets. Approved the Amendment of the Rules and Procedures of Board of Directors Meetings. Approved the Dissolution of Business Strife Limitation Clause of New Director and Its Representative. Approved the Proposed calling of 2017 General Shareholders' Meeting. Opinions from all the midependent directors and the company's response to such opinions from all the motependent directors and the company's response to such opinions from all the motependent directors and the company's response to such opinions from all the motependent directors and the company's response to such opinions from all the motependent directors and the company's response to such opinions from all the motependent directors and the company's response to such opinions from all the motependent directors and the company's response to such opinions from all the motependent directors and the company's response to such opinions from all the motependent directors and the company's response to such opinions from all the motependent directors and the company's response to such opinions from all the motependent directors and the company's response to such opinions from all the motependent directors and the company's response to such opinions from all the motependent directors and the company's response to such opinions from all the motependent directors and the company's response to such opinions from all the motependent directors and the company's response to such opinions from all the motependent directors and the company's response to such opinions from all the motependent directors and the company's response to such opinions from all the motependent directors and the company's response to such opinions from all the motependent directors and the company's response to such opinions from all the directors and the company's response to such opinions from all the motependent directors and the company's response to such opinions from all the motependent directors and the compa		Approved the 2016 Earnings distribution plan.
Approved the Amendment of the Criteria for Handling Acquisition and Disposal of Assets.  Approved the Amendment of the Rules and Procedures of Board of Directors Meetings.  Approved the Dissolution of Business Strife Limitation Clause of New Director and Its Representative.  Approved the Proposed calling of 2017 General Shareholders' Meeting.  Opinions from all the independent directors: none The company's response to such opinions: none Resolution: unantimous consent from all the directors present  Approved the Adjustment of the Manager Remuneration Plan.  Approved the Adjustment of the Manager Remuneration.  Approved the Company's response to such opinions: none  Resolution: unantimous consent from all the directors present  Approved the 2017 First Quarter Financial Report.  Opinions from all the company's response to such opinions: none Resolution: unantimous consent from all the directors present  Approved the 2017 First Quarter Financial Report.  Opinions from all the company's response to such opinions: none Resolution: unantimous consent from all the directors present  Approved the Devoted the Delction of Chairman.  Opinions from all the independent directors and the company's response to such opinions: none The company's response to such opinions: none Resolution: unantimous consent from all the directors present  Approved the Approved the Resolution on determing the 2017ex-dividend date and payable date.  Approved the Proposal for Appointment of Remuneration Committee.  Opinion from all the independent directors and the company's response to such opinions: none Resolution: unant	2017 03 14	Approved the Amendment of the Article of Incorporation.
Approved the Re-election of the Board of Directors and Supervisors. Approved the Dissolution of Business Strife Limitation Clause of New Director and Its Representative. Approved the Proposed calling of 2017 General Shareholders' Meeting. Opinions from all the independent directors and the company's response to such opinions.  Approved the Esamination of the Nominees' Qualification of Independent Directors. Approved the Esamination of the Nominees' Qualification of Independent Directors. Approved the Adjustment of the Manager Remuneration. Approved the 2017 Director and Employee Remuneration. Approved the 2017 Director and Employee Remuneration. Approved the Adjustment of the Manager Remuneration. Approved the Adjustment of the Manager Remuneration. Approved the Adjustment of the Manager Remuneration. Approved the Company's response to such opinions: none Resolution: unanimous consent from all the directors present  Approved the 2017 First Quarter Financial Report. Opinions from all the independent directors and the company's response to such opinions: none Resolution: unanimous consent from all the directors present  Approved the Resolution on determing the 2017ex-dividend date and payable date. Approved the Resolution on determing the 2017ex-dividend date and payable date. Approved the Proposal for Appointment of Remuneration Committee. Opinion from independent directors: none The company's response to such opinions: none Resolution: unanimous consent from all the directors present  Approved the Proposal of Appointment of Remuneration Committee. Opinion from independent directors: none The company's response to such opinions: none Resolution: un	2017.03.14	Approved the Amendment of the Criteria for Handling Acquisition and Disposal of Assets.
Approved the Dissolution of Business Strife Limitation Clause of New Director and Its Representative. Approved the Proposed calling of 2017 General Shareholders' Meeting.  Opinions from all the independent directors so such opinions: none Resolution: unanimous consent from all the directors present  Approved the Examination of the Nominees' Qualification of Independent Directors.  Approved the Examination of the Nominees' Qualification of Independent Directors.  Approved the Adjustment of the Manager Remuneration. Approved the Adjustment of the Manager Remuneration. Approved the Adjustment of the Manager Remuneration. Approved the Remuneration Plan for Independent directors and Supervisors without shareholdings.  Opinions from all the independent directors and the company's response to such opinions: none Resolution: unanimous consent from all the directors present  Approved the Election of Chairman.  Opinion from all the independent directors and the company's response to such opinions: none Resolution: unanimous consent from all the directors present  Approved the Resolution on determing the 2017ex-dividend date and payable date. Approved to change Chartered Public Accountant due to the internal reorganization of the CPA firm. Opinions from all the independent directors and the company's response to such opinions: none Resolution: unanimous consent from all the directors present  Approved the Proposal for Appointment of Remuneration Committee.  Opinion from independent directors: none The company's response to such opinions: none Resolution: unanimous consent from all the directors present  Approved the Proposal for Appointment of Remuneration Committee.  Opinion from independent directors: none The company's response to such opinions: none Resolution: unanimous consent from all the		Approved the Amendment of the Rules and Procedures of Board of Directors Meetings.
Approved the Proposed calling of 2017 General Shareholders' Meeting.  Opinions from all the independent directors and the company's response to such opinions such opinions  2017.04.19  2017.04.19  Approved the Examination of the Nominees' Qualification of Independent Directors.  Approved the Adjustment of the Manager Remuneration Plan.  Approved the Adjustment of the Manager Remuneration.  Approved the Adjustment of the Manager Remuneration.  Approved the Adjustment of the Manager Remuneration.  Approved the Remuneration Plan for Independent directors, Directors and Supervisors without shareholdings.  Opinions from all the independent directors and the company's response to such opinions: none Resolution: unanimous consent from all the directors and the company's response to such opinions: none Resolution: unanimous consent from all the directors and the company's response to such opinions from all the independent directors and the company's response to such opinions: none Resolution: unanimous consent from all the directors; none independent directors and point from independent directors; none independent directors and point from independent directors; none independent directors and the company's response to such opinions: none Resolution: unanimous consent from all the directors present  2017.06.23  Approved the Election of Chairman.  Opinions from all the independent directors and the company's response to such opinions: none Resolution: unanimous consent from all the directors present  Approved the Resolution on determing the 2017es-dividend date and payable date.  Approved the Approved the Change Chartered Public Accountant due to the internal reorganization of the CPA firm.  Opinions from all the independent directors and the company's response to such opinions: none  Resolution: unanimous consent from all the directors present  Approved the Proposal for Appointment of Remuneration Committee.  Opinion from independent directors: none  The company's response to such opinions: none  Resolution: unanimous co		Approved the Re-election of the Board of Directors and Supervisors.
Opinions from all the independent directors and the company's response to such opinions.  Opinions from all the independent directors and the company's response to such opinions.  Opinions from all the independent directors and the company's response to such opinions.  Opinions from all the independent directors and the opinions from all the independent directors and the company's response to such opinions.  Opinions from all the independent directors and the company's response to such opinions.  Opinions from all the independent directors and the company's response to such opinions.  Opinions from all the independent directors and the company's response to such opinions.  Opinions from all the independent directors and the company's response to such opinions.  Opinions from all the independent directors and the company's response to such opinions.  Opinions from all the independent directors and the company's response to such opinions.  Opinions from all the independent directors and the company's response to such opinions.  Opinions from all the independent directors and the company's response to such opinions.  Opinions from all the independent directors and the company's response to such opinions.  Opinions from all the independent directors and the company's response to such opinions.  Opinions from all the independent directors and the company's response to such opinions.  Opinions from all the independent directors and the company's response to such opinions.  Opinions from all the independent directors and the company's response to such opinions.  Opinions from all the independent directors and the company's response to such opinions.  Opinions from all the independent directors and the company's response to such opinions.  Opinions from all the independent directors and the company's response to such opinions.  Opinions from independent directors in one Resolution: unanimous consent from all the directors present.  Approved the Alpassance and provide the Amendment of the Remuneration Committee.  Opinio		Approved the Dissolution of Business Strife Limitation Clause of New Director and Its Representative.
principle medical directors and the company's response to such opinions from all the independent directors and the company's response to such opinions from all the independent directors and the company's response to such opinions from all the independent directors and the company's response to such opinions from all the independent directors and the company's response to such opinions from all the independent directors and the company's response to such opinions.  2017.05.09 Opinions from all the independent directors and the company's response to such opinions.  2017.05.31 Opinions from all the independent directors and the company's response to such opinions.  2017.06.23 Opinions from all the independent directors and the company's response to such opinions.  2017.08.09 Opinions from all the independent directors and the company's response to such opinions.  2017.08.09 Opinions from all the independent directors and the company's response to such opinions.  2017.08.09 Opinions from all the independent directors and the company's response to such opinions.  2017.08.09 Opinions from all the independent directors and the company's response to such opinions.  2017.08.09 Opinions from all the independent directors and the company's response to such opinions.  2017.08.09 Opinions from all the independent directors and the company's response to such opinions.  2017.08.09 Opinions from all the independent directors and the company's response to such opinions: none Resolution: unanimous consent from all the directors present.  Approved the Proposal for Appointment of Remuneration Committee.  Opinion from independent directors: none from independent directors in and the company's response to such opinions: none Resolution: unanimous consent from all the directors present.  Approved the Honorarium for the member attends the Meeting of Remuneration Committee.  Opinion from independent directors in and the company's response to such opinions: none Resolution: unanimous consent from all the directors present.  Approved the		Approved the Proposed calling of 2017 General Shareholders' Meeting.
The company's response to such opinions: none Resolution: unanimous consent from all the directors present such opinions and the company's response to such opinions.  2017.04.19  Approved the Examination of the Nominees' Qualification of Independent Directors.  Approved the Adjustment of the Manager Remuneration Plan.  Approved the Remuneration Plan for Independent directors, Directors and Supervisors without shareholdings.  Opinions from all the independent directors and the company's response to such opinions: none Resolution: unanimous consent from all the independent directors and the company's response to such opinions from all the independent directors and the company's response to such opinions from all the independent directors and the company's response to such opinions from all the independent directors and the company's response to such opinions from all the independent directors and the company's response to such opinions from all the independent directors and the company's response to such opinions.  2017.06.23  Opinions from all the independent directors and the company's response to such opinions from all the independent directors and the company's response to such opinions.  2017.08.09  Opinions from all the independent directors and the company's response to such opinions.  2017.08.09  Opinions from all the independent directors and the company's response to such opinions.  2017.08.09  Opinions from all the independent directors in one Resolution: unanimous consent from all the directors present.  Approved the Proposal for Appointment of Remuneration Committee.  Opinion from independent directors: none The company's response to such opinions: none Resolution: unanimous consent from all the directors present.  Approved the Adjustment of the Manager Remuneration Committee.  Opinion from all the independent directors: none The company's response to such opinions: none Resolution: unanimous consent from all the directors present.  Approved the Adjustment of the Rules and Procedures of Board of Dire	Opinions from all the	Opinion from independent directors: none
Approved the Examination of the Nominees' Qualification of Independent Directors.  Approved the Examination of the Manager Remuneration Plan.  Approved the Adjustment of the Manager Remuneration.  Approved the Adjustment of the Manager Remuneration.  Approved the Manager Remuneration.  Approved the Adjustment of the Manager Remuneration.  Approved the Elections of Chairman.  Approved the Resolution on altertors: none  The company's response to such opinions: none  Resolution: unanimous consent from all the directors present  Approved the Approved the Proposal for Appointment of Remuneration Committee.  Opinion from independent directors: none  The company's response to such opinions: none  Resolution: unanimous consent from all the directors present  Approved the Manager Proposal for Appointment of Remuneration Committee.  Approved the Manager Pr		The company's response to such opinions: none
Approved the 2016 Director and Employee Remuneration Plan.  Approved the 2016 Director and Employee Remuneration Plan.  Approved the Adjustment of the Manager Remuneration.  Approved the Company's response to such opinions: none  Resolution: unanimous consent from all the directors present  Approved the 2017 First Quarter Financial Report.  Opinions from all the independent directors and the company's response to such opinions: none  Resolution: unanimous consent from all the directors present  Approved the Resolution on determing the 2017ex-dividend date and payable date.  Approved the Resolution on determing the 2017ex-dividend date and payable date.  Approved to change Chartered Public Accountant due to the internal reorganization of the CPA firm.  Opinions from all the independent directors and the company's response to such opinions: none  Resolution: unanimous consent from all the directors present  Approved the 2017 Second Quarter Financial Report.  Approved the 2017 Second Quarter Financial Report.  Approved the Proposal for Appointment of Remuneration Committee.  Opinion from independent directors: none  The company's response to such opinions: none  Resolution: unanimous consent from all the directors present  Approved the Honorarium for the member attends the Meeting of Remuneration of the CPA firm.  Approved the Honorarium for the member attends the Meeting of Remuneration Committee.  Approved the Honorarium for the member attends the Meeting of Remuneration Committee.	such opinions	Resolution: unanimous consent from all the directors present
Approved the Adjustment of the Manager Remuneration. Approved the Remuneration Plan for Independent directors, Directors and Supervisors without shareholdings.  Opinions from all the independent directors and the company's response to such opinions consent from all the directors and the company's response to such opinions consent from all the directors and the company's response to such opinions consent from all the directors and the company's response to such opinions consent from all the directors and the company's response to such opinions consent from all the directors and the company's response to such opinions consent from all the directors and the company's response to such opinions consent from all the directors and the company's response to such opinions from all the independent directors and the company's response to such opinions  2017.06.23  Approved the Resolution on determing the 2017ex-dividend date and payable date.  Approved the Resolution on determing the 2017ex-dividend date and payable date.  Approved the Capacitation of the CPA firm.  Opinion from independent directors: none The company's response to such opinions: none Resolution: unanimous consent from all the directors present  Approved the Proposal for Appointment of Remuneration Committee.  Opinion from independent directors: none The company's response to such opinions: none Resolution: unanimous consent from all the directors present  Approved the Proposal for Appointment of Remuneration Committee.  Opinion from independent directors: none The company's response to such opinions: none Resolution: unanimous consent from all the directors present  Approved the Henorarium for the member attends the Meeting of Remuneration Committee.  Approved the Henorarium for the member attends the Meeting of Remuneration Committee.  Approved the Amendment of the Rules and Procedures of Board of Directors Meetings.  Approved the Erinancial Implications: none The company's response to such opinions: none The company's response to such opinions: none Th		Approved the Examination of the Nominees' Qualification of Independent Directors.
Approved the Raylisminent of the Malinger Reliminetation.  Approved the Remuneration Plan for Independent directors, Directors and Supervisors without shareholdings.  Opinions from all the independent directors and the company's response to such opinions in the company's response to such opinions from all the independent directors and the company's response to such opinions from all the independent directors and the company's response to such opinions from all the independent directors and the company's response to such opinions.  2017.05.31  Opinion from independent directors: none The company's response to such opinions: none Resolution: unanimous consent from all the directors present  Approved the Election of Chairman.  Opinion from independent directors: none The company's response to such opinions: none Resolution: unanimous consent from all the directors present  Approved the Resolution on determing the 2017es-dividend date and payable date.  Approved the Resolution on determing the 2017es-dividend date and payable date.  Approved the Poposal for Appointment of Remuneration Committee.  Opinion from all the independent directors and the company's response to such opinions: none Resolution: unanimous consent from all the directors present  Approved the 2017 Second Quarter Financial Report.  Approved the Poposal for Appointment of Remuneration Committee.  Opinion from independent directors: none The company's response to such opinions: none Resolution: unanimous consent from all the directors present  Approved the Honorarium for the member attends the Meeting of Remuneration Committee.  Approved the Honorarium for the member attends the Meeting of Remuneration Committee.  Opinion from independent directors: none The company's response to such opinions: none Resolution: unanimous consent from all the directors present  Approved the Honorarium for the member attends the Meeting of Remuneration Committee.  Opinion from independent directors: none The company's response to such opinions: none The company's resp	2017.04.10	Approved the 2016 Director and Employee Remuneration Plan.
shareholdings.  Opinions from all the independent directors and the company's response to such opinions from all the independent directors and the company's response to such opinions from all the independent directors and the company's response to such opinions from all the independent directors and the company's response to such opinions from all the independent directors and the company's response to such opinions from all the independent directors and the company's response to such opinions from all the independent directors and the company's response to such opinions from all the independent directors and the company's response to such opinions from all the independent directors and the company's response to such opinions from all the independent directors and the company's response to such opinions from all the independent directors and the company's response to such opinions from all the independent directors and the company's response to such opinions from all the independent directors and the company's response to such opinions from all the independent directors and the company's response to such opinions from all the independent directors and the company's response to such opinions from all the independent directors and the company's response to such opinions from all the independent directors and the company's response to such opinions from all the independent directors and the company's response to such opinions from all the independent directors and the company's response to such opinions from all the independent directors and the company's response to such opinions from all the independent directors and the company's response to such opinions from all the independent directors and the company's response to such opinions from all the independent directors and the company's response to such opinions from all	2017.04.19	
independent directors and the company's response to such opinions: none Resolution: unanimous consent from all the directors and the company's response to such opinions from all the independent directors and the company's response to such opinions from all the independent directors and the company's response to such opinions from all the independent directors and the company's response to such opinions.  2017.05.31  Opinions from all the independent directors and the company's response to such opinions: none Resolution: unanimous consent from all the directors present.  2017.06.23  Approved the Election of Chairman.  Opinion from independent directors: none The company's response to such opinions: none Resolution: unanimous consent from all the directors present.  Approved the Resolution on determing the 2017ex-dividend date and payable date.  Approved to change Chartered Public Accountant due to the internal reorganization of the CPA firm.  Opinions from all the independent directors and the company's response to such opinions: none Resolution: unanimous consent from all the directors present.  Approved the Proposal for Appointment of Remuneration Committee.  Opinion from independent directors: none The company's response to such opinions: none Resolution: unanimous consent from all the directors present.  Approved the Proposal for Appointment of Remuneration Committee.  Opinion from independent directors: none Resolution: unanimous consent from all the directors present.  Approved the Honorarium for the member attends the Meeting of Remuneration Committee.  Approved the Honorarium for the member attends the Meeting of Remuneration Committee.  Approved the Amendment of the Rules and Procedures of Board of Directors Meetings.  Approved the 2017 Third Quarter Financial Report.  Opinions from all the independent directors: none The company's response to such opinions: none Resolution: unanimous consent from none the company's response to such opinions: none Resolution: unanimous consent from none the company's re		
the company's response to such opinions  2017.05.09  Approved the 2017 First Quarter Financial Report.  Opinions from all the independent directors and the company's response to such opinions: none Resolution: unanimous consent from all the directors present  2017.05.31  Approved the Election of Chairman.  Opinions from all the independent directors and the company's response to such opinions: none Resolution: unanimous consent from all the directors present  2017.06.23  Approved the Election of Chairman.  Opinions from all the independent directors and the company's response to such opinions: none Resolution: unanimous consent from all the directors present  Approved the Resolution on determing the 2017ex-dividend date and payable date.  Approved to change Chartered Public Accountant due to the internal reorganization of the CPA firm.  Opinions from all the independent directors and the company's response to such opinions: none Resolution: unanimous consent from all the directors present  2017.08.09  Approved the 2017 Second Quarter Financial Report.  Approved the Proposal for Appointment of Remuneration Committee.  Opinions from all the independent directors and the company's response to such opinions: none Resolution: unanimous consent from all the directors present  2017.11.08  Approved the Proposal for Appointment of Remuneration Committee.  Opinion from independent directors: none The company's response to such opinions: none Resolution: unanimous consent from all the directors present  Approved the Amendment of the Rules and Procedures of Board of Directors Meetings.  Approved the Amendment of the Rules and Procedures of Board of Directors Meetings.  Approved the Amendment of the Rules and Procedures of Board of Directors Meetings.  Approved the Amendment of the Rules and Procedures of Board of Directors Meetings.  Approved the Company's response to such opinions: none Resolution: unanimous consent from all the directors: none The company's response to such opinions: none Resolution: unanimous consent fr		
2017.05.09 Opinions from all the independent directors and the company's response to such opinions  2017.05.31 Opinions from all the independent directors and the company's response to such opinions  2017.05.31 Opinions from all the independent directors and the company's response to such opinions  2017.05.31 Opinions from all the independent directors and the company's response to such opinions  2017.06.23 Approved the Election of Chairman. Opinions from all the independent directors and the company's response to such opinions  2017.06.23 Opinions from all the independent directors and the company's response to such opinions from all the independent directors and the company's response to such opinions  2017.08.09 Opinions from all the independent directors and the company's response to such opinions from all the independent directors and the company's response to such opinions from all the independent directors and the company's response to such opinions from all the independent directors and the company's response to such opinions from all the independent directors and the company's response to such opinions from all the independent directors and the company's response to such opinions: none  2017.11.08  2017.11.08 Approved the Honorarium for the member attends the Meeting of Remuneration Committee. Approved the Honorarium for the member attends the Meeting of Remuneration Committee. Approved the Amendment of the Rules and Procedures of Board of Directors Meetings. Approved the 2017 Third Quarter Financial Report.  Opinions from all the independent directors and the company's response to such opinions: none Resolution: unanimous consent from all the directors present  Approved the Honorarium for the member attends the Meeting of Remuneration Committee.  Approved the 2017 Third Quarter Financial Report.  Opinions from all the independent directors and the company's response to such opinions: none Resolution: unanimous consent from all the directors present		The company's response to such opinions: none
Opinions from all the independent directors and the company's response to such opinions: none  2017.05.31	such opinions	
Independent directors and the company's response to such opinions:  2017.05.31 Opinions from all the independent directors and the company's response to such opinions:  2017.06.23 Opinions from all the independent directors and the company's response to such opinions:  2017.06.23 Approved the Resolution on determing the 2017ex-dividend date and payable date. Approved to change Chartered Public Accountant due to the internal reorganization of the CPA firm. Opinions from all the independent directors and the company's response to such opinions: none Resolution: unanimous consent from all the directors present  Approved the Resolution on determing the 2017ex-dividend date and payable date. Approved to change Chartered Public Accountant due to the internal reorganization of the CPA firm. Opinions from all the independent directors and the company's response to such opinions: none Resolution: unanimous consent from all the directors present  Approved the Proposal for Appointment of Remuneration Committee.  Opinion from independent directors: none The company's response to such opinions: none Resolution: unanimous consent from all the directors present  Approved to change Chartered Public Accountant due to the internal reorganization of the CPA firm.  Approved the Honorarium for the member attends the Meeting of Remuneration Committee.  Approved the Honorarium for the member attends the Meeting of Remuneration Committee.  Approved the 4 mendment of the Rules and Procedures of Board of Directors Meetings.  Approved the Election of Chairman.  Opinions from all the independent directors and the company's response to such opinions: none Resolution: unanimous consent from all the directors present  Opinions from all the independent directors and the company's response to such opinions: none Resolution: unanimous consent from all the directors present		Approved the 2017 First Quarter Financial Report.
the company's response to such opinions. One 2017.05.31  Opinions from all the independent directors and the company's response to such opinions.  2017.06.23  Opinions from all the independent directors and the company's response to such opinions.  2017.06.23  Approved the Resolution on determing the 2017ex-dividend date and payable date. Approved to change Chartered Public Accountant due to the internal reorganization of the CPA firm.  Opinions from all the independent directors and the company's response to such opinions.  2017.08.09  Opinions from all the independent directors and the company's response to such opinions.  Opinions from all the independent directors and the company's response to such opinions.  Opinions from all the independent directors and the company's response to such opinions.  Opinions from all the independent directors and the company's response to such opinions.  Opinion from independent directors: none The company's response to such opinions: none Resolution: unanimous consent from all the directors present  Approved the Proposal for Appointment of Remuneration Committee.  Opinion from independent directors: none The company's response to such opinions: none Resolution: unanimous consent from all the directors present  Approved to change Chartered Public Accountant due to the internal reorganization of the CPA firm.  Approved the Honorarium for the member attends the Meeting of Remuneration Committee.  Approved the Honorarium for the member attends the Meeting of Remuneration Committee.  Approved the 4 mendment of the Rules and Procedures of Board of Directors Meetings.  Approved the 2017 Third Quarter Financial Report.  Opinions from all the independent directors: none The company's response to such opinions: none Resolution: unanimous consent from all the directors present		
2017.05.31 Opinions from all the independent directors and the company's response to such opinions  2017.06.23 Approved the Election of Chairman. Opinions from all the company's response to such opinions: none Resolution: unanimous consent from all the directors present  Approved to change Chartered Public Accountant due to the internal reorganization of the CPA firm. Opinions from all the independent directors and the company's response to such opinions  2017.08.09 Approved the 2017 Second Quarter Financial Report. Approved the Proposal for Appointment of Remuneration Committee.  Opinions from all the independent directors and the company's response to such opinions: none Resolution: unanimous consent from all the directors present  Approved the Proposal for Appointment of Remuneration Committee.  Opinions from all the independent directors and the company's response to such opinions: none Resolution: unanimous consent from all the directors present  Approved to change Chartered Public Accountant due to the internal reorganization of the CPA firm.  Approved the Honorarium for the member attends the Meeting of Remuneration Committee.  Approved the Amendment of the Rules and Procedures of Board of Directors Meetings.  Approved the 2017 Third Quarter Financial Report.  Opinions from all the independent directors and the company's response to such opinions: none Resolution: unanimous consent from all the directors present  Opinions from all the independent directors and the company's response to such opinions: none The company's response to such opinions: none Resolution: unanimous consent from all the directors present	the company's response to	The company's response to such opinions: none  Resolution: unanimous consent from all the directors present
Opinions from all the independent directors and the company's response to such opinions  2017.06.23  Opinion from independent directors: none The company's response to such opinions: none Resolution: unanimous consent from all the directors present  Approved the Resolution on determing the 2017ex-dividend date and payable date. Approved to change Chartered Public Accountant due to the internal reorganization of the CPA firm.  Opinions from all the independent directors and the company's response to such opinions  2017.08.09  Approved the 2017 Second Quarter Financial Report. Approved the Proposal for Appointment of Remuneration Committee.  Opinions from all the independent directors and the company's response to such opinions: none Resolution: unanimous consent from all the directors present  Approved the Proposal for Appointment of Remuneration Committee.  Opinion from independent directors: none The company's response to such opinions: none Resolution: unanimous consent from all the directors present  Approved to change Chartered Public Accountant due to the internal reorganization of the CPA firm.  Approved the Honorarium for the member attends the Meeting of Remuneration Committee.  Approved the Amendment of the Rules and Procedures of Board of Directors Meetings.  Approved the 4 2017 Third Quarter Financial Report.  Opinions from all the independent directors and the company's response to such opinions: none Resolution: unanimous consent from all the directors present	such opinions	-
Independent directors and the company's response to such opinions  2017.06.23		Approved the Election of Chairman.
the company's response to such opinions  2017.06.23  Approved the Resolution on determing the 2017ex-dividend date and payable date.  Approved to change Chartered Public Accountant due to the internal reorganization of the CPA firm.  Opinions from all the independent directors and the company's response to such opinions  2017.08.09  Approved the Proposal for Appointment of Remuneration Committee.  Opinions from all the independent directors and the company's response to such opinions: none Resolution: unanimous consent from all the directors and the company's response to such opinions: none Resolution: unanimous consent from all the directors and the company's response to such opinions: none Resolution: unanimous consent from all the directors present  Opinion from independent directors: none The company's response to such opinions: none Resolution: unanimous consent from all the directors present  Approved the Honorarium for the member attends the Meeting of Remuneration Committee.  Approved the Amendment of the Rules and Procedures of Board of Directors Meetings.  Approved the Einancing limitexpansion plan.  Approved the 2017 Third Quarter Financial Report.  Opinions from all the independent directors and the company's response to such opinions: none Resolution: unanimous consent from all the directors present		
Approved the Resolution on determing the 2017ex-dividend date and payable date.  Approved to change Chartered Public Accountant due to the internal reorganization of the CPA firm.  Opinions from all the independent directors and the company's response to such opinions: none  Resolution: unanimous consent from all the directors present  Approved the Proposal for Appointment of Remuneration Committee.  Opinions from all the independent directors and the company's response to such opinions: none  Resolution: unanimous consent from all the directors present  Approved the Proposal for Appointment of Remuneration Committee.  Opinion from independent directors: none The company's response to such opinions: none Resolution: unanimous consent from all the directors present  Approved to change Chartered Public Accountant due to the internal reorganization of the CPA firm.  Approved the Honorarium for the member attends the Meeting of Remuneration Committee.  Approved the Amendment of the Rules and Procedures of Board of Directors Meetings.  Approved the 2017 Third Quarter Financial Report.  Opinions from all the independent directors and the company's response to such opinions: none The company's response to such opinions: none Resolution: unanimous consent from all the directors present  Opinions from all the independent directors and the company's response to such opinions: none Resolution: unanimous consent from all the directors present	the company's response to	
Approved to change Chartered Public Accountant due to the internal reorganization of the CPA firm.  Opinions from all the independent directors and the company's response to such opinions  2017.08.09  Approved the 2017 Second Quarter Financial Report.  Approved the Proposal for Appointment of Remuneration Committee.  Opinions from all the independent directors and the company's response to such opinions: none Resolution: unanimous consent from all the directors present  Approved the Proposal for Appointment of Remuneration Committee.  Opinions from all the independent directors and the CPA firm.  Approved the Honorarium for the member attends the Meeting of Remuneration Committee.  Approved the Amendment of the Rules and Procedures of Board of Directors Meetings.  Approved the 2017 Third Quarter Financial Report.  Opinions from all the independent directors and the company's response to such opinions: none Resolution: unanimous consent from all the independent directors and the company's response to such opinions: none Resolution: unanimous consent from all the independent directors and the company's response to such opinions: none Resolution: unanimous consent from all the directors present	such opinions	
Opinions from all the independent directors and the company's response to such opinions  2017.08.09  Approved the 2017 Second Quarter Financial Report. Approved the Proposal for Appointment of Remuneration Committee.  Opinion from independent directors: none The company's response to such opinions: none Resolution: unanimous consent from all the directors present  Opinion from all the independent directors and the company's response to such opinions: none Resolution: unanimous consent from all the directors present  Approved to change Chartered Public Accountant due to the internal reorganization of the CPA firm.  Approved the Honorarium for the member attends the Meeting of Remuneration Committee.  Approved the Amendment of the Rules and Procedures of Board of Directors Meetings.  Approved the 4017 Third Quarter Financial Report.  Opinions from all the independent directors and the company's response to such opinions: none	2017.06.23	
independent directors and the company's response to such opinions  2017.08.09  Approved the 2017 Second Quarter Financial Report. Approved the Proposal for Appointment of Remuneration Committee.  Opinions from all the independent directors and the company's response to such opinions: none Resolution: unanimous consent from all the directors present  Approved the Proposal for Appointment of Remuneration Committee.  Opinion from independent directors: none The company's response to such opinions: none Resolution: unanimous consent from all the directors present  Approved to change Chartered Public Accountant due to the internal reorganization of the CPA firm.  Approved the Honorarium for the member attends the Meeting of Remuneration Committee.  Approved the Amendment of the Rules and Procedures of Board of Directors Meetings.  Approved the 4 2017 Third Quarter Financial Report.  Opinions from all the independent directors: none The company's response to such opinions: none Resolution: unanimous consent from all the directors present  Opinions from all the independent directors and the company's response to such opinions: none Resolution: unanimous consent from all the directors present	Oninions from all the	
Resolution: unanimous consent from all the directors present  2017.08.09  Approved the 2017 Second Quarter Financial Report.  Approved the Proposal for Appointment of Remuneration Committee.  Opinions from all the independent directors and the company's response to such opinions  Approved to change Chartered Public Accountant due to the internal reorganization of the CPA firm.  Approved the Honorarium for the member attends the Meeting of Remuneration Committee.  Approved the Honorarium for the Rules and Procedures of Board of Directors Meetings.  Approved the Einancing limitexpansion plan.  Approved the 2017 Third Quarter Financial Report.  Opinions from all the independent directors and the company's response to such opinions: none  Resolution: unanimous consent from all the directors present	independent directors and	
Approved the 2017 Second Quarter Financial Report. Approved the Proposal for Appointment of Remuneration Committee.  Opinions from all the independent directors and the company's response to such opinions  Approved to change Chartered Public Accountant due to the internal reorganization of the CPA firm.  Approved the Honorarium for the member attends the Meeting of Remuneration Committee.  Approved the Amendment of the Rules and Procedures of Board of Directors Meetings.  Approved the 4 E017 Third Quarter Financial Report.  Opinions from all the independent directors and the company's response to such opinions: none Resolution: unanimous consent from all the directors present		
Approved the Proposal for Appointment of Remuneration Committee.  Opinions from all the independent directors and the company's response to such opinions: none Resolution: unanimous consent from all the directors present  Approved to change Chartered Public Accountant due to the internal reorganization of the CPA firm.  Approved the Honorarium for the member attends the Meeting of Remuneration Committee.  Approved the Amendment of the Rules and Procedures of Board of Directors Meetings.  Approved the Financing limitexpansion plan.  Approved the 2017 Third Quarter Financial Report.  Opinions from all the independent directors and the company's response to such opinions: none Resolution: unanimous consent from all the directors present	such opinions	Approved the 2017 Second Quarter Financial Report.
Opinions from all the independent directors and the company's response to such opinions  Approved to change Chartered Public Accountant due to the internal reorganization of the CPA firm.  Approved the Honorarium for the member attends the Meeting of Remuneration Committee.  Approved the Amendment of the Rules and Procedures of Board of Directors Meetings.  Approved the Financing limitexpansion plan.  Approved the 2017 Third Quarter Financial Report.  Opinions from all the independent directors and the company's response to such opinions  O	2017.08.09	
The company's response to such opinions: none Resolution: unanimous consent from all the directors present  Approved to change Chartered Public Accountant due to the internal reorganization of the CPA firm.  Approved the Honorarium for the member attends the Meeting of Remuneration Committee.  Approved the Amendment of the Rules and Procedures of Board of Directors Meetings.  Approved the Einancing limitexpansion plan.  Approved the 2017 Third Quarter Financial Report.  Opinions from all the independent directors and the company's response to such opinions: none Resolution: unanimous consent from all the directors present	Opinions from all the	
Resolution: unanimous consent from all the directors present  Approved to change Chartered Public Accountant due to the internal reorganization of the CPA firm.  Approved the Honorarium for the member attends the Meeting of Remuneration Committee.  Approved the Amendment of the Rules and Procedures of Board of Directors Meetings.  Approved the the Financing limitexpansion plan.  Approved the 2017 Third Quarter Financial Report.  Opinions from all the independent directors and the company's response to such opinions: none Resolution: unanimous consent from all the directors present	independent directors and	
Approved to change Chartered Public Accountant due to the internal reorganization of the CPA firm.  Approved the Honorarium for the member attends the Meeting of Remuneration Committee.  Approved the Amendment of the Rules and Procedures of Board of Directors Meetings.  Approved the the Financing limitexpansion plan.  Approved the 2017 Third Quarter Financial Report.  Opinions from all the independent directors and the company's response to such opinions: none Resolution: unanimous consent from all the directors present		
Approved the Amendment of the Rules and Procedures of Board of Directors Meetings.  Approved the the Financing limitexpansion plan.  Approved the 2017 Third Quarter Financial Report.  Opinions from all the independent directors and the company's response to such opinions  Opinions  Opinion from independent directors: none The company's response to such opinions: none Resolution: unanimous consent from all the directors present		Approved to change Chartered Public Accountant due to the internal reorganization of the CPA firm.
Approved the Financing limitexpansion plan.  Approved the 2017 Third Quarter Financial Report.  Opinions from all the independent directors and the company's response to such opinions  Opinion from independent directors: none The company's response to such opinions: none Resolution: unanimous consent from all the directors present		Approved the Honorarium for the member attends the Meeting of Remuneration Committee.
Approved the 2017 Third Quarter Financial Report.  Opinions from all the independent directors and the company's response to such opinions  Opinion from independent directors: none The company's response to such opinions: none Resolution: unanimous consent from all the directors present	2017.11.08	Approved the Amendment of the Rules and Procedures of Board of Directors Meetings.
Opinions from all the independent directors and the company's response to such opinions  Opinion from independent directors: none The company's response to such opinions: none Resolution: unanimous consent from all the directors present		Approved the Financing limitexpansion plan.
the company's response to such opinions  The company's response to such opinions: none Resolution: unanimous consent from all the directors present		Approved the 2017 Third Quarter Financial Report.
the company's response to such opinions: none Resolution: unanimous consent from all the directors present	Opinions from all the	Opinion from independent directors: none
such opinions Resolution: unanimous consent from all the directors present		The company's response to such opinions: none
2017.12.27 Approved the 2018 Operation Budget Plan.	such opinions	Resolution: unanimous consent from all the directors present
	2017.12.27	Approved the 2018 Operation Budget Plan.

Date	Proposal							
	Approved the 2018 Audit Plan.							
	Approved the Financing application plan.							
	Approved the Resolution on the Facility for Loaning of Company Funds.							
Opinions from all the independent directors and the company's response to such opinions	Opinion from independent directors: none The company's response to such opinions: none Resolution: unanimous consent from all the directors present							
	Approved the Year-End Bonus Disbursement Principle and Manager Year-End Bonus.							
	Approved the Eveluatio plan of the independence of CPAs.							
2018.01.24	Approved the Authorization of Grant Thorton as 2018 Auditor for the Company's financial report.							
2016.01.24	Approved the change in use of the fund from the 2014 Private Placement							
	Approving the capital injection to Brogent Hong Kong Limited.							
	Approved to establish a wholly-owned offshore subsidiary.							
Opinions from all the independent directors and the company's response to such opinions	Opinion from independent directors: none The company's response to such opinions: none Resolution: unanimous consent from all the directors present							
•	Approved the 2017 Statement on Internal Control.							
	Approved the 2017 Director and Employee Bonus Plan.							
	Approved the Evaluation of the result in adopting IFRS 16 Leases _ of the company							
	Approved the 2017 Business Report and Financial Statements.							
	Approved the 2017 Earnings Distribution Plan.							
	Approved the Amendment of the Article of Incorporation.							
2018.3.12	Approved the Proposal for a new share issue through capitalization of 2017 earnings.							
	Approved the application of listing on OTC and Public Issuance for the Ordinary Shares of the 2014 Private Placement No.1							
	Approved the Liability Insurance Renewal Plan for the Directors, Supervisors and Managers							
	Approved the Adjument of the Manager Remuberation.							
	Approved the Promotion of the Senior Manager							
	Approved the proposed calling of 2018 general shareholders' meeting.							
Opinions from all the independent directors and the company's response to such opinions	Opinion from independent directors: none The company's response to such opinions: none Resolution: unanimous consent from all the directors present							

- (12) Dissenting or qualified opinion of Directors or Supervisors against an important resolution passed by the Board of Directors that is on record or stated in a written statement in the past year and up to the date of report: None.
- (13) Resignation and dismissal of managerial officers related to the financial report (including Chairman, President, Chief Accounting Officer, Chief Financial Officer, Chief R&D Officer and Audit Manager) in the past year and up to the date of report: Not applicable.

#### 5. Information on fees to CPA

#### (1) Information on fees to CPA classification table

Name of accounting firm	CPA	Duration of audit	Note
Grant Thornton Taiwan	Yu-Chieh Lo HuiPing Liu	2017/1/1-2017/12/31	-

Unit: NT\$1,000

Amo	Public fee item unt classification	Audit fee	Non-audit fee	Total
1	<nt\$2,000,000< td=""><td></td><td>✓</td><td></td></nt\$2,000,000<>		✓	
2	NT\$2,000,000 (incl.)— NT\$4,000,000	✓		✓
3	NT\$4,000,000 (incl.)— NT\$6,000,000			
4	NT\$6,000,000 (incl.)— NT\$8,000,000			
5	NT\$8,000,000 (incl.)— NT\$10,000,000			
6	NT\$10,000,000 or above			

(2) When nonaudit fees paid to affiliates, CPA firm, and CPA equal more than one-fourth of the audit fee, the audit and nonaudit fees amount and nonaudit service content shall be disclosed.

The Company's nonaudit fees are less than one-fourth of the audit fee; however, we voluntarily disclose the information as follows:

Name of accounting	СРА	CPA Audit fee		Noi	n-audit f		Audit period	Note	
firm	0111	Tradit fee	System design	Business registration	Human Resources	Others	Subtotal	-	1,000
Grant Thornton Taiwan	Yu-Chieh Lo. HuiPing Liu	3,140	-	6	-	244	250	2017/1/1- 2017/12/31	TP report and Consultation fee

- (3) If the company changes accounting firm and the amount of audit fee paid in the year of change is less than that in the year before: N/A.
- (4) If the audit fee is more than 15% less than that paid in the previous year: N/A.

- 6. Changes to CPA information
  - (1) Concerning former CPA: Not applicable
  - (2) Concerning succeeding CPA: Not applicable.
  - (3) Previous CPA response to items in Article 10.5.1 and 10.5.2.3 of the Criteria: Not applicable.
- 7. The Chairman, President, financial or accounting manager of the company who had worked for the certifying accounting firm or its affiliated enterprise in the past year None.

8. Share transfer by Directors, Supervisors, managers and shareholders holding more than 10% interests and changes to share pledging by them in the past year and up to the date of report

(1) Changes to the share rights of Directors, Supervisors, managerial officers, and major shareholders

		20	)17	Current year	up to March 31
Title	Name	Increase (decrease)	Increase (decrease)	Increase (decrease)	Increase (decrease)
		in shares held	in pledged shares	in shares held	in pledged shares
Chairman	Chung-Ming Huang	_	_	_	_
Director (President)	Chih-Hung Ouyang	_	_	_	_
Director	Chin-Huo Huang	_	_	_	_
Director	Changchun Investment Co. Ltd.	_		_	ı
Director Representative	Chih-Chuan Chen	_	_	_	_
Director (Note 1)	Chun-Hao Cheng	_	_		
Supervisor	Yi Chung Huang	_	_	_	_
Supervisor	Yung-Liang Huang			_	
Director of Technology Center	Teng-Hung Lai	_	ĺ	_	
Chief Engineer & Director of Project Center	Yi Chung Huang	_	-	_	-
Independent Director	Ching-Wen Chuang	_	_	_	
Independent Director	Shun-Jen Cheng	_	_	_	
Director of Administration Center	Sui-Chuan Lin	_	_	_	_
Audit Manager	Hui-Ping Li	_		_	_

- (2) Information on relative person of share transfer as related party: None.
- (3) Information on relative person of share pledging as related party:None.

## Information on relationship between any of the top ten shareholders 9. (related party, spouse, or kinship within the second degree) March 31, 2018; Unit: Shares; %

NAME	SHAREH	IOLDING	CHILDREN		SHAREHOLDIN		TITLES, NA RELATIONSH TOP 10 SHAI (RELATED PA OR KINSHIP SECOND	NOTE	
	Shares	Shareholding Percentage	Shares	Shareholding Percentage	Shares	Shareholding Percentage	Name	Relationship	_
Chih-Hung Ouyang	2,822,581	6.32%	80,308	0.18%	_	_	Fu Wu Investment Ltd.	Legal representative	_
Sen-Hao Cheng	2,642,888	5.92%	_	_	_	_	_	_	_
Chung-Ming Huang	2,381,654	5.33%	269,784	0.60%	_	_	_	_	_
Ruentex Development Co. Ltd. Representative: Chang-Cheng Chien	1,975,445	4.42%	_	_	_	_	_	-	_
Ruentex Industries Ltd. Representative: Chih-Fan Wang	1,975,445	4.42%	_	_	_	_	_	_	_
Changchun Investment Co. Ltd. Representative: Chuan-Thai Cheng	1,706,565	3.82%	_	_	_	_	_	_	_
Fu Wu Investment Ltd. Representative: Chih-Hung Ouyang	1,192,879	2.67%	_	_	_	_	Chih-Hung Ouyang	Legal representative	_
Yung-Liang Huang	1,050,466	2.35%		_	_	_	_	_	_
Chin-Huo Huang	912,256	2.04%	200,771	0.45	_	_		_	_
Chun-Nan Chen	895,426	2.00%	_	_	_	_			

10. The shareholding of the Company, Director, Supervisor, management and an enterprise that is directly or indirectly controlled by the Company in the invested company, and consolidate the shareholding percentage:

			Director,	Supervisor,			
T	Investor (	Company	Manger	anddirector	Total		
Investee Company			indirect	investment			
	Shares	Shareholding Percentage	Shares	Shareholding Percentage	Shares	Shareholding Percentage	
<b>Brogent Creative</b>	900,000	60%			900,000	60%	
Inc.	900,000	00%	1	_	900,000	00%	
Brogent	7,199,500	61.11%			7,199,500	61.11%	
Mechanical Inc.	7,199,300	01.1170	1	_	7,199,300	01.1170	
Brogent Hong		100%				100%	
Kong Limited	-	100%	1	_	-	10070	
Brogent Global	30,000,000	100%			30,000,00	100%	
Inc.	30,000,000	100%	1	_	30,000,00	100%	
Brogent Rides							
(Shanghai)	-	100%	-	-	-	100%	
Limited							
<b>Brogent Creative</b>							
(Shanghai)	-	100%	-	-	-	100%	
Limited							
Brogent Japan							
Entertainment	700	40%			700	40%	
Joint-Stock	700	<del>1</del> 0 /0			700	<del>7</del> ∪ /0	
Corporation							

## **IV.** Placement Situation

- 1. Company capital and share capital
  - (1) Sources of capital property other than cash is paid by subscribers
    - 1. Type of stock

March 31, 2018; Unit: Shares

Type of stock		Authorized capital							
	Shares issued and outstanding	Note							
Ordinary shares	44,677,977	5,322,023	50,000,000	OTC shares (Including 434,000 treasury shares)					

## 2. Sources of capital

March 31, 2018; Unit: 1,000 shares; NT\$1,000

	Issue	Authorized capital		Paid-in capital		Note			
Year/month		Shares	Amount	Shares	Amount	Sources of capital property other than cash is paid by subscribers	Subscriptions with property than cash	paid other	
2001.10	10	5,000	50,000	1,500	15,000	Cash set up	None.		Approval by Kaoshifu Jianergongzi Letter No. 09007412400
2002.07	10	5,000	50,000	5,000	50,000	Capital increase of NT\$35,000,000	None.		Approval by Kaoshifu Jianergongzi Letter No. 09109112601
2003.10	10	6,000	60,000	6,000	60,000	Capital increase of NT\$10,000,000	None.		Approval by Kaoshifu Jianergongzi Letter No. 09205920530
2004.09	10	12,000	120,000	8,106	81,060	Capital increase of	None.		Approval by Kaoshifu Jianergongzi Letter No.

	Issue	Authoriz	ed capital	Paid-in	capital			Note	e
Year/month		Shares	Amount	Shares	Amount	1 1 1	Subscriptions with property than cash	paid other	Others
						NT\$21,060,000			09300940610
2005.03	10	12,000	120,000	9,610	96,100	Capital increase of NT\$15,040,000	None.		Approval by Kaoshifu Jianergongzi Letter No. 09400391490
2005.05	10	12,896	128,960	12,896	128,960	Capital increase of NT\$32,860,000	None.		Approval by Kaoshifu Jianergongzi Letter No. 09400469250
2006.08	10	20,000	200,000	17,442	174,420	Capital increase of NT\$45,460,000	None.		Approval by Kaoshifu Jianergongzi Letter No. 09500652270
2010.03	10	20,000	200,000	19,612	196,120	INTS21 700 000	None.		Approval by Kaoshifu Jianergongzi Letter No. 09900452210
2011.06	10	30,000	300,000	21,356	213,560	Stock option conversion of NT\$17,440,000	None.		Approval by Kaoshifu Siweijingshanggongzi Letter No. 10001224680
2011.09	10	30,000	300,000	22,626	226,260	Capital increase of NT\$12,700,000	None.		Approval by Kaoshifu Siweijingshanggongzi Letter No. 10001356410
2012.10	10	30,000	300,000	25,455	254,550	Capital increase of NT\$28,290,000	None.		Approval by Jingguangzhengfazi Letter No. 1010048593
2013.10	10	30,000	300,000	26,727.75	267,277.5	Dividends and bonuses of NT\$12,727,500	None.		Approval by Jingjiasanshangzi Letter No. 10200112100
2014.02	10	30,000	300,000	27,470.02	274,700.2	First domestic conversion of convertible corporate bond of NT\$1,274,400 Second domestic conversion of convertible corporate bond of NT\$6,148,300	None.		Approval by Jingjiasanshangzi Letter No. 10300015650
2014.05	10	30,000	300,000	29,013.43	290,134.3	First domestic conversion of convertible corporate bond of NT\$9,103,500 Second domestic conversion of convertible corporate bond of NT\$6,660,500	None.		Approval by Jingjiasanshangzi Letter No. 10300054610
2014.07	10	50,000	500,000	30,888.77	308,887.7	First domestic conversion of convertible corporate bond of NT\$10,350,100	None.		Approval by Jingjiasanshangzi Letter No. 10300090820

	Issue	Authoriz	ed capital	Paid-in capital		Note				
Year/month		Shares	Amount	Shares	Amount	Sources of capital property other than cash is paid by subscribers	Subscriptions with property of than cash	paid other Others		
						Second domestic conversion of convertible corporate bond of NT\$8,403,400				
2014.09	10	50,000	500,000	33,635.77	336,357.7	Capital reserve transfer increase	None.	Approval by Jingjiasanshangzi Letter No. 10300104170		
2014.10	10	50,000	500,000	33,679.98		First domestic conversion of convertible corporate bond of NT\$442,100	None.	Approval by Jingjiasanshangzi Letter No. 10300137580		
2015.01	10	50,000	500,000	39,679.98	396,799.8	Cash issue	None.	Approval by Jingjiasanshangzi Letter No. 10400008080		
2015.06	10	50,000	500,000	40,709.98	407,099.8	Cash issue	None	Approval by Jingjiasanshangzi Letter No. 10400066620		
2015.07	10	50,000	500,000	44,677.98	446,779.8	Stock dividends	None	Approval by Jingjiasanshangzi Letter No. 10400074690		

## (2) Shareholder structure

March 31, 2018

Shareholder structure quantity	Government institution	Financial institutions	Other juristic persons	Individual investors	Foreign institutions and foreigners	Total
Number of Shareholders	1	24	39	2,999	57	3,120
No. of shares held	248,000	2,711,477	11,897,506	27,223,680	2,597,314	44,677,977
Shareholding percentage (%)	0.56%	6.07%	26.63%	60.93%	5.81%	100.00%

## (3) Dispersion of equity ownership

#### Ordinary shares

March 31, 2018

		1710	2010
Shares	Number of	Shares held	Shareholding
	shareholders		percentage (%)
1~ 999	812	139,855	0.31%
1,000~ 5,000	1,731	3,333,348	7.46%
5,001~ 10,000	227	1,696,205	3.80%
10,001~ 15,000	80	992,253	2.22%
15,001~ 20,000	44	787,996	1.76%
20,001~ 30,000	75	1,894,625	4.24%
30,001~ 40,000	37	1,268,781	2.84%
40,001~ 50,000	18	801,021	1.79%
50,001~ 100,000	39	2,808,677	6.29%
100,001~ 200,000	18	2,345,285	5.25%
200,001~ 400,000	19	5,304,782	11.87%
400,001~ 600,000	6	2,956,192	6.62%
600,001~ 800,000	3	1,977,717	4.43%
800,001~1,000,000	3	2,623,317	5.87%
>1,000,001	8	15,747,923	35.25%
Total	3,120	44,677,977	100.00%

# (4) List of major shareholder (shareholders holding more than 5% of shares or top ten shareholders)

March 31, 2018

Shares Name of major shareholder	No. of shares held	Shareholding percentage (%)
Chih-Hung Ouyang	1,975,445	4.42%
Sen-Hao Cheng	1,975,445	4.42%
Chung-Ming Huang	1,706,565	3.82%
Ruentex Development Co. Ltd.	1,192,879	2.67%
Ruentex Industries Ltd.	1,050,466	2.35%
Changchun Investment Co. Ltd.	912,256	2.04%
Fu Wu Investment Ltd.	895,426	2.00%
Yung-Liang Huang	1,975,445	4.42%
Chin-Huo Huang	1,975,445	4.42%
Chun-Nan Chen	1,706,565	3.82%

# (5) Stock price, net worth, earnings, dividends and related information (2016-2017)

Unit: NT\$

					<del></del>
Item		Year	2016	2017	Current year up to March 31, 2018
	Maximum		343	295.5	266.5
	Minimum		164.5	179	203.5
	Average		242.61	236.13	231.70
	Basic		58.06	63.41	(Note 2)
	Diluted		57.33	(Not Resolved)	(Note 2)
Earnings	Weighted a	average shares	44,142	44,244	(Note 2)
per share	Earnings p	er share	2.30	6	(Note 2)
	Cash divid	end	2.5	4.0(Note 1)	(Note 2)
Dividends	Stock	-	-	2.0(Note 1)	(Note 2)
per share	grants	-		-	(Note 2)
per snare	Accumulated unpaid dividend		-	-	(Note 2)
Return	Price-earnings ratio		105.48	39.36	(Note 2)
	Price-divid	lend ratio	97.04	59.0325	(Note 2)
analysis	Cash dividend yield		0.0103	0.0169	(Note 2)

Note 1: The 2017 proposal of surplus distribution has not been resolved in the shareholders' meeting.

Note 2: Earnings not yet calculated.

#### (6) Dividend policy and implementation status

#### 1. Dividend policy

When allocating the net profits for each fiscal year, the Company shall first offset its losses in previous years and set aside a legal capital reserve at 10% of the profits left over, until the legal capital reserve has equaled the total capital of the Company; the remaining balance and unappropriated earnings for the year shall be adjusted. Then, set aside special capital reserve in accordance with relevant laws or regulations or as requested by the authorities in charge and to satisfy business needs of the Company. And the Board shall propose a distribution plan for any balance remaining, and such balance shall be distributed in accordance with the resolution of the shareholders' meeting.

The Company is situated in a changing industrial environment, wherein the company life cycle is at a stable growth stage. Considering the Company's capital requirement for continuous expansion and business operations, as well as long-term financial planning to satisfy shareholders' needs for cash flow, the Company's dividend policy was based on the residual dividend policy in the relevant laws and regulations of the Company Act. The future capital requirement is measured according to the future capital budget plan of the Company; then, set aside the capital required for earnings financing, and the remaining earnings shall be distributed by way of cash or stock dividend. Particularly, cash dividend may not exceed 10% of the total dividend.

# 2. Dividend distribution to be proposed to the shareholders' meeting:

The Company's 2017 earnings distribution plan was approved by the Board on March 12, 2018. Shareholders' meeting has not yet been held. The 2017 earnings distribution plan is as follows:

	Amount	Dividends per
	(NT\$1,000)	share (NT\$)
Cash dividend	197,976	4
Shares dividend	88,488	2

# (7) Effect of the proposed stock dividends (to be adopted by the Shareholders' Meeting) on the operating performance and earnings per share:

The Company did not release financial forecasts in 2017 and hence it is not

applicable.

# (8) Employee bonus and remuneration to Directors and Supervisors

1. Dividend Policy for terms stated in the Articles of Incorporation regarding employees' bonus and Directors' and Supervisors' remuneration:

The Company shall pay dividends or bonuses when there is profit. Any unappropriated earnings may be distributed as employee bonus in the sum of 5% to 15%. The Director and Supervisor remuneration may not exceed 2%. If there are accumulated losses of the company, the earnings should be reserved in advance to make up the amount. Employee bonus shall be paid by stock or cash; nevertheless, the criteria of qualified employee should be determined by the Board of Directors.

2. Basis for estimating the amount of employee bonuses and remuneration to Directors/Supervisors, basis for calculating the number of shares to be distributed as stock bonuses, and the accounting treatment of the discrepancy, if any, between the actual distributed amount and the estimated amount, for the current period:

The Company estimates employee bonus and remunerations to Directors and Supervisors according to the annual net profit, legal capital reserve, and the value specified in the Article of Incorporation. The estimated values shall be recognized as the expense for the current period. If thereafter, the actual distribution differs from the estimated values in the resolution of shareholders' meeting, then it shall be regarded as loss for the next year and shall not influence the ratified financial report.

The Company was approved by the Board of Directors' meeting on March 12, 2018. The distributed employee bonus was NT\$28,115,000 and Director and Supervisor remuneration was NT\$5,9070,000.

3. Earnings distribution proposal has passed the Board of Directors but not the resolution of the shareholders' meeting:

The Company's 2017 earnings distribution was approved by the Board of Directors' meeting on March 12, 2018. A cash dividend of NT\$4.0 per share and a stock dividend of NT\$2.0 per share is proposed, the total cash dividend to be distributed is NT\$176,975,908 and total stock dividend amount is NT\$88,487,950.

4. Earnings distribution proposal passed in the resolution of the shareholders' meeting:

Not applicable. The Company's 2017 earnings distribution plan was approved by the Board of Directors' meeting on March 12, 2018. Shareholders' meeting has not yet been held.

5. Describe, where applicable, the reason and handling approach for the difference (including the number of shares, the monetary amount, and the face value of shares distributed) between the actual distribution of employee bonus and remunerations to Directors and Supervisors and the approved employee bonus and remunerations to Directors and Supervisors:

Not applicable.

These values did not differ from the recognized expense and the annual estimated amount.

#### (9) Buyback of Treasury Stock:

March 31, 2018

Treasury stocks: Batch Order	1st Batch
Purpose of buy-back	Transfer to employees
Timeframe of buy-back	2015.07.22 to 2015.09.01
Price range	NTD 170.00 to NTD 488.00
Class, quantity of shares bought back	1,000,000 Ordinary Shares
Value of shares bought-back (in NT\$ thousands)	266,071,991
Shares sold/transferred	566,000
Accumulated number of company shares held	434,000
Percentage of total company shares held (%)	0.97%

#### 2. Corporate bond (including overseas corporate bond)

#### (1) Issued corporate bond:

First domestic secured corporate bond and second domestic unsecured corporate

bond have all been converted into ordinary share by the end of December 31, 2014.

#### (2) Information of corporate bond conversion:

First domestic secured corporate bond and second domestic unsecured corporate bond have all been converted into ordinary share by the end of December 31, 2014

(3) Issued exchanged corporate bond: None.

- (4) Adopt shelf registration method to collect and issue ordinary corporate bond: None.
- (5) Issued subscribed corporate bond: None.
- (6) Private placement of corporate bonds in the past three years to the date of the annual report: None.
- 3. Issuance of preferred stocks None.
- 4. Issuance of global depositary receipts (GDR) None.
- 5. Exercise of employee stock option plan (ESOP) None.
- 6. Restricted stock awards None.
- 7. Merger and acquisition None.
- 8. Issuance of new shares for acquisition of shares of other companies
  None.
- 9. Implementation of capital allocation plan

	Expenditure	Expected	NT\$817,240,000	The total amount of 2015 seasoned
Expand Operation Expenses	Expenditure	Actual	NT\$786,046,000	equity offering was NT\$1,757,240,000. Among it, NT\$817,240,000 was used
	Accumulated implementati on progress	Expected	100%	mainly for operation expenses. The plan was executed as scheduled; there were
		Actual	96.18%	no major abnormal events.
	Expenditure	Expected	NT\$940,000,000	The total amount of 2015 seasoned
Other expenses	Expenditure	Actual	NT\$418,063,000	equity offering was NT\$1,757,240,000. Among it, NT\$940,000,000 was used
	Accumulated Ex implementati		100%	IUSCU UD AS EXDECICU. MEIE WEIE HOL
	on progress	Actual	44.47%	major abnormal events.

## **V. Business Overview**

- I. Business Activities
- (1) Business Scope
  - 1. Company's primary business activity

Information software retailer	Electronic material retailer	Computer installation
Information software wholesaler	Electronic material wholesaler	Information software service
Information processing service	Electronic information supply service	Arts service
General advertising service	Sound publishing	Arts performance activity
Automated control equipment engineering	Machinery installation	Wholesale of cultural education, musical instrument, and educational entertainment necessities
Machinery wholesaler	Computer and business machinery wholesaler	Retailer of cultural education, musical instrument, and educational entertainment necessities
Electronic retailer	Computer and business machinery retailer	International trade
Intellectual property	Product design	Landscape and interior design
Machinery retailer	Other machinery retailer	Except for approved business activities, may engage in activities that are not prohibited or restricted by law

# 2. Company's primary products and their operating weight

Unit: NT\$1,000

	2016		2017	
Product Category	Net revenue	Operating weight	Net revenue	Operating weight
Simulator rides	818,109	92.79	1,436,045	94.82
Mobile device software	-	-	-	-
Others (Note)	63,561	7.21	78,424	5.18
Net revenue	881,670	100.00	1,514,469	100.00

Note: Others primarily refer to income from repair, maintenance, and labor affairs.

#### 3. The Company's products

Simulator Rides are the Company's main product. Since moving to the Kaohsiung Software Park in 2013, the Company has gradually placed its business focus on the media-based attraction (MBA) industry, meaning that we combined our previously developed 3D real-time imaging and audiovisual multimedia technologies with the Stewart six-axis motion platform and dynamic simulation techniques. Subsequently, the Company successfully completed the FlyOver Canada project in Vancouver, becoming the leader of the flyingtheater industry. The Company's operating model has extended from selling hardware to digital content development in recent years. Since October 2013, we cooperate with Japan's Kodansha in integrating Kodansha's comic characters into our simulator ride products. The first result is the 4D animation ride film around Attack on Titan. In 2014, Kodansha licensed its IP to us, enabling the Company to sell the 4D product to its customers. Starting from 2015, the Company has changed its management model, from once-off selling of simulator rides to managing it with its customers. Moreover, the Company is working with customers in planning and developing relevant peripheral products, thereby expanding the sources of income.

In December 2015, The grand opening of i-Ride flyingtheater themed "Attack on Titan" was held in Shang-Shun World, Toufen Township, Miaoli County,



In addition to providing fun experiences, Brogent's product development team proceeds to put more stringent requirements to improve qualityand security. Our flying theaters have been formally adopted by the United States UL certification and the TUV SOUTH. The 4D motion cinema in the Netherlands, which can carry 100 people, also passed the European TUV NORD safety certification. An introduction to our products:

D 1	D	· ·
Product name	Description  The i-Ride, featuring a suspended	Images
i-Ride	seat platform, is the only dynamic flyingtheater on the market built on a six degrees of freedom (6DOF) motion platform. It not only delivers super realism and fantastic entertainment effects, but is also the most representative device among all extant indoor gaming devices.	CA I-BIDE
	Riders' feet hang freely, to deliver the true sensation of flying through the air. The sweeping bird's eye perspective delivers unobstructed realism with no blind spots. Wind, sound, light, water, and aromas heighten the sensation of conquering the air.	
d-Ride	1) Unlimited story topics  2) Trackless or track bound and noiseless design for self-driving cars  3) Flexible plan scenes according to actual needs onsite  4) Combined with interactive game design, with touch, shoot, and hand gesture control operating methods	CI-RIDE.
v-Ride 360	1) The 360° massive cylinder screen delivers heightened realism and an unobstructed panoramic view with no blind spots  2) Passengers can walk safely and freely, selecting their favorite perspective  3) Suitable for various themes; with special 4D effects, users can immerse into the video content	V-RIDE360

Product name	Description	Images
v-Ride basic	The modern version of the classic 4D cinema. The electrical motion base together with a wide range of special effects delivers a great experience.  1) High G-Force: Uses large-scale motion platform that creates effects that simulate high g-forces  2) 16:9 screen suitable for a diversity of video topics; with special 4D effects, a realistic experience is created	V-RIDE BASIC
t-Ride	The most advanced immersive tunnel experience in the market with a vehicle that can move with six degrees of freedom.  1) Two-sided curved screen design, increasing visual sense of realism and excitement  2) Vehicle can be changed depending on the theme, such as traveling on the same car, and with special 4D effects, it's as if you're there in person	T-RIDE
GestureMagic	The next step in advanced interactivity: Gesture based 3D experience that let's guests fight virtual monsters.	GestureMagic

Product name	name Description Images	
Q-Ride	Brogent's product for the compact indoor market and a breakthrough for the VR market. The first product from Brogent that uses VR glasses instead of a traditional screen. It comes with preinstalled ride content, simulating an underwater experience and a tour around the world.	Q-RiDE

#### 4. The Company's new future products (services)

Furthermore, in response to the prevalence of online shopping activities, the convenience of mobile devices, and the fact that people cannot visit large theme parks in remote areas whenever they desire, the Company has endeavored to build a CitiPark indoor experience center in the city, where transport is convenient. Using the Company's innovative imagination, we combined simulator ride technologies with a variety of images, music, apparatuses, special effects, and themes, enabling visitors to travel through space and time. Thus, with this innovation, the benefits of edutainment in learning geography and astronomy and experiencing foreign cultures can be achieved. CitiPark is based on the operating model of Disneyland; however, unlike Disneyland and Universal Studios Japan, which are located in a suburban areas, CitiPark will be established in an area easily accessible to tourists, who can then imagine themselves as a story character whenever, wherever they desire, thus creating an experience economy that is just around the corner. The first CitiPark opened in Miaoli of Taiwan .

Regarding the development of simulator rides, in addition to continuing investing in the R&D and product optimization based on existing hardware designs, the Company also endeavors to add different product lines in response to global customer demand, customizing products that are suitable for various types of customers.

In 2017, the company has launched the compact simulator Q-Ride during the IAE trade show in Orlando and has received very positive reviews by the international industry press.

#### (2) Industry overview

#### 1. Industry's current trends and future outlook

Since moving to the Kaohsiung Software Park in 2013, the Company has gradually placed its business focus on the media-based attraction (MBA) industry. The following section presents an overview of the new media entertainment industries:

In the early days, theme parks were mainly equipped with mechanical and simple electronic facilities such as the Ferris wheel, bumper cars, carousels, and roller coasters. However, as new technologies emerged, consumers gradually started to entertain themselves by engaging in experience-based consumption activities. Thus, these facilitates can no longer attract consumers, leading to the gradual decline of the once thriving theme parks. In replace of such theme parks is the simulator ride equipment that combines digital contents and fantasies well-known to adolescents. Moreover, simulator ride equipment is not only entertaining but also educational. This trend of the experience economy is increasing in the Asian market.

According to the 2015 global tourist attraction report published by the authoritative Theme Entertainment Association (TEA), the global theme park industry has showed steady growth in 2015. Particularly, the number of visitors to top 10 theme parks worldwide grew by 7.2% in from 2014 to 15, and the growth rate for the top 25 theme parks was 5.4%. The growth in the number of visitors from Asian regions was the most significant, at 7.5%. In the Middle East regions, construction for large-scale theme parks has commenced such as the Warner Bros in Abu Dhabi, which is scheduled to open in 2018. The overall growth rate for Europe remained steady, but United Kingdom, Germany, and Denmark all exhibited stronger growth.

Current Asian theme parks are experiencing the same bottleneck. For example, China's theme park exhibited overly high ratio of entrance fees to total revenue (80%) and low tourist revisit rate (20%). To effectively solve the aforementioned problems, new amusement parks must focus on product structures and customer services. While theme parks in Taiwan and China had committed to raising their entrance price to increase their income, theme parks in non-Asian countries such as the European and American regions have developed peripheral products, lowering the proportion of entrance fee income to 50%.

The further expansion of Disney through acquisition of Marvel earlier and Fox in 2017 has underlined the importance of intellectual property for the industry. In collaboration with Kodansha, Brogent was able to display the characters and storyline of the Attack on Titan IP

through its simulator ride devices. Concurrently, the Company develops fine cultural and creative products, which can be promoted through tourists' word of mouth after then experienced. Thus, the popularity of these products can be increased, thereby elevating the total amount of spending per capita.

Asia has shown strong growth in recent years and neighboring countries in South East Asia are following with with projects like Chimelong Ocean Kingdom in China that become Asia's biggest domestic operated theme park in it's first year of operation. Similar projects by local investors opened or will open in Vietnam and Indonesia and large investments are flowing into Japan to gear the local attractions up for the 2020 Olympic games.

# 2. Relationship between up-, mid-, and down-stream suppliers in the industry's supply chain

Upstream industry	Midstream industry	Downstream industry
Hardware:	Integrated hardware	Global theme parks
1.Precision machinery	and software	Exhibition
industry	technologies	Shopping mall
2.Spherical screen		Tourist attractions
3.Projector		Urban experience
Software:		center
1.Wireless embedded control system		
2.Spherical projector and		
playback control system		
3. High-definition digital		
content		

The upstream industries associated with the simulator ride equipment comprise the hardware section, including precision machinery industry and manufacturers of spherical screens and projectors, and the software section, including wireless embedded control system, spherical projector and playback control systems, and digital contents. The Company designs and integrates various software and hardware technologies according to customer needs, and then sells the products to downstream industries such as theme parks, museums, shopping mall, and urban experience centers.

#### 3. Product development trends

Previous theme parks: Mainly equipped with mechanical and simple electronic facilities such as the Ferris wheel, bumper cars, carousels, and roller coasters. Generally, in bad weather, these theme parks must cease their operation, substantially impacting business operations. By comparison, multimedia simulator

ride facilities can be installed indoors free from environmental influences; thus, the usage rate of theme park equipment can be enhanced, increasing the economic benefits of theme parks. Europa-Park in Germany was able to increase it's annual attendance from 5.5 to 5.6 million visitors especially in the winter months of its 2017 season thanks to the opening of the Brogent delivered "Voletarium" attraction. Moreover, simulator ride facilities have become the options for updating theme parks in European and American countries and for planning and constructing theme parks in emerging countries. In recent years, under the influence of mature digital video technologies and Hollywood films, traditional mechanical amusement facilities are no longer effective for attracting new-generation tourists. To satisfy tourists' entertainment needs and novelty, new amusement parks have successively incorporated digital video technologies with electromechanical equipment. Thus, tourists can not only enjoy the excitement of conventional outdoor facilities, but also experience indoor facilities with excellent sound and lighting effects without being influenced by weather conditions. Furthermore, the Company's simulator rides that stimulate both sensory experiences and thrilling sensations, which are in line with the current trend of experience economy.

#### 4. Product competition

Simulator rides are a type of amusement facilities featuring sound, lighting, and realistic effects that are developed to satisfy the entertainment needs of consumers. Consumers are given the options of playing on either mechanical facilities (e.g., roller coaster, free fall, and pirate ships) or static activities such as watching a film. However, the mechanical amusement facilities provide relatively monotonous entertainment effects, involve high construction cost, pose safety concerns, and are limited to certain age groups. In addition, the operation of these facilities is easily affected by weather conditions. Watching a film is a type of leisure static activity, providing only visual entertainment effects and thus failing to satisfy the needs for sound and light sensory stimulations pursued among the younger generations. Therefore, such amusement facilities cannot yield satisfactory entertainment effects or enhance the parks' benefits. An overview of the current domestic market reveals that the Company has no competitors involved in similar business operations. Thus, there are no alternative or competing products on the market.

### (3) Overview of Technology and R&D

#### 1. R&D investments in recent years to the date of the annual report

Unit: NT\$1,000

Year	2017	2018Q1
R&D expenses	129,949	-

#### 2. Successfully developed technologies and products in recent years

Year	R&D Accomplishments	
2011	Novel modularized suspension spherical theater based on a vertical six-axis actuating platform Ski simulator Tablet 3D man-machine interface (Android 3.2) 9s series software downloading tool (Android platform) Commercial electronic games — The Legend of a Golden City	
2012	Novel special drive method Web-shaped seat design mold Seat cover design and production Actuator cantilever turning gate Suspension two-axis actuator platform stress analysis Smart TV man-machine interface (Android 2.3) Tablet 3D man-machine interface (Android 4.0) 9s series software downloading tool (iOS platform)	
2013	Smart TV software Electrical gas six-axis platform design Suspension two-axis actuator platform design and production Completely dark ride (d-Ride) design Balloon Ride design	
2014	Media Free Fall Design Interactive walking theater Joey's Aquarium (sketch-type aquarium) Track d-Ride system	
2015	"Attack on Titan" i-Ride Film Car Racing simulator ride	
2016	Q-Ride i-FUN HUB	
2017	m-Ride	

- (4) Business plan long-term and short-term
  - 1.Short-term development plan
    - (1) Marketing and product plan

- A.Commit to on-going projects because successful performance is the best marketing tool for a company; strengthen digital content development capacity to satisfy future market demands for videos.
- B.Design and plan highly modularized projects, provide affordable modularized system, and improve competitive advantage.
- C. regulate outsourced vendors' production operation so that the products meet international standards; and continue to design products conforming to international environmental regulations to become a benchmark of green enterprises. Our flying theater is already EN and ASTM certified.
- D.Sales channels are relatively closed; considering the ecological layout of local markets of various regions, the Company will adopt a cooperative model in which it forms a strategic alliance with its agents.
- E.Participate in international exhibitions (e.g., IAAPA), keep increasing the visibility of the company's product, and expand the range of regional buyers.

## (2) R&D plan

- A.Apply the ability to integrate six-axis actuator platform with multimedia technologies, optimize d-Ride and innovative Media Free Fall Ride to expand the Company's product line, and satisfy customers' diversified needs.
- B.Reinforce knowledge management and integrate existing data, so that technological resources can be shared to enhance technological capacities.

## (3) Human resources and informatization plan

- A. Strengthen training programs and enhance the quality of R&D personnel so that employees can improve as the company develops.
- B.Effectively integrate company's internal resources to enhance work effectiveness.

## (4) Financial Plan

- A. Use appropriate financial instruments and formulate contract-based sales plan to avoid risk of currency fluctuations.
- B.Strengthen project management and reduce receivables to increase the turnover rate of receivables.

## 2.Mid- and Long-term development plan

## (1)Marketing and product plan

- A.Target the future demand market of Asian regions where economic growth is high and then advance toward the global market, thereby becoming internationally recognized primary supplier of simulator rides.
- B.Seize business opportunities in replacing, renewing, or adding construction projects in the future European and US markets and jointly work with strategic alliance partners in market expansion.

## (2)R&D plan

- A. Cooperate with domestic research institutes and academic units to acquire leading technologies.
- B.Continue to develop new technologies and acquire patents.

## (3) Human resources and informatization plan

- A.Strengthen training to enhance employee skills.
- B.Recruit professional managers to improve business performance.
- C.Purchase professional collaborative operating software to provide employees around the world with a joint operating platform.

## (4)Financial Plan

- A.Use various fund-sourcing channels to create optimal financial structures that maximize company value.
- B.Issue financial instruments in a timely manner for the company to acquire minimum capital cost.
- C.Properly use financial instruments to reduce currency risks.

#### II. Market, production and sales

## (1) Market analysis

## 1. Product sales region

Unit: NT\$1,000

Year		2016	5	2017		
Sales	Region	Net revenue	%	Net revenue	%	
Domestic sales	Taiwan	107,566	12.20	25,815	1.71	
	Asia	389,411	44.17	1,209,646	79.87	
Evnorts	Americas	28,357	3.21	152,023	10.04	
Exports	Europe	356,336	40.42	115,568	7.63	
	Australia	-	-	11,417	0.75	
	Subtotal	774,101	87.80	1,488,654	98.29	
To	otal	881,670	100.00	1,514,469	100.00	

#### 2. Market Share

An overview of the current domestic market reveals that the Company has no competitors; therefore, no information regarding market shares is currently available for comparison. Regarding simulator rides in new media amusement industries, the Company is the first to integrate precision machinery, spherical projectors, audiovisual control, and wireless embedded system and became the company the independently developed simulator ride technologies. In 2017 four flying theaters opened in Europe, three of which are delivred by Brogent. We have once again confirmed our strong position as global market leader in the flying theater market.

Internationally, in addition to Disney in the United States possessing three similar theaters that are expensive and not available for third party purchase, Dynamic Attractions in Canada and Huss and Simtec from Germany both have also introduced simulator rides. However, these three companies only adopt motion platform-based hardware technologies and are not equipped with the ability to integrate hardware and software technologies, rendering them incapable of offering a comprehensive solution regarding simulator rides to business operators. Furthermore, apart from the Simtec solution, their platform moves merely in a maximum of two axial directions, yielding poor realistic effects. Therefore, after the Company entered the simulator ride market, the Company will leverage its advantages (technology and costs), cooperate with Vekoma Rides Manufacturing BV, and introduce simulator rides to theme parks and tourist attractions around the world. Thus, tourists worldwide can perceive the enjoyment generated from riding the simulator rides, and

#### 3. Future market demand and supply and growth potential

The Company implemented the Content-Channel (CC) Strategy in recent years, transforming from being merely a supplier of amusement facilities to an operator of entertainment businesses. To achieve this goal, the Company recruited strategic investors over the past year, while adopting diversified management strategies that integrate profit distribution models to replace the model where devices are just sold once. CitiPark has become the Company's business demonstration site where a profit distribution business model has been adopted. Taiwan's first standalone i-Ride is now in operation at the Experience Center at Brogent's headquarter in Kaohsiung, providing Taiwanese citizens with diverse sensory experiences. In addition to outright selling its equipment, Brogent has not only delivered technology but also creatively planned an experience center exhibit, in the hopes of educating children through fun, thereby bringing parents and children closer together. In fact that people cannot visit large theme parks in remote areas whenever they desire, the Company has endeavored to build the experience center in the city where transport is convenient. The goal was to make fun more accessible.

Regarding the Company's main product—i-Ride—beginning with its Fly Over the World project in Taiwan, Brogent is no longer merely a slogan. Within years, it has exploited its technological advantages with its hardware design integrated with creative software technologies. Brogent has extended its arm into the global sales channel with its hardware and software products, acquiring a solid status in the multimedia industry. Regardless of product safety or technological stability, Brogent has become increasingly mature with the globalization of the sales market, achieving the industry leader status. After flying across the world, the Company has also began planning the locations for the FlyOver project that are most representative of Taiwan; thus, tourists visiting Taiwan will be given an additional must-see tourist attraction.

Regarding the growth potential of the simulator ride market, according to the Global Entertainment and Media Outlook: 2012-2016 by PricewaterhouseCoopers, the total global entertainment spending will increase from US\$1600 billion in 2011 to US\$2100 billion in 2016, at a growth rate of 5.7%. Furthermore, Vekoma Rides Manufacturing BV, a well-known roller coaster manufacturer in Holland with over 40 years of history in the theme park market and possessing world-class clients

including Disney and Universal, estimated that there will be over 2000 large theme parks across the world. Moreover, numerous theme parks are in the process of construction as the spending power of these countries continues to rise.

The Chinese consulting firm CIConsulting reported that in 2011 - 2015, the Chinese theme park market will exceed RMB 10 billion each year, and in the next 25 to 30 years, at least 10 theme parks with a scale similar to that of Disneyland can be constructed in China. In the past, simulator rides involved high development cost and were restricted under Disneyland's patents, which made them relatively rare in theme parks. The Company's research team has devoted its efforts to acquiring patents from many countries, contributing to the Company's development in integrated software and hardware technologies and leveraging the advantages in manufacturing costs in Taiwan. By collaborating with internationally known marketing strategic partners, the Company has actively negotiated, planned, and constructed simulator rides from major theme parks all over the world. In recent years, countries in Europe and the US have gradually restructured existing large shopping centers, cinemas, and movie theaters in tourist attraction areas into popular leisure venues to attract visitors. Because a simulator ride can be customized according to the height restrictions of their buildings, they can provide consumers with an all-new entertainment experience. Simulator rides have become the focus of tourism industries in restructuring amusement facilities in Europe and the US. In summary, the business opportunities brought by the efforts of emerging countries in building amusement parks and of Europe and the US in reforming tourism facilities will contribute to the unlimited growth of simulator rides in the future.

## 4. Competitive Niches

#### A. Globally Recognized Technology

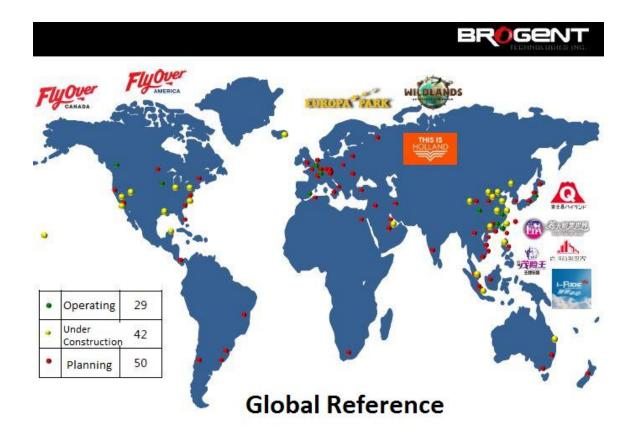
The Company's management teams are relatively experienced in the industrial sector, making them capable of launching new products to customers at the right time and rapidly responding to customer demand. In addition, our service quality is trusted by our clients, and the quality of our products is ensured during the software development process (including the design, implementation, and testing stages). Thus through enriched project management experiences, the Company offers customers excellent quality software services, contributing to the value of our software products.

In contrast to Disney's simulator rides, which feature a two-axis arm lift platform with two motion directions (heave and pitch), the Company's products adopt

a six motion direction side-standing suspended six-axis platform. Our platform not only enables riders to fully experience realism and enjoyment but also facilitates saving space in the theater. Thus, business benefits could be maximized by adequately utilizing the space in the theaters. The Company has applied for patents from Taiwan, China, the United States, and the European Union for the side-standing suspension framework of the six-axis platform to protect our technology and increase the threshold for other vendors to enter the market.

#### B. Premium Brand Equity

Theme parks, museums, and exhibition centers are generally a closed market. The Company combines the marketing channels of internationally well-known theme park facility suppliers, enabling the successful transition into the theme park supply chain. This transition will be advantageous for expansion into the global market. Furthermore, the Company possesses excellent professional technological know-how and development experience; its products are strongly recognized by international clients. From 2008 to 2017, product sales distribution has gradually extended into international communities; Brogent's products can be found in the following locations:



In 2017 the main focus for openings was in Europe with a major mile stone opening of a double i-Ride installation at Europa-Park, Germany's leading theme park. The attraction also received the European Star Award as best new ride in 2017. We had two more openings with "This is Holland" in Amsterdam and at a major theme park in Spain. Our future business development will continue to involve market internationalization to expand our marketing scope of the global market, thereby improving the overall revenue performance.

#### C. <u>Product modularization lowers cost and increases competitiveness</u>

Simulator ride facilities involve a wide range of technical aspects, covering hardware systems (suspension, spherical screen with audiovisual systems) and software technologies (projector, playback, wireless embedded control, and high-definition digital content). Therefore, the technical teams of the Company performed high modularization engineering analysis and planning of large complex system frameworks based on the existing six-axis platform technologies. In addition, our design, production, transportation, and assembly processes are all designed and modularized in accordance with international standard regulations. Such modularization enables saving large amount of construction time and manpower, which considerably lowers construction cost and raises the Company's competitiveness.

## D. <u>Collaboration with international strategic partners in digital content</u> <u>development</u>

The Company holds a solid foundation for software technology development. Brogent supports the software technology development required for simulator rides. In 2013, the flying theater i-Ride received the attention of Kodansha. Through the assistance of the Institute for Information Industry Taiwan - Japan Industry Promotion Center, the Company signed the first memorandum of understanding (MOU) with Kodansha in October 2013. Thereafter, frequent business meetings were held with the Japanese company, with the hope of integrating Brogent's product technologies with Kodansha's manga series to launch a highly entertaining amusement facility. The manga of choice in this cooperation was the popular Attack on Titan. With Kodansha's support, Brogent officially received authorization for the manga series Attack on Titan, and began producing related films for the i-Ride facility.

In 2015, both parties once again signed an MOU with the premise of expanding their scope of cooperation to including all of Brogent's simulator ride products. Thus, Kodansha's numerous, popular works can now be displayed through Brogent's simulator rides and technologies, enabling passengers to immerse themselves in the story. Concurrently, the Company collaborates with suppliers of peripheral products; sales channels for these products will be established while theme-based entertainment activities are launched to allow passengers to receive satisfactory services and products. Consequently, a new sales platform will be created, elevating the value of cultural and creative products.

## 5. Competitive Edge, Favorable and Adverse Factors for Long-term Growth and Response Strategy

- (1) Favorable factors
  - A. Needs of emerging countries and reconstruction business opportunities in Europe and the US

As the economy of emerging countries develop, these countries have gradually focused on the construction and development of leisure entertainment industries, specifically large theme parks, the existence of which can not only create domestic demand and employment opportunities, but also promote urban tourism development. Low income level in emerging countries render the entrance fees to theme parks in these countries incomparable to those in developed countries (e.g., European countries, North America, and Japan). To effectively increase the economic benefits of amusement parks, governments of emerging countries strictly regulated the benefits generated by amusement facilities. In addition, because indoor amusement facilities allow customers to still enjoy themselves during bad weather, and because of the rapid development of digital audiovisual technologies in recent years, traditional mechanical amusement facilities are no longer effective for attracting the attention of new-generation tourists. Therefore, when planning and constructing theme parks, emerging countries typically prioritized their focus on indoor amusement facilities that feature 3D sound and lighting effects and stimulate a sense of excitement in users. To reconstruct their tourism industries and boost their economy, European countries and the US have successively initiated tourist attraction reform projects, building leisure facilities by restricting existing buildings and movie theaters. These leisure facilities are based on a composite business model comprising department stores and hotels to attract visitors. Because simulator rides are built according to the height restrictions of existing buildings to provide consumers with an all-new entertainment experience, this type of facility became

the primary focus of Europe and the US in reconstructing amusement facilities.

#### B. Construction and formation of industry supply chain

Before the Company entered the simulator ride market, there were no vendors investing in similar products in Taiwan. Since undertaking the "Taiwan Formosa" project for E-DA Theme Park, the Company has adequately leveraged Taiwan' strong R&D and production capabilities of information hardware and precision machinery industries. With the efforts devoted by the Company's R&D personnel and domestic vendors, Taiwan has become one of the few countries worldwide capable of constructing simulator ride bases. Not only were the production costs of amusement facilities lowered, but the quality of these facilities reached international standard. Subsequently, a complete and tight supply chain in the simulator ride industry was established. Because simulator rides are completely customized according to customer needs, the Company's supply chain system enable the design, motion control, or digital content of such rides to be adjusted whenever required depending on customer needs. Thus, customer demand can be satisfied, thereby increasing the overall competitiveness of the Company.

#### C. Establishing word of mouth facilitates business promotion

Distinct from general consumer electronic products, simulator rides feature long life cycle, high degree of customization, high technical threshold, and high cost; therefore, customer repurchase and loyalty increased after establishing the word of mouth for the technology and quality of this product. Since completing "Taiwan Formosa" and "FlyOver Canada" projects, the Company has accumulated considerable experience, word of mouth, and popularity in the simulator ride market. The 2016 opening of "FlyOver America" created additional buzz. In addition, by forming strategic alliance with internationally well-known amusement facility suppliers, the Company will acquire more competitive advantage in business expansion.

#### D. Supported by strong technology

Since its inception in 2001, the Company has endeavored to develop audiovisual multimedia technologies, accumulating considerable experiences in technological development. Thus, the Company has established partnership with multiple international mobile phone factories, and received Small Business Innovation Research (SBIR) subsidies from the Ministry of Economic Affairs

(MOEA) multiple times. In 2007, the Company was honored with the award of excellence in SBIR from the Department of Industrial Technology, MOEA. Regarding simulator ride facilities, the Company has received recognition for its technological capability since the successful implementation of the FlyOver Taiwan and FlyOver Canada projects. For example, the unique fish eye lens designed by the Company can achieve the projection effects of a spherical screen simply by installing them with a projector. Thus, the cost and space required for projector installation are substantially reduced, and the stability and image quality of the projector system are considerably enhanced. The Company's self-developed automated control technology can integrate motion platforms with video systems with increased precision. This way, riders can perceive the flow experience of realism. Furthermore, the Company also possesses the capacity to develop digital content, and customize it according to customer needs, thereby providing multiple choices to our customers. Therefore, the Company enhances the technological capacity of its research team, and therefore has substantial room for improvement.

#### (2) Unfavorable factors and their response strategies

A. Closed sales channel for simulator rides, impeding business expansion

Simulator rides are primarily built in theme parks, museums, and exhibition halls. Unlike general daily necessities, the sales channel of simulator rides is relatively closed, and suppliers specializing in this market are mostly business operators who have established their status for a long time. Thus, new vendors cannot easily directly enter this supply chain system and expand their businesses.

#### Response strategies:

The Company fully understands the characteristics of this industry. To expand its market and increase its market share, the Company formed a strategic alliance with internationally known suppliers of amusement facilities who have had a history of more than 40 years in the industry. These suppliers assist the Company in expanding its market channel to successfully enter the supply chain of the theme park industry and facilitate its expansion into the global market. In addition, the Company adopts "experiencing in an urban setting" as a strategy to actively develop miniature simulator rides and compete in the market.

#### B. Shortage of professional talent, hindering talent recruitment

Because information electronic related industries remain the dominant of the domestic market, and domestic vendors have already established a complete supply

chain in the information hardware industry, general graduates still prefer to enter industries relevant to information electronics. Furthermore, domestic universities and colleges have established faculty departments associated with software design or amusement facilities in recent years. However, talent still require additional training, and simulator ride technologies encompass a wide variety of aspects, thus making R&D talent recruitment and cultivation difficult.

#### Response measures:

Engage in industry-academia cooperation to cultivate high-quality experts of digital content development and foster technological talent that industries require; provide employees with favorable working environment, perfect employee welfare systems, and formulate reward/punishment systems as well as employee training programs; and establish job positions according to employees' expertise and characteristics and provide employees with the opportunity to become a shareholder of the Company so that they could share business outcomes with the Company, thereby cohering their efforts and reducing turnover rate.

#### C. Raw material price and supply stability

The hardware system of the Company's simulator rides comprises the following: The raw materials of carriers, six-axis platform, and steel structures are mostly steel and iron. The prices of these raw materials may vary according to market supply and demand, causing price fluctuations, thereby influencing the Company's purchasing cost and profitability.

#### Response strategies:

In addition to having maintained a positive and long-term cooperative relationship with its suppliers, the Company appropriately adjusts its sources of procurement and disperses different purchasing vendors to seek the most optimal price quotation. Thus, over-concentration in purchasing, thereby increasing operating risks can be avoided.

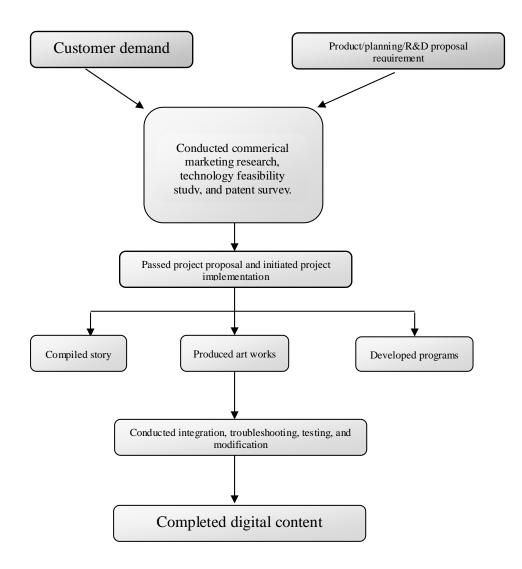
## (2) Major product usage and manufacturing processes

## 1. Main purposes

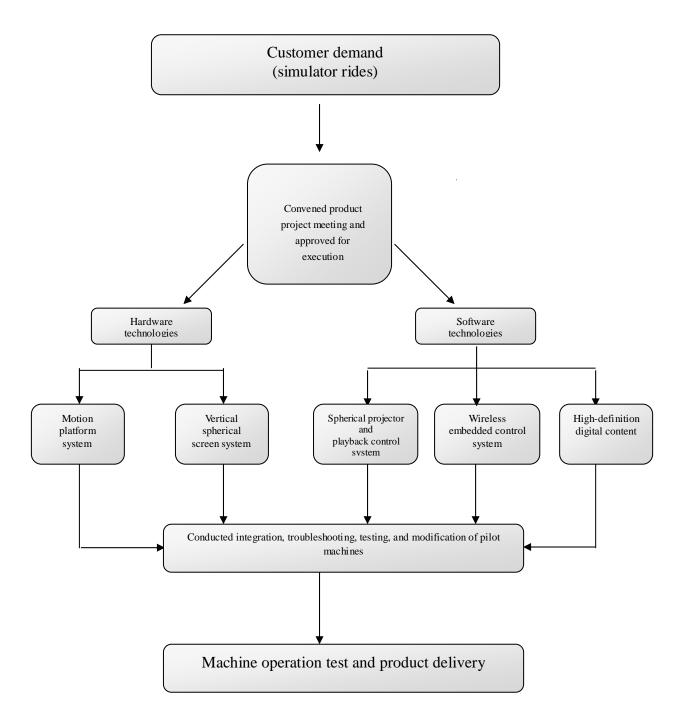
Theme park, museum, exhibition hall, shopping center, and indoor experience center afford entertainment and educational functions, provide adventurous experiences, and elicit sense of excitement.

## 2. Manufacturing process

## A. Digital content:



## B. Simulator rides:



3. State of supply of chief raw materials

Primary spare parts	Supply condition
1.Stewart six-axis platform	Good, stable
2.Structure of ride carriers	Good, stable
3.Spherical screen	Good, stable
4.Servo valve, motor	Good, stable
5.Projector	Good, stable
6.Acoustic equipment	Good, stable
7.Digital content contractor	Good, stable

The Company develops its own mobile device software instead of outsourcing it. The hardware and software systems of the simulator rides are designed and developed by the Company. Regarding the mechanical hardware parts, the Company cooperates with its vendor and commissions contractors for assistance. The Company and its suppliers have a stable cooperative relationship, facilitating the stable material supply. Therefore, there were no incidences of supply interruption.

- 4. Major buying and selling vendors/customer information
  - (1) Names of customers who accounted for more than 10% of the sales in the last two years, sales as a percentage of total sales, and reasons of change

Unit: NT\$1,000

		2	2016		2017			
Item	Name	Amount	Percentage of net sales (%)	Relationship with issuer	Name	Amount	Percentage of net sales (%)	Relationship with issuer
1	DEU0001	252,980	28.69%	None.	CHN0005	538,330	35.55%	None.
2	ESP0001	118,480	13.44%	None.	CHN0006	320,163	21.14%	None.
3	ARE0001	111,023	12.59%	None.	CHN0014	161,699	10.68%	None.
4	NLD0003	103,201	11.71%	None.		-	-	None.
	Others	295,986	33.57%		Others	494,277	32.63%	
	Total	881,670	100.00%		Total	1,514,469	100.00%	

#### Reasons for changes:

The Company's chief products are simulator rides. Because simulator ride projects involve high costs, the sales target in the most recent two years is customers who purchase simulator rides. In 2017, the Company successfully extended its reach into the overseas market. Nearly 10% of the net sales in 2017 are new buyers of the Company's customer orders. The major projects were under construction and the revenues were received according to the percentage of completion.

To increase its market share in the global market, the Company continues to work with international vendors and Taiwanese vendors, actively vie for their cooperation, and devoted to seeking new client base to disperse sources of customer order and maintain robust growth.

(2) Names vendors who accounted for more than 10% of the purchases in the last two years, purchases as a percentage of total purchase, and reasons of change

Unit:	NT\$1	,000
Onn.	111Ψ1	,000

		20	16		2017			
Item	Name	Amount	Percentage of total purchase (%)	Relationship with issuer	Name	Amount	Percentage of total purchase (%)	Relationship with issuer
1	A0000008	95,040	22.76%	None.	A0000419	110,139	24.97%	None.
2	A0000072	46,020	11.02%	None.	A0000012	44,450	10.08%	None.
3	A0000012	45,468	10.89%	None.	A0000008	43,335	9.83%	None.
	Others	231,024	55.33%		Others	243,095	55.12%	
		417,552	100.00%			441,019	100.00%	

#### Reasons for changes:

To develop simulator rides, the Company adequately uses the technical strength, flexibility, and willingness of small and medium enterprises to cooperate. In addition, the Company plans, designs, and collects the various technical and production information of international companies, commissioning contractors to manufacture our products. Furthermore, the Company cooperates with small and medium enterprises to construct the supply chain system of simulator ride facilities. The Company primarily procures six-axis platform, ride carriers, spherical screens, servo valve, and projector and acoustic equipment. Except for when customers designate their preferred suppliers, the Company's suppliers are selected according to their quality, stability, delivery date, and price.

The Company made a total purchase of NT\$110,139 thousand to supplier A0000419, who became the company's largest supplier in 2017. A0000012 is the Company's second largest supplier of the spherical screen manufacturer, from whom the Company made a total purchase of NT\$44,450 thousand in 2017. A000008 is the Company's third largest supplier of steel structures and push carriers from whom we made a total purchase of NT\$43,335 thousand. Overall, the changes in the primary suppliers of the Company in the past two years were based on the project scale and job completion progression. There were no major

abnormalities.

#### 5. Output volume and value during the most recent two years

The Company's primary business involved the R&D and sales of simulator rides. Since 2008 when the Company started the development and selling of simulator ride facilities, these facilities, including their hardware and software systems and automated control system, were designed and developed by the Company. The mechanical body engineering part was commissioned to external contractors, and the Company purchases the final product from the supplier and therefore is not a manufacturing industry. Thus, the Company is not associated with output volume and value.

#### 6. Sales volume and value during most recent two years

Unit: NT\$1,000

· · · · · · · · · · · · · · · · ·								
Year	2016				2017			
Sales volume and value	Domes	stic sales	Exports		Domestic sales		Exports	
Primary products	Quantity	Value	Quantity	Value	Quantity	Value	Quantity	Value
Mobile device software	-		-		-	-	-	
Simulator rides	-	69,314	-	748,795	-	-	-	1,436,045
Others (Note)	-	38,252	-	25,309	-	20,277	-	58,147
Total	-	107,566	-	774,104	-	20,277	-	1,494,192

Note: Others refer to repair and maintenance and income generated sales (gaming machines) and labor affairs

#### Reasons for changes:

The Company's adjustment to its sales strategy to reduce the number of customized software projects accepted. Regarding the simulator ride, the external sales amount increased in 2017 compared with 2016; this is primarily attributed to the successive orders received from the overseas market in 2017.

III. Employee Information in the Past 2 Years to the Date of the Annual Report

Y	ear	End of 2016	End of 2017	Up to March 31, 2018
	Managerial officer	25	20	20
Number of	R&D personnel	97	78	82
employees	General employee	47	46	46
	Total	169	144	148
Average age		34.07	34.07	34.95
Average years of	service (year)	3.10	3.10	3.06
	Ph.D	1.8	2.1	2.0
	Master's	47.9	51.3	52.1
Education	University	43.2	38.2	39.2
distribution (%)	College	5.3	6.3	4.7
	Senior high school	1.8	2.1	2.0

## IV. Environmental protection expenditure information

- (1) The Company primarily engages digital content development and selling of simulator rides, the production of which is entirely outsourced to external contractors. Therefore, the Company is not associated with pollution concerns.
  - 1. According to laws and regulations if it is required to apply for a permit for installing anti-pollution facilities, or permit of pollution drainage, or to pay anti-pollution fees, or to organize and set up an exclusively responsible unit/office for environmental issues, the description of the status of such applications, payment or establishment shall be made: Not applicable.
  - 2. Setting forth the company's investment in the major anti-pollution facilities, the use purpose of such facilities and the possible effects to be produced: None.
  - 3. Describe the process undertaken by the company on environmental pollution improvement for the most recent 2 fiscal years and up to the publishing date of the annual report. If there had been any pollution dispute, its handling process shall also be described: None.

- 4. Describe the loss (including damage compensations paid) suffered by the company due to environmental pollution incidents occurred in the most recent 2 fiscal years and up to the annual report publishing date, the total penalty/fine amount, as well as disclosing its future preventive policies (including improvement measures) and possible expenses to be incurred (including possible loss if no preventive measures are taken, and the penalties and estimated damage compensation amount; if reasonable estimation cannot be made, explanation on the facts why it cannot be made shall be stated): None.
- 5. Explain the current condition of pollution and the impact of its improvement to the profits, competitive position and capital expenditures of the company, as well as the projected major environment-related capital expenses to be made for the coming 2 fiscal years: None.
- (2) The 2<sup>nd</sup> stage of R&D and experience center was completed in 2016 and awared the green building certificate issued by Ministry of the Interior (Certification No. GB-BC-01-00164 on 105.12.16) The related green power arrangement is explained as followings:
- 1.Installation of solar power-Using the roof space to install solar electric power generation can output electricity without any pollution, noise and danger; Besides, the solar panels are able to beautify the roof, resist the irradiation of sun, and reduce indoor temperature in summer for energy saving and carbon reduction
- 2. Installation of central air-conditioning control system-The air-conditioning is operated by the central air-conditioning control system. It can monitor the situation of all air-conditionings for avoiding unnecessary waste
- 3. Installation of all heat exchangers-All heat exchangers, as a part of the central air-conditioning control system, it achieves increasing the air convection, improving indoor air quality(reduce CO2 concentration), decreasing the electricity fee and energy loss made by air exchange
- 4. Build up rain storage and recycle irrigation systems-We recycle rain and

store it after filtering, in order to irrigate the plants. In this way, we can reuse the resource and cut down the waste of water resource

- 5.Use LED lightening system-All of office area and the test area of factory building are equipped with LED lighting. Additionally, we have the switch schedule to every illumination area for energy saving and carbon reduction
- 6.Set up indoor air quality supervisory system-We regularly supervise the indoor pollutants, and ensure air quality with the current National and International Standards.
- (3) Brogent technologies INC. is an executive and administrative office instead of manufacturing industry in Kaohsiung Software Park. We are willing to be coordinate with the government policy to promote every energy saving measures
- (4) We make effort to develop every energy saving measures aggressively. We take measures to use the office supplies with energy saving mark, increase the usage rate by managing the classification of waste, and strengthen indoor greening to improve air quality
- (5) Brogent technologies INC. belongs to cultural and creative industry and our producs are mostly made by subcontractors. We enact the safe policy and irregularly execute the training of labor safety. Our secuity system and environment maintenance are both responsible by the professional subcontractors. All of the fire equipments are regurly maintained and declared by the related departments; In addition, the access control is restricted by the identification card. For safety, everyone has to swipe the identification card to get in each entrance.

#### V. Labor Relations

1. Set forth all employee benefits, continuing education, training, retirement systems, and the status of their implementation, as well as the status of agreements between labor and management, and all measures aimed at preserving the rights and interests of employees:

#### (1) Employee welfare measures and implementation status

The Company offers the following welfare to its employees: labor and health insurance, employee group insurance, business travel accident insurance, employee health examination, holiday bonus, year-end bonus, employee stock option bonus, and allowances for marriage, bereavement, and maternity as well as year-end party.

In addition, the Company has also set up an Employee Welfare Committee that handles employees' various welfare affairs, including employee marriage, funeral, sick leave, and maternal leave subsidies, annual employee travel benefit, three-festival bonuses (Dragon Boat Festival, Moon Festival, and Chinese New Year), birthday bonus, seasonal gatherings and family days.

#### (2) Employee continuing education, training, and status of their implementation

To enhance employee quality and their work efficiency and quality, the Company requires all its new recruits to receive immediate training and guidance on their job content. During their period of employment, employees must regularly undergo professional training, both internal and external, on employee job duties. Internal training courses entail exchanging internal professional technologies and improving employee productivity; external courses depend on company requirements. Employees may be dispatched to attend external seminars and courses. Thus, the Company's employees are provided with opportunities to receive professional training. Actual training attendance is registered and managed with the hope of fostering professional talent and effectively nurture and utilize talent.

#### (3) Employee pension system and status of implementation

The Company regulates employee pension system according to the Labor Standard Act, formulates Employee Retirement Regulation, and establishes labor pension account with the Central Trust of China to which a labor pension reserve equivalent to 10% of employees' monthly salary is contributed. As of July 1, 2005, when the new labor pension system was implemented by the government, the Company asks its employees whether they wish to adopt the new or old labor

pension systems. Employees who prefer the new pension system shall have 6% of their monthly salary contributed to their personal pension account and shall retain their seniority status as required by the Labor Standard Act, to ensure their living needs after they retire. No employees have retired since the Company's establishment.

#### (4) Labor negotiations

The Company is subject to the Labor Standard Act, operating its business in accordance with the Labor Standard Act. Generally, the Company emphasizes the importance of employee welfares and communication with its employees; therefore, it has maintained a harmonious relation with its employees. In addition, to maintain positive labor relation, the Company attaches increased importance on employee opinions, which can be communicated by the employees via email. Since its establishment, the Company has not been involved in labor disputes. However, the Company will still strengthen its labor communication protocols and endeavor to formulate effective welfare measures for its employees so that a more harmonious labor relationship can be sustained to prevent any possibilities of labor disputes from occurring.

#### (5) Measures for protecting employee rights and interests

The Company has a complete document management system that specifies various management regulations, employee rights and obligations and their welfares, to protect employee rights and interests.

## (6) Preventive measures taken to ensure a safe working environment and maintain employees' personal safety:

The Company hires designated personnel to plant flowers and trees in vacant spaces surrounding the Company. By applying the practice of landscape greening, the Company creates a comfortable, safe working environment and plans an effective parking space. The Company constructs a safe, healthy working environment and regularly provides employee health examination to maintain employee physical and mental health. In addition, a Labor Safety and Health Committee is established to engage in promotion efforts for environmental protection and labor safety and health. The Company also offers employee safety and health training programs to help employees enhance their health and safety related knowledge and skills.

2. Describe the loss suffered by the company due to labor disputes occurring in the most recent 2 fiscal years and up to the annual report publishing date, and disclose the estimated amount expected to be incurred for the present and future as well as the preventive measures:

The Company maintains a harmonious relationship with its employees. There were no losses incurred from incidences of labor disputes during the most recent 2 years up to the publishing date of the annual report. The Company upholds the principle of maintaining a reciprocal relationship and sharing profits with its employees. There is minimum likelihood of losses due to labor disputes occurring in the future.

## VI. Important contracts

Nature of	Contracting parties	Date of contract start	Content	Restriction	
contract		and end		clauses	
	China Company CHN0014	2017.12.06~May terminate the contract according to agreement	Simulator rides	Exclusivity for designated area	
	China Company	2017.08.28~May terminate the contract according to agreement	Simulator rides	N.	
6.1	CHN0015	2017.12.25~May terminate the contract according to agreement	Simulator rides	None.	
Sales	Australia Company AUS0001	2017.12.21~May terminate the contract according to agreement	Simulator rides	None.	
	Malaysia Company MYS0001	2017.09.13~May terminate the contract according to agreement	Simulator rides	None.	
	Mexico Company MEX0001	2017.11.20~May terminate the contract according to agreement	Simulator rides	None.	
Land Rental	Export Processing  Zone Administration,  MOEA	2012.3.14 - 2032.3.13	Renting of Kaohsiung Software Park Land	None.	
Loan	Taiwan Cooperative Bank	2016.04.11 - 2031.10.13	Long-term collateral-based loan application	None.	

## **VI. Financial Overview**

- 1. Condensed balance sheets and statement of income (2013 2017)
- (1) Condensed balance sheets
  - 1. Condensed balance sheets- International Financial Reporting Standards (IFRS)- Consolidated

Unit: NT\$1,000

Y	'ear			ormation: FY2 Jote 1)	2013 - FY201	7	As of March 31,
Item		2013	2014	2015	2016	2017	2018 (Note 3)
Current assets		-	-	2,341,930	2,238,894	2,203,637	-
Property, plant equipment	and	-	-	557,047	804,714	951,441	-
Intangible asset	ts	1	1	13,987	149,155	120,157	-
Other assets		1	1	235,074	98,081	199,667	-
Total Assets		-	-	3,148,038	3,290,844	3,474,902	-
Current	Basic	-	-	566,592	307,270	313,143	-
liabilities	Diluted	-	-	547,321	290,894	(Note 2)	-
Non-current lia	bilities	-	-	88,140	336,388	356,039	-
Total liabilities	Basic	-	-	654,732	643,658	669,182	-
Total habilities	Diluted	-	-	635,461	627,282	(Note 2)	-
Equity attributation owners of parent		-	-	2,444,938	2,594,050	2,746,998	-
Share capital		-	-	446,780	446,780	446,780	-
Capital reserve		-	-	2,043,087	2,052,669	2,053,485	-
Retained	Basic	-	-	220,459	211,682	366,258	-
earnings	Diluted	-	-	109,849	90,937	(Note 2)	-
Other interests		-	-	684	(1,605)	(4,049)	-
Treasury stock		-	-	266,072	115,476	(115,476)	-
Non-controlling interests	g	-	-	48,368	53,136	58,722	-
Total	Basic	-	-	2,493,306	2,647,186	2,805,720	-
shareholders' equity	Diluted	-	-	2,382,696	2,526,441	(Note 2)	-

Note 1: Starting from 2015, the Company has consolidated financial reports.

Note 2: The 2017 proposal of surplus distribution has not been resolved in the shareholders' meeting.

Note 3: The year to date March 31. 2018 financial results has not yet been reviewed by a CPA.

# 2. Condensed balance sheets- International Financial Reporting Standards (IFRS)- Individual

Unit: NT\$1,000

Y	Zear	I	17	As of March 31,			
Item		2013	2014	Tote 1) 2015	2016	2017	2018 (Note 3)
Current assets		717,863	1,046,900	1,967,995	1,939,408	1,881,423	-
Property, plant equipment	and	161,607	310,698	551,001	617,103	704,900	-
Intangible asset	ts	3,284	6,086	13,934	146,666	117,987	-
Other assets		105,798	53,163	594,044	437,806	543,585	-
Total Assets		988,552	1,416,847	3,126,974	3,140,983	3,247,895	-
Current	Basic	192,503	208,712	593,896	322,545	289,921	-
liabilities	Diluted	192,503	288,072	577,625	306,169	(Note 2)	
Non-current liabilities		329,297	180,165	88,140	224,388	210,976	-
T. ( 1.1' 1.1''	Basic	521,800	388,877	682,036	546,933	500,897	-
Total liabilities	Diluted	521,800	468,237	665,765	530,557	(Note 2)	
Equity attributa owners of pare		466,752	1,027,970	2,444,938	2,594,050	2,746,998	-
Share capital		267,277	341,294	446,780	446,780	446,780	-
Capital reserve	:	188,618	459,496	2,043,087	2,052,669	2,053,485	-
Retained	Basic	3,434	227,180	220,459	211,682	366,258	-
earnings	Diluted	3,434	147,820	109,849	90,937	(Note 2)	
Other interests	•	-	-	684	(1,605)	(4,049)	-
Treasury stock		-	-	266,072	115,476	(115,476)	-
Non-controlling interests		-	-	-	-	-	-
Total	Basic	466,752	1,027,970	2,444,938	2,594,050	2,746,998	-
shareholders' equity	Diluted	466,752	948,610	2,334,328			-

Note 1: The 2013 - 2017 financial reports have been certified by the CPA.

Note 2: The 2017 proposal of surplus distribution has not been resolved in the shareholders' meeting.

Note 3: The company does not have individual financial report as of March 31, 2018.

## (2) Condensed statements of income

## 1. Condensed statements of income- International Financial Reporting Standards (IFRS)-Consolidated (Note 1)

Unit: NT\$1,000

Year	Finan	cial informati	on: FY2013 -	FY2017 (No	ote 2)	As of March 31,
Item	2013	2014	2015	2016	2017	2018 (Note 3)
Sales revenue	-	ı	705,424	881,670	1,514,469	-
Gross profit	-	-	333,961	444,937	725,335	-
Operating income (loss)	-	1	130,412	108,508	340,734	-
Non-operating income and expense	-	-	21,815	21,076	(13,171)	-
Net income (loss) before tax			152,227	129,584	327,563	
Continuing operations Net income	-	-	119,769	106,112	271,181	-
Profit and loss of discontinuing operations	-	-	-	-	_	-
Net income (loss)	-	-	119,769	106,112	271,181	-
Other comprehensive income (net income)	-	-	619	(1,810)	(2,928)	-
Total comprehensive income	-	-	120,388	104,302	268,253	-
Net income belongs to the parent company	-	-	112,384	101,354	265,670	-
Net income belongs to non-controlling interests	-	-	7,385	4,758	5,511	-
Total comprehensive income belongs to the parent company	-	-	113,003	99,544	262,742	-
Total comprehensive income belongs to the non-controlling interests	-	-	7,385	4,758	5,511	-
Earnings per share	-	-	2.57	2.30	6.00	-

Note 1: Starting from 2015, the Company has consolidated financial reports..

Note 2: The 2015-2017 consolidate financial results has been verified by a CPA.

Note 3: The year to date March 31. 2018 financial results has not yet been reviewed by a CPA.

# 2. Condensed statements of income- International Financial Reporting Standards (IFRS)-Individual

Unit: NT\$1,000

Year	Financ	rial informati	on: FY2013	- FY2017 (N	lote 1)	As of March 31,
Item	2013	2014	2015	2016	2017	2018 (Note 2)
Sales revenue	333,559	829,511	690,617	865,220	1,202,199	-
Gross profit	140,655	426,915	304,396	390,441	540,111	-
Operating income (loss)	2,134	231,250	110,586	110,972	219,061	-
Non-operating income and expense	2,863	38,492	30,730	10,463	81,036	1
Net income (loss) before tax	4,997	269,742	141,316	121,435	300,097	1
Continuing operations Net income	(5,982)	224,432	112,384	101,354	265,670	-
Profit and loss of discontinuing operations	-	-	-	1	-	-
Net income (loss)	(5,982)	224,432	112,384	101,354	265,670	-
Other comprehensive income	41	(686)	619	(1,810)	(2,928)	-
(net income) Total comprehensive income	(5,941)	223,746	113,003	99,544	262,742	-
Net income belongs to the parent company	(5,982)	224,432	112,384	101,354	265,670	-
Net income belongs to non-controlling interests	-	-	-	-	-	-
Total comprehensive income belongs to the parent company	(5,941)	223,746	113,003	99,544	262,742	-
Total comprehensive income belongs to the non-controlling interests	-	-	-	-	-	-
Earnings per share	(0.22)	6.83	2.57	2.30	6.00	-

Note 1: The 2013 - 2017 financial reports have been certified by the CPA.

Note 2: The company does not have individual financial report as of March 31, 2018.

## 3. The 2013 - 2017 Names of auditors and audit opinions

Year	Name of accounting firm	CPA	Audit opinion
2013	Grant Thornton Taiwan	Yi-Shun Chang, Yu-Chieh Lo	Unqualified opinion
2014	Grant Thornton Taiwan	Yi-Shun Chang, Yu-Chieh Lo	Unqualified opinion
2015	Grant Thornton Taiwan	Yi-Shun Chang, Yu-Chieh Lo	Unqualified opinion
2016	Grant Thornton Taiwan	Yi-Shun Chang, Yu-Chieh Lo	Unqualified opinion
2017	Grant Thornton Taiwan	Yu-Chieh Lo HuiPing Liu	Unqualified Opionoin (Emphasis of Matter or Other Matters)

## 2. Financial Analysis

- (1) Financial analysis (2013 2017)
  - 1. Financial Analysis International Financial Reporting Standards (IFRSs)-Consolidated(Note 1)

	Year (Note 1)		Financial analysis (2013 - 2017) (Note2)				As of March
Item (Note	:3)	2013	2014	2015	2016	2017	31, 2018 (Note 3)
Financial	Debt-to-assets ratio	-	-	20.80	19.56	19.26	-
structure (%)	Long-term fund to property, plant and equipment (fixed assets) ratio	-	-	463.42	370.76	332.31	-
	Current ratio	-	-	413.34	728.64	703.72	-
Solvency (%)	Quick ratio	-	-	361.30	537.88	451.84	-
· /	Times interest earned	-	-	31,358.11	2,615.71	5351.09	-
	Receivables turnover ratio (times)	-	-	4.05	3.29	5.37	-
	Average days of collection	-	-	90.12	110.94	67.97	-
	Inventory turnover ratio (times) (Note 2)	-	-	-	-	-	-
Operating ability	Payables turnover ratio (times)	-	-	3.74	3.52	7.33	-
авшцу	Average days of sales	-	-	-	-	-	-
	Property, plant and equipment (fixed assets) turnover ratio (times)	-	-	1.36	1.10	1.72	-
	Total assets turnover ratio (times)	-	-	0.23	0.28	0.45	-
	Return on assets (%)		-	3.89	3.45	8.17	1
	Return on equity (%)	-	-	4.82	4.08	9.95	-
Profitability	Paid-in capital to income before tax (%) (Note 8)	ı	-	34.07	29.00	73.32	-
	Net profit margin (%)	-	-	16.98	12.04	17.91	-
	Earnings per share (NT\$)	-	-	2.57	2.3	6.00	-
	Cash flow ratio (%)	-	-	(52.84)	(44.9)	55.05	-
	Cash flow adequacy ratio (%)	-	-	24.42	23.47	11.59	-
	Cash reinvestment ratio (%)	1	-	(14.91)	(8.74)	2.00	-
Leverage	Operating leverage	-	-	1.27	1.75	1.29	-
Leverage	Financial leverage	-	-	1.00	1.05	1.02	-

Reasons for changes in financial ratios in the most recent 2 years. (Can be left blank of the increase or decrease is less than 20%)

<sup>1.</sup> Solvency, operating ability and profitability were improved maily because of the growth of 2017 revenue.

<sup>2.</sup> Cash flow ratio increased by the net cash generated from operating activities in 2017.

Note 1: Starting from 2015, the Company has consolidated financial reports..

Note 2: The 2015-2017 consolidate financial results has been verified by a CPA.

Note 3: The year to date March 31. 2018 financial results has not yet been reviewed by a CPA.

# 2. Financial Analysis - International Financial Reporting Standards (IFRSs)-Individual(Note 1)

	Year (Note 1)	Financial analysis (2012 - 2016)					
Item (Note 3)		2013	2014	2015	2016	2017	31, 2018 (Note 3)
Financial	Debt-to-assets ratio	52.78	27.45	21.81	17.41	15.42	-
structure (%)	Long-term fund to property, plant and equipment (fixed assets) ratio	492.58	386.42	459.72	456.72	419.63	-
	Current ratio	372.91	501.60	331.37	601.28	648.94	-
Solvency (%)	Quick ratio	342.50	445.08	280.17	509.64	563.3	-
(/0)	Times interest earned	1.96	85.32	29,117.66	4202.53	8020.22	-
	Receivables turnover ratio (times)	4.08	5.46	4.03	2.78	3.22	-
	Average days of collection	89.46	66.8	90.57	32.37	27.95	ı
	Inventory turnover ratio (times) (Note 2)	-	-	-	-	-	-
Operating	Payables turnover ratio (times)	9.46	7.37	3.55	3.09	4.17	-
ability	Average days of sales	-	_	-	-	_	-
	Property, plant and equipment (fixed assets) turnover ratio (times)	2.08	3.51	1.33	1.48	1.82	-
	Total assets turnover ratio (times)	0.43	0.69	0.22	0.28	37.63	ı
	Return on assets (%)	(0.21)	18.88	3.66	3.31	8.42	-
	Return on equity (%)	(1.32)	30.03	4.60	4.02	9.95	1
Profitability	Paid-in capital to income before tax (%) (Note 8)	1.87	80.09	31.63	27.18	67.17	-
	Net profit margin (%)	(1.79)	27.06	16.27	11.71	22.1	ı
	Earnings per share (NT\$)	(0.22)	6.83	2.57	2.30	6.00	ı
Cash flows	Cash flow ratio (%)	53.14	28.21	(50.73)	(7.61)	11.83	-
	Cash flow adequacy ratio (%)	15.2	(25.39)	25.92	15.78	16.15	-
	Cash reinvestment ratio (%)	9.69	4.79	(17.96)	(5.80)	(3.1)	-
Leverage	Operating leverage	11.47	1.12	1.37	1.66	1.41	-
Levelage	Financial leverage	(0.69)	1.01	1.00	1.03	1.02	-

Reasons for changes in financial ratios in the most recent 2 years. (Can be left blank of the increase or decrease is less than 20%)

- 1. Solvency, operating ability and profitability were improved maily because of the growth of 2017 revenue.
- 2. Cash flow ratio increased by the net cash generated from operating activities in 2017.
- Note 1: The 2013-2017 Financial Reports of the Company have been reviewed by the CPA.
- Note 2: The Company primarily focuses on the R&D and design of simulator rides by using its design, R&D, and system integration capabilities as well as the hardware equipment of outsourced vendors. Because the Company's core value is its design, R&D, and system integration capabilities, its business characteristic differs from general manufacturing industries in that the Company manufactures and sells physical products. Therefore, inventory turnover ratio is not calculated.
- Note 3: The company does not have individual financial report as of March 31, 2018

Note 4: The following calculation formulas shall be displayed at the end of the tables of the annual report.

#### 1. Financial structure

- (1) Debt-to-asset ratio = total liabilities / total assets.
- (2) Long-term fund to property, plant and equipment ratio = (total equity + non-current liabilities) / net property, plant and equipment.

#### 2. Solvency

- (1) Current ratio = current assets / current liabilities.
- (2) Quick ratio = (current assets inventory prepaid expense) / current liabilities.
- (3) Times interest earned = net income before income tax and interest expense / current interest expense.

#### 3. Operating ability

- (1) Receivable (including accounts receivable and business-related notes receivable) turnover ratio = net operating revenue / average balance of receivable of the period (including accounts receivable and business-related notes receivable).
- (2) Average days of collection = 365 / receivables turnover ratio.
- (3) Inventory turnover ratio = cost of goods sold / average amount of inventory.
- (4) Payable (including accounts payable and business-related notes payable) turnover ratio = cost of goods sold / average balance of payable of the period (including accounts payable and business-related notes payable).
- (5) Average days of sales = 365 / inventory turnover ratio.
- (6) Property, plant and equipment turnover ratio = net sales / net average property, plant and equipment.
- (7) Total assets turnover ratio = net sales / total average assets.

#### 4. Profitability

- (1) Return on assets = [net income + interest expense (1 tax rate)] / average total assets.
- (2) Return on equity = after-tax profit /total average equity.
- (3) Net profit margin = net income / net sales.
- (4) Earnings per share = (income attributable to owners of parent dividend to preferred stock) / weighted average of shares issued. (Note 4)

#### 5. Cash flows

- (1) Cash flow ratio = new cash flows from operating activities / current liabilities.
- (2) Cash flow adequacy ratio = net cash flows from operating activities in the past five years / (capital expenditure + increase in inventory + cash dividend) in the past five years.
- (3) Cash reinvestment ratio = (net cash flows from operating activities cash dividend) / (gross margin of property, plant and equipment + long-term investment + other non-current assets + working capital). (Note 5)

#### 6. Leverage:

- (1) Operating leverage = (net operating income variable operating cost and expenses) / operating income (Note 6).
- (2) Financial leverage = operating income / (operating income interest expense).

Note 5: Precautions shall be taken when measuring the aforementioned earnings per share:

- 1. Based on the weighted average number of ordinary shares, rather than on the year-end number of issued shares.
- 2. Weighted average number of shares shall be based on the flow period during capital increase or treasury stock transactions.
- 3. For earnings transfer or capital reserve transfer, annual and semiannual earnings per share shall be tracked and adjusted according to the proportion of capital increase without considering the

issuance period when capital increased.

- 4. If the preferred stocks are nonconvertible cumulative preferred stocks, the annual stock dividend (issued or not issued) shall exclude after-tax income or include after-tax loss. If the preferred stocks are noncumulative, then when there is after-tax income, preferred stocks shall exclude after-tax income, and no adjustment to preferred stocks is required when there are losses.
- Note 6: The following precautions shall be taken when measuring cash flow:
  - 1. Net cash flow of business activities refer to the net cash inflow in the company's business activity.
  - 2. Capital expenditure refers to the cash outflow for annual capital investments.
  - 3. Increase in inventory is calculated only when the balance at the end of a period exceeds the balance at the initial period; if the year-end inventory is reduced, then it shall be zeroed.
  - 4. Cash dividend includes the cash dividend from holding ordinary and preferred stocks.
  - 5. Gross property, plant, and equipment refer to the total property, plant, and equipment values before cumulative depreciation.
- Note 7: Issuer shall categorize operating costs and expenditures into fixed or variable costs and expenditures according to their characteristics; when costs and expenditures are estimated or subjectively determined, their rationality and consistency shall be ensured.
- Note 8: When company stocks have no face value or the face value per share is not NT\$10, face value to paid-in capital shall be calculated according to the equity ratio that is based on the balance sheets of the owner of the parent.

3. Supervisor Review Report Refer to Appendix 2.

## 4. Financial Report and CPA Review Report Refer to Appendix 3.

- 5. Individual financial report reviewed by CPA

  Refer to Appendix 3 of the company's Chinese version 2017 annual report.
- 6. Financial difficulties and corporate events encountered by the Company and affiliates in the past two years and up to the date of report that have material impact on the financial status of the Company: None.

# VII. Precautions of Review and Analysis of Financial Status and Business Performance

### 1. Financial status

## (1) Consolidated

Unit: NT\$1,000

Year	2016	2016 2017		on
Item	2016 2017		Amount	%
Current assets	2,238,894	2,203,637	(35,257)	(1.57)
Property, plant and equipment	804,714	951,441	146,727	18.23
Other assets	247,236	319,824	72,588	29.36
Total Assets	3,290,844	3,474,902	184,058	5.59
Current liabilities	307,270	313,143	5,873	1.91
Non-current liabilities	336,388	356,039	19,651	5.80
Total liabilities	643,658	669,182	25,524	3.97
Share capital	446,780	446,780	1	-
Capital reserve	2,052,669	2,053,485	816	0.04
Undistributed earnings	211,682	366,258	154,576	73.02
Total shareholders' equity	2,647,186	2,805,720	158,534	5.99

Analysis and explanation of changes:

## (2) Induvidual

Unit: NT\$1,000

Year	2016	2017	Variati	on
Item	2010 2017		Amount	%
Current assets	1,939,408	1,881,423	(57,985)	(2.99)
Property, plant and equipment	617,103	704,900	87,797	14.23
Other assets	584,472	661,572	77,100	13.19
Total Assets	3,140,983	3,247,895	106,912	3.40
Current liabilities	322,545	289,921	(32,624)	(10.11)
Non-current liabilities	224,388	210,976	(13,412)	(5.98)
Total liabilities	546,933	500,897	(46,036)	(8.42)
Share capital	446,780	446,780	1	-
Capital reserve	2,052,669	2,053,485	816	0.04
Undistributed earnings	211,682	366,258	154,576	73.02
Total shareholders' equity	2,594,050	2,746,998	152,948	5.90

Analysis and explanation of changes:

<sup>(1)</sup> Increase in other assets in 2017 was attributed to the reclassifying the current assets.

<sup>(2)</sup> Increase in undistributed earings in 2017 was because of the revenue growth.

<sup>(1)</sup> Increase in undistributed earings in 2017 was because of the revenue growth.

## 2. Financial performance

## (1) Comparative analysis of business performance- Consolidate

Unit: NT\$1,000

Year Item	2016	2017	Change (amount)	Variation as a percentage (%)
Sales revenue	881,670	1,514,469	632,799	71.77
Less: Returns and Allowances	-	-	-	-
Net revenue	881,670	1,514,469	632,799	71.77
Operating cost	436,733	789,135	352,402	80.69
Gross profit	444,937	725,335	280,398	63.02
Operating expenses	336,429	384,601	48,172	14.32
Operating income	108,508	340,734	232,226	214.02
Non-operating income and gain	34,029	45,881	11,852	34.83
Non-operating expense and loss	12,953	(59,052)	46,099	355.89
Income (loss) before tax	129,584	327,563	197,979	152.78
Income tax benefits (expenses)	(23,472)	(56,382)	32,910	140.21
Net profit (loss)	106,112	271,181	165,069	155.56

Analysis and explanation of changes:

## (2) Comparative analysis of business performance- Individual

Unit: NT\$1,000

Year Item	2016	2017	Change (amount)	Variation as a percentage (%)
Sales revenue	865,220	1,202,199	336,979	38.95
Less: Returns and Allowances	-	-	-	_
Net revenue	865,220	1,202,199	336,979	38.95
Operating cost	474,779	662,088	187,309	39.45
Gross profit	395,515	540,111	144,596	36.56
Operating expenses	284,543	321,050	36,507	12.83
Operating income	110,972	219,061	108,089	97.40
Non-operating income and gain	34,513	131,941	97,428	282.29
Non-operating expense and loss	24,050	50 <i>,</i> 905	26,855	111.64
Income (loss) before tax	121,435	300,097	178,662	147.12
Income tax benefits (expenses)	(20,081)	(34,427)	14,346	71.44
Net profit (loss)	101,354	265,670	164,316	162.12

Analysis and explanation of changes:

- (1) Increase in net revenue, operating cost, gross profit and operating expenses is due to the growth of the company's business in 2017.
- (2) Non-operating expense and loss is caused by the recognition of loss on financial assets at fair value through profit or loss
- (3) Increase in income tax expense was caused by reasons mentioned above.

<sup>(1)</sup> Increase in net revenue, gross profit is due to the growth of the copany's business in 2017.

### (3) Expected Sales Volume and Criteria

On the basis of current industrial environment and future market supply and demand, as well as information relevant to R&D schedule and business development, the Company expects its business to growth steadily in 2018.

#### 3. Cash flows

### (1) Analysis on the cash flow changes - Consolidated

Unit: NT\$1,000

Item	2016	2017	Changes (increase/decrease)
Net cash inflow (outflow) from operating activities	(171,326)	172,390	343,716
Net cash inflow (outflow) from investing activities	(133,529)	165,023	298,552
Net cash inflow (outflow) from financing activities	86,699	(106,572)	(193,271)

Analysis and explanation of changes:

## (2) Analysis on the cash flow changes - Individual

Unit: NT\$1,000

Item	2016	2017	Changes (increase/decrease)
Net cash inflow (outflow) from operating activities	(51,514)	34,291	85,805
Net cash inflow (outflow) from investing activities	82,995	242,388	159,393
Net cash inflow (outflow) from financing activities	(51,270)	(128,259)	(76,989)

Analysis on the cash flow changes of in these two years:

## (3) Improvement plan for inadequate liquidity: None.

## (4) Cash flow analysis for the coming year

Unit: NT\$1,000

Cash balance,	Expected cash flow from	Expected cash flow from	Expected cash	Remedial measures	for expected cash deficit
beginning	operating activities	investment and financing activities	surplus (deficit) + -	Investment plan	Financing plan
710,647	200,000	(423,992)	486,655		

<sup>(1)</sup> Expected cash flow from operating activities: Cash inflow will be attribute to net income and the change of related assets and liabilities.

<sup>(1)</sup> In 2017, net business cash intflow increased primarily because of the change of net income and related assets and liabilities.

<sup>(2)</sup>In 2017, net investment cash inflow increased primarily because of Acquisition of held-to-maturity financial assets.

<sup>(3)</sup> In 2017, the net financing cash outflow increased because of cash dividends paid.

<sup>(1)</sup> In 2017, net business cash intflow increased primarily because of net income and the change of related assets and liabilities.

<sup>(2)</sup>In 2017, net investment cash intflow increased primarily because of Acquisition of held-to-maturity financial assets, acquisition of investments accounted for using equity method, and the construction of the Phase 2 R&D Testing and Experience Center.

<sup>(3)</sup> In 2017, the net financing cash outflow increased because of cash dividends paid.

<sup>(2)</sup> Expected cash flow from investment and financing activities: Cash inflow will be attribute to share of the profit of subsidiaries and associates and interest earned.

<sup>(3)</sup> Remedial measures for expected cash deficit: None

### 4. Effect of major capital spending on financial position and business operation

#### (1) Major capital spending and sources of funds

				Unit	:: NT\$1,000
Project	Actual or expected source	Actual or estimated	Total funding need	Actual or expected status of spending	
	of funds	completion date		2016	2017
Business office	Market fund-raising	106.11	940,000	418,063	-

#### (2) Anticipated benefit

- (1) Enhance R&D testing capacity to increase corporate competitiveness
- (2) Integrate office and plant to raise operational efficiency
- (3) Improve working environment to increase employee commitment

## 5. Investment policy in the past year, profit/loss analysis, improvement plan, and investment plan for the coming year

#### (1) Investment transfer policy

The Company currently focuses its investment transfer policy on business investment related targets and does not invest in other businesses. Related executing department handles affairs according to the Investment Circulation regulations of its internal control system and Procedure for Processing the Acquisition and Disposal of Assets, both of which have been reviewed and approved by the Board of Directors.

#### (2) Reasons for investment profit or loss in recent years

In accordance with the Company's business expansion and future development, Brogent's subsidiaries were set up in 2015 and 2016 for different purposes listed as below:

Investee Company	Business Scope
Brogent Mechanical Inc.	Manufacture and sales of the simulator rides and its key components
Brogent Creative Inc.	Development and sales of the peripheral products of simulator rides
Brogent Global Inc.	Development and management business of self-operated outlets
Brogent Hong Kong Limited	Reinvestment and trading business
Brogent Rides (Shanghai) Limited	Import and export business
Brogent Creative (Shanghai) Limited	Development and management business of self-operated outlets
Brogent Japan Entertainment Joint-Stock Corporation	Management business and development and sales of the peripheral products of simulator rides in Japan

In 2017, the Company's Operational Highlights of Subsidiaries, please item VIII. Important Notices (2) Operational Highlights of Subsidiaries.

#### (3) Investment plan for the next year

The Company will review and evaluate our investment plant from a long-term strategic perspective to strengthen the channel-content management strategy and continue to strengthen our global competitiveness.

#### 6. Analysis of risks in recent years up to the publishing date of the annual report

- (1) Impact of interest rate and exchange rate changes and inflation on Company's profit and response measures:
- (A) Impact of interest rate on Company's profit and response measures

The Company uses its funds conservatively and steadily; the operation-generated funds are stored as time deposits and current deposits. The interests earned in 2016 and 2017 were respectively NT\$7,836 thousand and 7,216 thousand. The bank loan interest expenses were respectively NT\$5,151thousand and NT\$6,238 thousand. The interest earned and ratio of expenditure as a percentage of operating income and net income before tax was low. Because the Company is increasing its business scale and building the R&D Testing and Experience Center, it is expected that the Company will need more loans in NTD. The Company will remain vigilant at changes in the banks' interest rate and maintain a good relationship with its cooperating banks so that the Company can acquire preferential interest rate to reduce the effects of interest rate variations on the Company operation.

(B) During recent years up to the annual report publishing date, the effects of exchange rate variations on the Company's profit and its future response measures

The business focus of the Company is mobile device software and simulator rides; the downstream customers are major foreign and domestic cellphone manufacturers as well as developers of theme parks. Our mobile device software is priced in USD, and the simulator rides are priced in either NTD or foreign currency depending on the region of sale. Therefore, foreign currency assets are generated. The net foreign exchange gain was NT\$(NT\$6,841) thousand accounting for (0.78%) and (5.28%) of the operating income and net profit margin before tax of 2016; he net foreign exchange gain was (NT\$46,404) thousand accounting for (3.06%) and (14.17%) of the operating income and net profit margin before tax of 2017. Because exchange rate changes influence the profits of the Company, the Company's management authorities pay close attention to the exchange rate trends and reinforce the management of risks in exchange rate fluctuations. The corresponding measures adopted are as follows:

①Because of the gradual increase in export sales, the Company attempts to mitigate the effects of

exchange rate changes by setting up a foreign currency savings account to manage foreign currencies. The Company assigns designated personnel from the finance department to sell excess foreign currencies under optimal conditions according to the daily foreign currency balance and monthly fund estimates, to reduce the impact of exchange rate changes on the profit.

②When giving quotes to foreign customers, the business department considers the effects of exchange rate variations on product prices and refers to the prices adjusted according to the changing exchange rates, or negotiates a new price in NTD with the customer, thereby mitigating the effects of exchange rate variations on the profit of the Company.

③Our finance department personnel maintains a close contact with the foreign exchange departments of frequent interacting banks to adequately acquire market information and use such information to forecast the long- and short-term trends of the exchange rage and sell or buy in foreign currencies in a timely manner. Thus, the effects of exchange rate variations on the profitability of the Company can be reduced.

The At the appropriate timing, the Company will have its finance department personnel to review the changes in the foreign exchange market and consider foreign exchange fund requirements and balances to determine whether hedging derivative financial instrument operating strategies should be used in accordance with the Procedure for Processing the Acquisition and Disposal of Assets, such as buying forwards in advance to avert exchange rate risks, thereby minimizing the effects of exchange rate variations on the profit of the Company.

- (C) During recent years up to the annual report publishing date, the effects of inflation on the Company's profit and its future response measures:
  - The Company profits have not experienced material influence from inflation; it is predicted that such effect remains limited on the Company's profits. The Company will continue to monitor the inflation situation and adequately adjust its product prices accordingly.
- (2) Policies of engaging in high-risk, high-leverage investments, lending to others, providing endorsement and guarantee, and derivatives transactions, profit/loss analysis, and future response measures:
  - (A) The Company has always focused on its main business activities and upheld the practical principle of managing a business. Our financial policy is based on the principle of robustness and conservativeness, and thus the Company does not engage in high-risk, high-leveraging investment as well as derivative instrument transactions.
  - (B) From 2016 to 2017 and up to the annual report publishing date, the Company has not engaged in providing endorsement and guarantee, lending to others, and derivatives transactions. If such

engagements are required in the future, it shall be executed in accordance with the "Operating Procedure for Endorsements and Guarantees," "Operating Procedure for Fund Lending," and "Procedure for Acquisition or Disposal of Assets" and relevant transaction information shall be announced in accordance with laws and regulations.

#### (3) Future R&D projects and estimated R&D expenditure:

To continuously enhance the Company's competitiveness, the Company has always actively invested in R&D efforts. In 2016 and 2017, it has expended a total of NT\$95,569 thousand and NT\$95,569 thousand in R&D, respectively accounting for 10.84% and 8.58% of the net operating income. It is expected that a total of NT\$153,338 thousand will be expended in R&D in 2018, and the Company's future R&D projects are as follows:

Unit	New products under development
Creativity center	A.Games
	(1).Interactive game combining motion simulation and technology
	(2). Sensory interactive game combining augmented reality and related 3D
	imaging technologies
	(3).d-Ride interactive shooting game
	B.Digital content production (including cooperative development)
	C.Theme planning and renovation design
	D.Applied equipment combined with wearable device
	E.Novel projector technical development
	F.Theme-based peripheral product development
Technical center	A.Group interactive motion theater development
	B.Novel simulator ride product development
	C.Platform-controlled technological optimization
	D.Mechanical design optimization
	E.Arts design refinement
	F.Equipment miniaturization

## (4) Major changes in government policies and laws at home and broad and the impact on Company finance and business and response measures:

During recent years up to the annual report publishing date, major changes in government policies and laws at home and broad exerted no material effect on Company finance and business. The Company will acquire relevant information in a timely manner and formulate necessary response measures to meet company operation requirements.

# (5) Impact of recent technological and market changes during recent years up to the annual report publishing date on the Company's finance and business, and response measures:

The Company has constantly paid attention to technological and market changes and designated personnel to search for information regarding industry-related technologies and trend variations to provide a reference for decision-making at the management level. The information can facilitate adjusting operational strategies and devise response measures. Therefore, there were

## (6) Impact of corporate image change on risk management and response measures:

Since its inception, the Company actively strengthens its internal management, focusing on the management of its main business activities. In addition, it endeavors to maintain corporate image and compliance with relevant laws and regulations. To date, there have been no changes to the Company's image that would cause risks to company operation. In future, the Company will continue to comply with and implement corporate governance requirement, and consult relevant experts in a timely manner, to reduce the effects of such risk on the Company's finance and business.

## (7) Expected benefits and potential risks of merger and acquisition and response measures:

During recent years up to the annual report publishing date, the Company has not undertaken merger and acquisition plans. In the future, when evaluating and implementing relevant plans, the Company shall handle related matters according to laws and regulations and the Company's internal management regulations.

## (8) Expected benefits and potential risks of capacity expansion and response measures:

The Company has relocated to the newly constructed R&D Testing Center in January 2013, as a response to prepare for the Company's future expansion, increase its R&D and testing capacities, and raise its operational efficiency requirements. After relocating to the new plant, the Company's image, ability to receive orders, and management efficiency have improved, which is conducive to its business expansion. Because of the currently accepted and expected projects, the Company's R&D testing capacity is inadequate. The Company has started the construction of a R&D Testing and Experience Center in the lower half of 2014 and completed construction in 2016. The R&D Testing and Experience Center not only facilitates determining consumers' entertainment needs regarding simulator rides, but also improves product development, testing and production capacity, increases the capacity to receive more orders and market share, and magnify the gap between the Company and its competitors in competitive advantage. The Company has carefully evaluated the funding requirement for business expansion and properly planned the use of the funds. The Company will raise funds in a capital market to support the construction works. However, if market fund-raising fails, the Company has a low credit limit remaining in bank loans and thus it will apply for construction financing loans from the bank. In addition, the Company's cash flow from operating activities should be enough to support the expansion requirement;

therefore, the Company is not subject to the risk of shortage of funds caused by the construction of the R&D Testing and Experience Center.

## (9) Risks associated with over-concentration in purchase or sale and response measures:

#### (A) Purchases

The Company is a professional manufacturer of simulator rides, purchasing stocks according to the project designs of various simulator rides. The Company also commissions manufacturers to undergo hardware processing. In the past 2 years, purchases exceeding 15% of a single manufacturer were made for precision mechanical products, in addition to the intensive shipments in year 2016. Therefore, the Company is not associated with risks of overly concentrating stock purchases.

#### (B) Sales

Because simulator rides involve high manufacturing cost, the Company primarily receives income from selling simulator rides since our entry into the simulator ride market. The proportion of sales to simulator ride customers is also demonstrating an increasing trend annually. Following the successful operation of the FlyOver Taiwan project, the Company has attracted the attention of global amusement park and tourist attraction operators, and these operators have visited the Company to engage in negotiations and experience the products themselves. According to customer demand, the Company designs and integrates upstream software and hardware systems and technologies, selling them to downstream operators, including theme parks, museums, shopping malls, and urban experience center. With the increasing popularity and word of mouth of the Company as well as partnering with internationally well-known companies, the Company has expanded from the domestic market to China, North American regions, and Euroasian regions, effectively reducing its reliance on a single customer, thereby mitigating the risk of sales concentration. The upstream industries associated with the simulator ride equipment comprise the hardware section, including precision machinery industry and manufacturers of spherical screens and projectors, and the software section, including wireless embedded control system, spherical projector and playback control systems, and digital contents.

# (10) Impact of mass transfer of equity by or change of directors, supervisors, or shareholders holding more than 10% interests on the Company, associated risks and response measures:

During recent years up to the annual report publishing date, there were no mass transfers of equity by or change of directors, supervisors, or shareholders holding more than 10% interests on the Company.

(11) Impact of change of management rights on the Company, associated

#### risk and response measures:

In 2017 and 2018 up to the annual report publishing date, there were no negative impacts from changes in management rights.

#### (12) Litigation or non-litigation events

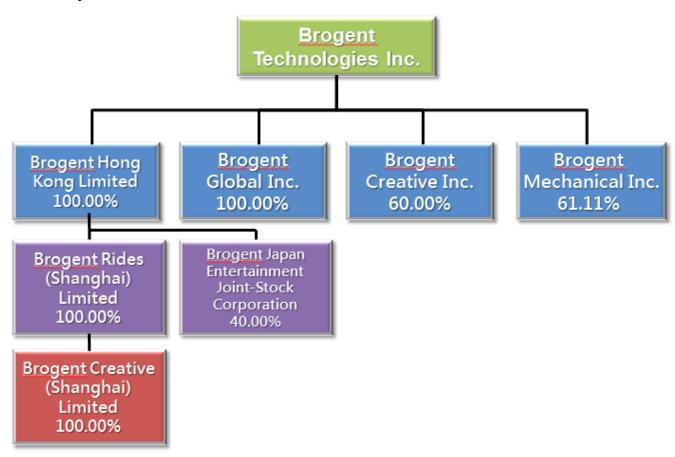
- (A) Disclose the litigation facts, target amount, litigation start date, main parties involved, and current progress regarding concluded or pending litigious, non-litigious, or administrative litigation events, the potential effects of the outcomes on shareholder equity or security prices during the recent two years up to the annual report publishing date: None.
- (B) The outcome of concluded or pending litigious, non-litigious, or administrative litigation events involving the director, supervisor, president, de facto responsible person, major shareholders holding more than 10% interest, or subsidiary of the Company during the recent two years up to the annual report publishing date: None.
- (C) The involvement of the director, supervisor, president, and major shareholders holding more than 10% interest in events regulated in Article 157 of the Securities and Exchange Act during the recent two years up to the annual report publishing date, and the Company's current progress in handling such events: None.
- (13) Other significant risks and response measures: None.

7. Other important events: None.

### **VIII. Important Notices**

- 1. Profile on affiliates and subsidiaries
  - (1) Subsidiaries Iperation Report

#### A. Subsidiary Chart



#### B. Business Scope of each subsidiary

Investee Company	Date of Establishment	Location	Investment Amount	Business Scope
Brogent Mechanical Inc.	May, 2015	Taoyuan, Taiwan	NTD 72,000,000	Manufacture and sales of the simulator rides and its key components
Brogent Creative Inc.	April, 2015	Kaohsiung , Taiwan	NTD 9,000,000	Development and sales of the peripheral products of simulator rides
Brogent Global Inc.	September, 2015	Taipei, Taiwan	NTD 300,000,000	Development and management business of self-operated outlets

Investee Company	Date of Establishment	Location	Investment Amount	Business Scope
Brogent Hong Kong Limited	June, 2015	Kowloon, Hong Kong	USD1,700,000	Reinvestment and trading business
Brogent Rides (Shanghai) Limited	July, 2015	Shanghai, China	USD700,000	Import and export business
Brogent Creative (Shanghai) Limited	September, 2015	Shanghai, China	RMB3,000,000	Development and management business of self-operated outlets
Brogent Japan Entertainment Joint-Stock Corporation	August, 2016	Tokyo, Japan	JPY25,000,000	Management business and development and sales of the peripheral products of simulator rides in Japan

- C. Shareholders in Common of Brogent and Its Subsidiaries with Deemed Control and Subordination: **None.**
- D. Rosters of Directors, Supervisors, and Presidents of Brogent's Subsidiaries

Investee	Title	Name or Representative	Shares Held		
mvestee	Title	Name of Representative	Shares	Percentatge	
	Chairman	Brogent Technologies Inc. Representative: Chun-Hao Cheng	900,000	60 %	
	Director	Brogent Technologies Inc. Representative: Pei-Chi Ho	900,000	60 %	
Brogent	Director	Brogent Technologies Inc Representative: Shohei Yoshida	900,000	60 %	
Creative Inc.	Director	Brogent Technologies Inc Representative: Tsuyoshi Ito	900,000	60 %	
	Director	Muse Communication Co., Ltd. Representative: Kuo-Hsiang Yang	75,000	5%	
	Supervisor	Pei-Kuan Lee	-	-	
Brogent Mechanical Inc.	Chairman	Brogent Technologies Inc. Representative: Chih-Hung Ouyang	7,199,500	61.11%	
	Director	Sunny Enterprises Co., Ltd. Representative: Wen-Hsiang Kao	4,581,500	38.89%	
	Director	Brogent Technologies Inc.	7,199,500	61.11%	

Investee	Title	Name or Representative	Shares	Held
mvestee	Title		Shares	Percentatge
		Representative: Teng-Hung Lai		
	Supervisor	Fei-Hsiu Hsu	-	_
Brogent Hong Kong Limited	Chairman	Brogent Technologies Inc. Representative: Pei-Chi Ho	-	100%
Brogent Rides	Chairman	Brogent Technologies Inc. Representative: Pei-Chi Ho	_	100%
(Shanghai) Limited	Supervisor	Brogent Technologies Inc. Representative: Pei-Kuan Lee	-	100%
Brogent Creative	Chairman	Brogent Technologies Inc. Representative: Pei-Chi Ho	-	100%
(Shanghai) Limited	Supervisor	Brogent Technologies Inc. Representative: Pei-Kuan Lee	-	100%
	Chairman	Brogent Technologies Inc. Representative: Chih-Hung Ouyang	30,000,000	100%
Brogent	Director	Brogent Technologies Inc. Representative: Pei-Chi Ho	30,000,000	100%
Global Inc.	Director	Brogent Technologies Inc. Representative: Ming-Chi Chang	30,000,000	100%
	Supervisor	Brogent Technologies Inc. Representative: Sui-Chuan Lin	30,000,000	100%
	Chairman	Kodansha Company, Limited Representative: Kohei Furukawa	800	45.71%
	Director	Kodansha Company, Limited Representative: Shohei Yoshida	800	45.71%
	Director	Brogent Hong Kong Limited Representative: Chih-Hung Ouyang	700	40%
Brogent Japan Entertainment	Director	Brogent Hong Kong Limited Representative: Chun-Hao Cheng	700	40%
Joint-Stock	Director	DAISAKU SONODA	-	-
Corporation	Director	Kodansha Company, Limited Representative: Hiroshi Nakada	800	45.71%
	Director	DENTSU INC. Representative: Toru Kimpara	250	14.29%
	Supervisor	Kodansha Company, Limited Representative: Mitusyuki Shiraishi	800	45.71%
	Supervisor	Brogent Hong Kong Limited Representative: Sen-Hao Cheng	700	40%

### (2) Operational Highlights of Subsidiaries

Unit: NT\$1,000 As of Dec. 31, 2017

Investee	Capital	Total Asset	Total Liabilities	Net Value	Revenue	Profit	Net Income (After Tax)	EPS (NTD)
Brogent Creative Inc	15,000	14,984	218	14,766	361	(913)	(831)	(0.55)

Investee	Capital	Total Asset	Total Liabilities	Net Value	Revenue	Profit	Net Income (After Tax)	EPS (NTD)
Brogent Mechanical Inc.	117,810	350,275	213,520	136,755	129,964	20,012	15,037	1.28
Brogent Global Inc.	300,000	422,369	109,767	312,602	161,524	38,786	34,177	1.14
Brogent Hong Kong Limited	54,063	242,284	138,886	103,398	219,333	11,653	55,610	-
Brogent Rides (Shanghai) Limited	22,690	172,613	108,087	64,526	294,923	19,018	45,139	-
Brogent Creative (Shanghai) Limited	14,961	170,863	127,380	43,483	380,474	39,247	30,674	-
Brogent Japan Entertainment Joint-Stock Corporation	25,403	20,937	784	20,152	-	(2,558)	(2,552)	-

<sup>(3)</sup> Consolidated Financial Statements: Please refer to Appendix 3.

## 2. Private placement of corporate bonds in the past years to the date of the annual report

Item			Placement No. e: February 06,					
Types of Privately Placed Securities	Ordinary shares							
Date and number of		On December 19, 2014, the Shareholders' extraordinary meeting passed the private						
shares passed in the		ordinary shares, wh	ich shall take p	lace once in	a year starting from			
shareholders' meeting	the date of resoluti		f	loood andinon	منا المديدا ممميد مسميات بدي			
		erion for the issuance neeting on December						
Pricing criteria and rationality	price. Because the private placement price was less than 80% of the private placement reference price, CPA Shun-Fa Hsu from Deloitte & Touche was requested to produce a							
lationanty		price rationality inde						
		ns to the regulation of						
Method of selecting	I imited to the d	rivate placement secu esignated party as re	gulated under	Article 13-6 o	outu be reasonable.			
designated party	Exchange Act.	esignated party as re	guiated under 1	THE 45-0 0	T the Securities and			
busingstated party		ate placement is ain	ned to recruit s	trategic inves	tors through which			
Necessary reason for	the Company car	n strengthen its cu	istomer structi	ire, product	combination, and			
private placement	marketing abilitie	s. Compared with	publicly place	ed securities	, privately placed			
		be transferred freely teration between the						
Date of Payment	2015.01.05	veration between the	company and p	nacement sub	serioers.			
Completion								
	Private placement	Criteria	Number of	Relation	Participation in			
	subject (Note 5)	(Note 6)	shares subscribed	with	corporate			
	Ruentex		subscribed	company	management			
	Development Co.		1,800,000	None.	None.			
	Ltd.	-	1,000,000	Tone.	rone.			
	Ruentex		1 000 000					
	Industries Ltd.		1,800,000	None.	None.			
	Changchun							
	Investment Co.		1,555,000	None.	None.			
	Ltd.							
	Chihping							
	Investment Co.		200,000	None.	None.			
	Ltd.							
	Yong-Fang		6,000	None.	None.			
Subscriber information	Chiang	Conforms to Article	,					
IIIIOIIIIatioii	Sheng-Yu Hsu	43-6 of the	6,000	None.	None.			
	Shou-Jen Chen	Securities and Exchange Act	28,000	None.	None.			
	Ling-Chung	Exchange Het	7,000	None.	None.			
	Meng		,					
	Shun-Long Chen		123,000	None.	None.			
	Kuo-Ming Lu		6,000	None.	None.			
	Deng-Chih Chang		6,000	None.	None.			
	Shu-Feng Yeh		6,000	None.	None.			
	Shu-Ming Liu		6,000	None.	None.			
	Bi-Yang Tsai		37,000	None.	None.			
	Hua-Tong Chao		18,000	None.	None.			
	Chun-Hsiang Wu		18,000	None.	None.			
	Kuo-Song Chan		3,000	None.	None.			
			,	1 •				

		1	1			
	Tong-Hui Lin		18,000	None.	None.	
	Cheng-Cheng Liu	<u> </u>	1,000	None.	None.	
	Chih-Tsang Lu		6,000	None.	None.	
	Chih-Chuan Chen		22,000	None.	None.	
	Chen-Wei Mah		20,000	None.	None.	
	Cheng-Chuan Chen		22,000	None.	None.	
	Chih-Fan Wang		22,000	None.	None.	
	Chuan-Thai		,			
	Cheng		22,000	None.	None.	
	Chong-Hsian Liu		22,000	None.	None.	
	Dah-Meng Tseng		22,000	None.	None.	
	Fan-Wen Meng	Conforms to Article 43-6 of the	22,000	None.	None.	
	Long-Yeh Chuo	Securities and Exchange Act	22,000	None.	None.	
	Chih-Chang Hsu		22,000	None.	None.	
	Shih-Hsun Lai		22,000	None.	None.	
	Shih-Ning Dong		44,000	None.	None.	
	Chang-Cheng Chien		22,000	None.	None.	
	Chih-Hong Li		22,000	None.	None.	
	Ming-Chun Chen		22,000	None.	None.	
Actual subscription (or conversion) price	NT\$240.					
Actual subscription (or conversion) price and difference with reference price	No difference					
Effect of private placement on shareholder's equity	financial structure	e, facilitate operation	n promotion.	, attract lon	I funds to strengthen g-term partners, and rights and interests.	
Status of private placement fund spending and project implementation progress	All funds have been received and will be successively utilized following planning completion.					
Manifestation of private placement benefits	Not applicable.					

Item		Private Placement No Date of Issue: July 06,						
Types of Privately Placed Securities	Ordinary shares							
Date and number of shares passed in the	On June 11, 2014, the Shareholders' meeting passed the private placement of 3,300 ordinary shares, which shall take place once or twice in a year starting from the date of resolution.							
Pricing criteria and rationality	The pricing criterion for the issuance of privately placed ordinary share resolved in the shareholders' meeting on June 11, 2014, was no less than 6 80% of the private placement reference price. This conforms to the regulation of public issuing companies regarding the terms and condition of private placement securities; therefore, the price should be reasonable.							
Method of selecting designated party	Not applicable.							
Necessary reason for private placement	The current private placement is aimed to recruit strategic investors through which the Company can strengthen its customer structure, product combination, and marketing abilities. Compared with publicly placed securities, privately placed securities may not be transferred freely within three years, and such regulation ensures the long-term cooperation between the Company and placement subscribers.							
Date of Payment Completion	2015.06.03							
	Private placement subject	Criteria	of shares	with	Participation in corporate management			
	Kodasha Custody Account in Taipei Fubon Financial Bank		250,000		None			
Subscriber information	Gains Investment Corporation	Conforms to Article	500,000	None	None			
		43-6 of the Securities and Exchange Act	100,000	None	None			
	Chao Yang Investment Corporation		100,000	None	None			
	Cheng-Chien Pu		50,000	None	None			
	Ming-Chu Kuo		30,000	None	None			
Actual subscription (or conversion) price	NT\$308							
Actual subscription (or conversion) price and difference with reference price	No difference							
Effect of private placement on shareholder's equity	The current private placement funds are utilized as operational funds to strengthen financial structure, facilitate operation promotion, attract long-term partners, and promote stable business growth, thus benefiting the shareholders' rights and interests.							
Status of private placement fund spending and project implementation progress	All funds have been received and will be successively utilized following planning completion.							
Manifestation of private placement benefits	Not applicable.							

3. Holding or disposal of stocks of the Company by subsidiaries in the past year and up to the date of report:

Not applicable.

#### 4. Other supplemental information

Items of Commitment: The Company has executed or signed letter of understanding regarding items of commitment to listing and trading over the counter.

# IX. Items of impact of interests of shareholders or stock price

None.

### **Appendix**

Appendix 1: Statement of Internal Control System

Brogent Technologies Inc.

Statement of Internal Control System

Date: March 12, 2018

Based on the findings of a self-assessment, Brogent Technologies Inc. (Brogent) states the following with regard to its internal control system during the year of 2016:

- 1. Brogent's Board of Directors and Management are responsible for establishing, implementing, and maintaining an adequate internal control system. Our internal control is a process designed to provide reasonable assurance over the effectiveness and efficiency of our operations (including profitability, performance, and safeguarding of assets), reliability, timeliness, transparency of our reporting, and compliance with applicable rulings, laws and regulations.
- 2. An internal control system has inherent limitations. No matter how perfectly designed, an effective internal control system can provide only reasonable assurance of accomplishing its stated objectives. Moreover, the effectiveness of internal control system may be subject to changes due to extenuating circumstances beyond our control. Nevertheless, our internal control system contains self-monitoring mechanisms, and Brogent takes immediate remedial actions in response to any identified deficiencies.
- 3. Brogent evaluates the design and operating effectiveness of its internal control system based on the criteria provided in the Regulations Governing the Establishment of Internal Control Systems by Public Companies (herein below, the "Regulations"). The criteria adopted by the Regulations identify five key components of managerial internal control: (1) control environment, (2) risk assessment, (3) control activities, (4) information and communication, and (5) monitoring activities.
- 4. Brogent has evaluated the design and operating effectiveness of its internal control system according to the aforesaid Regulations.
- 5. Based on the findings of such evaluation, Brogent believes that, on December 31, 2017, it has maintained, in all material respects, an effective internal control system (that includes the supervision and management of our subsidiaries), to provide reasonable assurance over our operational effectiveness and efficiency, reliability, timeliness, transparency of reporting, and compliance with applicable rulings, laws and regulations.
- 6. This Statement will be an integral part of Brogent's Annual Report for the year 2017 and Prospectus, and will be made public. Any falsehood, concealment, or other illegality in the content made public will entail legal liability under Articles 20, 32, 171, and 174 of the Securities and Exchange Law.
- 7. This Statement has been passed by the Board of Directors in their meeting held on March 12, 2018, with the seven attending directors all affirming the content of this Statement.

Brogent Technologies Inc.

Chairman: Chung-Ming Huang

President: Chih-Hung Ouyang

Appendix 2: Supervisor's Review Report

Supervisor's Review Report

The Board of Directors has prepared the Company's 2017 Business Report, Financial Statements, and proposal for allocation of profits. The CPA firm of Grant Thornton was retained to audit the Company's Financial Statements and has issued an audit report relating to the Financial Statements. The Business Report, Financial Statements and Profit Allocation Proposal have been reviewed and determined to be correct and accurate by the Audit Committee members of Brogent Technologies Inc. According to Article 219 of the Company Law, we hereby submit the report.

To the 2018 Annual General Meeting

Brogent Technologies Inc.

Supervisor: Yi-Hsiang Huang

Supervisor: Yung-Liang Huang

Supervisor: Ken-Huang Lin

詠黄

根林

March 12, 2018

#### Appendix 3: Consolidated Financial Statements and Independent Auditors' Report

#### REPRESENTATION LETTER

The entities that are required to be included in the combined financial statements of Brogent Technologies Inc. as of and for the year ended December 31, 2017, under the Criteria Governing the Preparation of Affiliation Reports, Consolidated Business Reports and Consolidated Financial Statements of Affiliated Enterprises are the same as those included in the consolidated financial statements prepared in conformity with the Regulations Governing the Preparation of Financial Reports by Securities Issuers, and International Financial Reporting Standards No.10, "Consolidated Financial Statements." In addition, the information required to be disclosed in the combined financial statements is included in the consolidated financial statements. Consequently, Brogent Technologies Inc. and Subsidiaries do not prepare a separate set of combined financial statements.

Very truly yours,

BROGENT TECHNOLOGIES INC.

Ву

CHUANG, CHUNG-MING

Chairman March 12, 2018



#### 高雄所

80661 高雄市前鎮區中山二路91號13樓之2.之3 TEL: +886 7 537 2589 FAX: +886 7 537 3589

#### INDEPENDENT AUDITORS' REPORT

To the Board of Directors and Shareholders of Brogent Technologies Inc.

#### **Opinion**

We have audited the accompanying consolidated financial statements of Brogent Technologies Inc. and subsidiaries (the "Group"), which comprise the consolidated balance sheets as of December 31, 2017 and 2016, and the consolidated statements of comprehensive income, changes in equity and cash flows for the years then ended, and the notes to the consolidated financial statements, including a summary of significant accounting policies.

In our opinion, based on our audit and the report of the other independent accountants, (please refer to the paragraph of Other Matters) the accompanying consolidated financial statements present fairly, in all material respects, the consolidated balance sheets of the Group as of December 31, 2017 and 2016, and its consolidated statements of comprehensive income and its consolidated cash flows for the years then ended in accordance with the Regulations Governing the Preparation of Financial Reports by Securities Issuers and the International Financial Reporting Standards (IFRS), International Accounting Standards (IAS), IFRIC Interpretations (IFRIC), and SIC Interpretations (SIC) endorsed and issued into effect by the Financial Supervisory Commission in Taiwan, the Republic of China.

#### **Basis for Opinion**

We conducted our audits in accordance with the Regulations Governing Auditing and Attestation of Financial Statements by Certified Public Accountants and generally accepted auditing standards in Taiwan, the Republic of China. Our responsibilities under those standards are further described in the Auditors' Responsibilities for the Audit of the Consolidated Financial Statements section of our report. We are independent of the Group in accordance with The Norm of Professional Ethics for Certified Public Accountant of Taiwan, the Republic of China, and we have fulfilled our other ethical responsibilities in accordance with these requirements. We believe that the audit evidence we have obtained is sufficient and appropriate to provide a basis for our opinion.

#### **Key Audit Matters**

Key audit matters are those matters that, in our professional judgment, were of most significance in our audit of the consolidated financial statements for the year ended December 31, 2017. These matters were addressed in the context of our audit of the consolidated financial statements as a whole, and in forming our opinion thereon, and we do not provide a separate opinion on these matters. Key audit matters in this auditors' report are stated as follows:

#### Impairment of Accounts Receivable

Whether accounts receivable are impaired is subject to management's subjective judgment by determining the recoverable amount of overdue receivables with credit risk. The carrying amount is reduced through the use of an allowance account, and bad debts are recognized by reference to the assessment of the customers' credit quality. Therefore, we focus on the receivables with significant delays in the collection, and the reasonableness of bad debts recognized by management.

The Group's main business is the design, production and sales of the simulation entertainment equipment. In the past two years, the construction contract revenue accounts for more than 92.79% of the annual net revenue. The carrying amount of accounts receivable as of December 31, 2017 accounts for approximately 10.25% of current assets. The amount is significant and represents the major cash inflows provided by the operating activities of the Group. These involve the identification and subjective judgment for the construction contract, as a result, construction contract revenue and related receivable has been identified as a key audit matter.

Please refer to Note 4(16) to the consolidated financial statements for the related accounting policy. For the carrying amount of accounts receivable, please refer to Note 6(4) to the consolidated financial statements.

In relation to the key audit matter above, our principal audit procedures included to obtain the aging analysis of accounts receivable, calculate the aging intervals, and sample the original vouchers to examine whether the receivables are allocated in the aging analysis table appropriately; sample and deliver confirmation requests; test the collection subsequent to the reporting period to evaluate the reasonableness of allowance for impairment losses of accounts receivable; and obtain management's assessment on allowance for doubtful receivables to examine whether it is in accordance with the Group's accounting policy, and review the completeness and accuracy of related disclosures made by management.

#### Construction Contracts - Total Cost Estimates and the Recognition of the Stage of Completion

The Group estimates total costs of the construction contract for each project and measures the stage of completion according to the proportion of actual construction working hours to recognize its revenue and costs of the construction contract, which is the Group's main business. Total estimated costs, total estimated working hours required and actual working progress of the contract involve the effective implementation of the project contract and management's subjective judgment, which contain uncertainty for accounting estimates. Considering that the recognition of the Group's construction contract revenue and costs has a significant impact on the consolidated financial statements, this subject has been identified as a key audit matter.

Please refer to Note 4(8) to the consolidated financial statements for the accounting policy in regard to construction contracts. For net amount for the construction contract and the recognition of revenue and costs, please refer to Notes 6(5) and 6(22) of the consolidated financial statements.

In relation to the key audit matter above, our principal audit procedures included evaluation on whether the project construction contract is established in accordance with its relevant internal control operations; obtain the project cost list and project schedule to examine whether total cost and working hours are reasonably estimated based on management's accumulated experience and the current optimal situation; review expected changes of significant estimates; sample the original vouchers to examine whether the actual construction costs incurred have been listed in the appropriate period; confirm whether the actual stage of completion of the project plan has been reviewed by the appropriate authorized personnel and whether the construction schedule has been met; and evaluate the reasonableness of revenue and costs recognized according to the proportion of actual working progress.

#### Impairment of Property, Plant and Equipment and Intangible Assets

The value of property, plant and equipment and intangible assets is the future recoverable amount generating from related assets which have not been depreciated or amortized under the situation of management's continued operation. Management should evaluate whether there is any indication that assets may be impaired on each balance sheet date. If such indication exists, the recoverable amount of the asset should be estimated. When it is not possible to estimate the recoverable amount of an individual asset, management should estimate the recoverable amount of the cash-generating unit to which the asset belongs. Whether assets have been impaired and the calculation of the amount of the impairment loss involve multiple assumptions and accounting estimates, it is important to verify that the Group is in compliance with IAS 36 and that the carrying amount of above assets does not exceed the recoverable amount.

Please refer to Notes 4(10), (11) and (12) of the consolidated financial statements for related accounting policies. For the carrying amount of related assets, please refer to Notes 6(10) and (11) of the consolidated financial statements.

In relation to the key audit matter mentioned above, our principal audit procedures included to understand the design and implementation of the method of assessing impairment and its relevant control system; obtain the impairment assessment made by management on the basis of the cash-generating unit, and verify the reasonableness of the identification of the impairment as well as the appropriateness of assumptions used by management in relation to cash-generating unit division, cash flow forecast, discount rate, etc.

#### Other Matters - Individual Financial Statements

We did not audit the financial statements of a wholly-owned consolidated subsidiary whose statements are based solely on the reports of other auditors that is included in the consolidated financial statements. Total assets of the subsidiary amounted to NT\$350,275 thousand, which constituting 10.08% of consolidated total assets as of December 31, 2017, and operating income was NT\$129,964 thousand, which constituting 8.58% of consolidated total operating income for the year then ended.

### Responsibilities of Management and Those Charged with Governance for the Consolidated Financial Statements

Management is responsible for the preparation and fair presentation of the consolidated financial statements in accordance with the Regulations Governing the Preparation of Financial Reports by Securities Issuers, IFRS, IAS, IFRIC, and SIC endorsed and issued into effect by the Financial Supervisory Commission in Taiwan, the Republic of China, and for such internal control as management determines is necessary to enable the preparation of the consolidated financial statements that are free from material misstatement, whether due to fraud or error.

In preparing the consolidated financial statements, management is responsible for assessing the Group's ability to continue as a going concern, disclosing, as applicable, matters related to going concern and using the going concern basis of accounting unless management either intends to liquidate the Group or to cease operations, or has no realistic alternative but to do so.

Those charged with governance, including supervisors, are responsible for overseeing the Group's financial reporting process.

#### Auditors' Responsibilities for the Audit of the Consolidated Financial Statements

Our objectives are to obtain reasonable assurance about whether the consolidated financial statements as a whole are free from material misstatement, whether due to fraud or error, and to issue an auditors' report that includes our opinion. Reasonable assurance is a high level of assurance, but is not a guarantee, that an audit conducted is in accordance with generally accepted auditing standards of in Taiwan, the Republic of China, and will detect a material misstatement when it exists. Misstatements can arise from fraud or error and are considered material if, individually or in the aggregate, are expected to influence the economic decisions of users taken on the basis of these consolidated financial statements.

As part of an audit in accordance with generally accepted auditing standards of Taiwan, the Republic of China, we have exercised professional judgment and maintained professional skepticism throughout the audit. In addition, we also:

- 1. Identify and assess the risks of material misstatement of the consolidated financial statements, whether due to fraud or error, design and perform audit procedures responsive to those risks; and obtain audit evidence that is sufficient and appropriate to provide a basis for our opinion. The risk of not detecting a material misstatement resulting from fraud is higher than those resulting from error, as fraud may involve collusion, forgery, intentional omissions, misrepresentations, or the override of internal control.
- 2. Obtain an understanding of internal control relevant to the audit in order to design audit procedures that are appropriate in the circumstances, but not for the purpose of expressing an opinion on the effectiveness of the Group's internal control.
- 3. Evaluate the appropriateness of accounting policies used and the reasonableness of accounting estimates and related disclosures made by management.
- 4. Conclude on the appropriateness of management assessment on Group's ability to continue as a going concern. Based on the audit evidence obtained, determine whether a material uncertainty exists related to events or conditions that may cast significant doubt on the Group's ability to continue as a going concern. If we conclude that a material uncertainty exists, we are required to draw attention in our auditors' report to the related disclosures in the consolidated financial statements or, if such disclosures are inadequate, to modify our opinion. Our conclusions are based on the audit evidence obtained up to the date of our auditors' report. However, future events or conditions may cause the Group to cease to continue as a going concern.
- 5. Evaluate the overall presentation, structure and content of the consolidated financial statements, including the disclosures; and whether the consolidated financial statements truly capture all underlying transactions and events in a manner that achieve the fair presentation of the Group's financial performance and operation.

6. Obtain sufficient appropriate audit evidence regarding the financial information of the entities or business activities within the Group to express an opinion on the consolidated financial statements. We are responsible for the direction, supervision and performance of the group audit. We remain solely responsible for our audit opinion.

We communicate with those in charged with governance regarding, among other matters, the planned scope and timing of the audit and significant audit findings, including any significant deficiencies in internal control that we identify during our audit.

We also provide those in charged with governance with a statement that we have complied with relevant ethical requirements regarding independence, and to communicate with those in charged with governance with all relationships and other matters that may reasonably be thought to bear on our independence, and where applicable, related safeguards.

From the matters communicated with those charged with governance, we determine those matters that were of most significance in the audit of the consolidated financial statements for the year ended December 31, 2017 and are therefore the key audit matters. We describe these matters in our auditors' report unless law or regulation precludes public disclosure about the matter or when, in extremely rare circumstances, we determine that a matter should not be communicated in our report because the adverse consequences of doing so would reasonably be expected to outweigh the public interest benefits of such communication.

**Grant Thornton** 

March 12, 2018 Kaohsiung, Taiwan

(File No. B002.18F0008)

The accompanying consolidated financial statements are not intended to present the consolidated financial position, financial performance and cash flows in accordance with accounting principles generally accepted in countries and jurisdictions other than those other than Taiwan, the Republic of China. The standards, procedures and practices in Taiwan, the Republic of China governing the audit of such financial statements may differ from those generally accepted in countries and jurisdictions other than those of Taiwan, the Republic of China. Accordingly, the accompanying consolidated financial statements and independent auditors' report are not intended for use by those who are not informed about the accounting principles or auditing standards generally accepted in Taiwan, the Republic of China, and their applications in practice. As the financial statements are the responsibility of the management, Grant Thornton will not accept any liability for the use of, or reliance on, the English translation or for any errors or misunderstandings that may derive from the translation of Group's consolidated financial statements, including notes to the consolidated financial statements.

#### BROGENT TECHNOLOGIES INC. AND SUBSIDIARIES

#### CONSOLIDATED BALANCE SHEETS

#### DECEMBER 31, 2017 AND 2016

(In Thousands of New Taiwan Dollars)

	December 31, 2017		December 31, 2016	
Items	Amount	%	Amount	%
Current Assets			·	
Cash and cash equivalents (Note 6(1))	\$710,647	20.45	\$482,221	14.65
Financial assets at fair value through profit or loss-current (Note 6(2))	230,967	6.65	135,675	4.12
Debt investments with no active market-current (Note 6(3))	196,066	5.64	533,600	16.22
Accounts receivable, net (Note 6(4))	225,968	6.50	312,405	9.49
Accounts receivable-related parties, net (Notes 6(4) and 7)	-	÷	25,681	0.78
Construction receipts receivable (Note 6(5))	440,021	12.66	279,410	8.49
Income tax assets	9,659	0.28	36	-
Inventories (Note 6(6))	189,115	5.45	150,343	4.57
Prepayments	159,587	4.59	145,484	4.42
Other current assets (Notes 6(12) and 8)	41,607	1.20	163,123	4.96
Total current assets	2,203,637	63.42	2,227,978	67.70
Noncurrent Assets				
Held-to-maturity financial assets- noncurrent (Note 6(7))	35,570	1.02	33,900	1.03
Financial assets carried at cost - noncurrent (Note 6(8))	17,856	0.51	25,356	0.77
Investments accounted for using equity method (Note 6(9))	8,061	0.23	6,640	0.20
Property, plant and equipment (Notes 6(10) and 8)	951,441	27.38	804,714	24.45
Intangible assets (Note 6(11))	120,157	3.47	149,155	4.53
Deferred income tax assets (Note 6(25))	6,392	0.18	5,513	0.17
Refundable deposits	9,794	.0.28	9,129	0.28
Long-term notes and accounts receivable (Note 6(4))	9,656	0.28	-	-
Other noncurrent assets (Notes 6(12) and 8)	112,338	3.23	28,459	0.87
Total noncurrent assets	1,271,265	36.58	1,062,866	32.30
Total Assets	\$3,474,902	100.00	\$3,290,844	100.00

The accompanying notes are an integral part of the consolidated financial statements.

(Continued)

#### BROGENT TECHNOLOGIES INC. AND SUBSIDIARIES CONSOLIDATED BALANCE SHEETS DECEMBER 31, 2017 AND 2016

(In Thousands of New Taiwan Dollars)

	D 21 2017		December 31, 2016	
	December 31 Amount	<del>, 201</del> 7	Amount	%
Current Liabilities	13mount		ZAMOMIL	
Short-term loans (Note 6(13))	\$-	_	\$20,000	0.61
Notes payable	15,812	0.45	90,630	2.75
Accounts payable	35,111	1.01	73,861	2.25
Construction receipts payable (Note 6(5))	93,541	2.69	5,735	0.18
Other payables (Note 6(14))	96,101	2.77	77,786	2.36
Income tax payable	31,395	0.90	13,290	0.40
Long-term liabilities-current portion (Note 6(15))	38,576	1.11	21,681	0.66
Other current liabilities	2,607	0.08	4,287	0.13
Total current liabilities	313,143	9.01	307,270	9.34
Noncurrent Liabilities				
Long-term bank loans (Note 6(15))	342,474	9.86	329,216	10.00
Deferred income tax liabilities (Note 6(25))	5,730	0.16	_	_
Net defined benefit liabilities-noncurrent (Note 6(16))	7,835	0.23	7,172	0.22
Total noncurrent liabilities	356,039	10.25	336,388	10.22
Total Liabilities	669,182	19.26	643,658	19.56
Equity Attributable To Shareholders of the Parent				
Capital stock Common stock (Note 6(17))	446,780	12.86	446,780	13.58
Capital surplus				
Additional paid-in capital	1,793,826	51.62	1,793,826	54.51
From convertible bonds	249,244	7.17	249,244	7.57
From treasury stock (Note 6(20))	9,566	0.28	9,566	0.29
From share of changes in equities of associates and joint venture	849	0.02	33	_
Total capital surplus (Note 6(18))	2,053,485	59.09	2,052,669	62.37
Retained earnings		100	27.115	1 12
Legal reserve	47,250	1.36	37,115	1.13
Special reserve	751	0.02	751	0.02
Unappropriated earnings (Note 6(19))	318,257	9.16	173,816	5.29
Total retained earnings	366,258	10.54	211,682	6.44
Other equity				
Foreign Currenty Transation Reserve-subsidiaries accounted for using equity method	(3,409)	(0.10)	(972)	(0.03)
Foreign Currenty Transation Reserve-associates and joint ventures	(640)	(0.02)	(622)	(0.02)
accounted for using equity method	(640)	(0.02)	(633)	(0.02)
Total other equity	(4,049)	(0.12)	(1,605)	(0.05)
Treasury stock (Note 6(20) and (21))	(115,476)	(3.32)	(115,476)	$\frac{(3.51)}{79.92}$
Equity Attributable To Shareholders Of The Parent	2,746,998	79.05	2,594,050	78.83
Noncontrolling Interests	58,722	1.69	53,136	1.61
Total Equity	2,805,720	80.74	2,647,186	80.44
Total Liabilities and Equity	\$3,474,902	100.00	\$3,290,844	100.00
= =	, , , , , , , , , , , , , , , , , , , ,			

## BROGENT TECHNOLOGIES INC. AND SUBSIDIARIES CONSOLIDATED STATEMENTS OF COMPREHENSIVE INCOME FOR THE YEARS ENDED DECEMBER 31, 2017 AND 2016

(In Thousands of New Taiwan Dollars, Except Earnings per Share)

	2017		2016	
Items	Amount	%	Amount	%
Net Revenue (Notes 6(22) and 7)	\$1,514,469	100.00	\$881,670	100.00
Cost of Revenue (Notes 6(24) and 7)	(789,134)	(52.11)	(436,733)	(49.53)
Gross Profit	725,335	47.89	444,937	50.47
Operating Expenses				
Selling and marketing	(39,867)	(2.63)	(44,046)	(5.00)
General and administrative	(214,785)	(14.18)	(196,814)	(22.33)
Research and development	(129,949)	(8.58)	(95,569)	(10.84)
Total operating expenses (Notes 6(24) and 7)	(384,601)	(25.39)	(336,429)	(38.17)
Operating Income	340,734	22.50	108,508	12.30
Non-operating Income and Losses				
Other gains and losses (Note 6(23) and 7)	(12,911)	(0.85)	18,661	2.12
Interest income	7,216	0.47	7,836	0.89
Interest costs .	(6,238)	(0.41)	(5,151)	(0.58)
Loss from investment in associates and joint ventures accounted				
for using equity method	(1,238)	(0.08)	(270)	(0.03)
Total non-operating income and loss	(13,171)	(0.87)	21,076	2.40
Income Before Income Tax	327,563	21.63	129,584	14.70
Income Tax Expenses (Note 6(25))	(56,382)	(3.73)	(23,472)	(2.66)
Net Income	271,181	17.90	106,112	12.04
Other Comprehensive Income (Loss)	-			
Items that will not be reclassified subsequently to profit or loss				
Remeasurement of defined benefit plans (Note 6(16))	(583)	(0.04)	577	0.07
Income tax benefit related to components of other comprehensive				
income that will not be reclassified subsequently (Note 6(25))	99	0.01	(98)	(0.01)
Items that may be reclassified subsequently to profit or loss				
Exchange differences arising on translation of foreign operations	(2,196)	(0.15)	(1,996)	(0.22)
Exchange differences arising on translation of foreign operations of	, , ,			
associates and joint ventures accounted for using equity method	81	0.01	(762)	(0.09)
Income tax expense related to components of other comprehensive				
income that may be reclassified subsequently (Note 6(25))	(329)	(0.02)	469	0.05
Other comprehensive income (loss) for the year, net of income tax	(2,928)	(0.19)	(1,810)	(0.20)
Total Comprehensive Income (Loss) For The Year	\$268,253	17.71	\$104,302	11.84
Net Income Attributable To:				
Shareholders of the parent	\$265,670	17.54	\$101,354	11.50
Noncontrolling interests	5,511	0.36	4,758	0.54
	\$271,181	17.90	\$106,112	. 12.04
Total Comprehensive Income (loss) Attributable To:				
Shareholders of the parent	\$262,742	17.35	\$99,544	11.30
Noncontrolling interests	5,511	0.36	4,758	0.54
	\$268,253	17.71	\$104,302	11.84
Pagia cominga per phara (Nota 6/26))	\$6.00		\$2.30	
Basic earnings per share (Note 6(26))	\$6.00	=	\$2.30	
Diluted earnings per share (Note 6(26))	φυ.υυ	=	φ2.50	

## BROGENT TECHNOLOGIES INC. AND SUBSIDIARIES CONSOLIDATED STATEMENTS OF CHANGES IN EQUITY FOR THE YEARS ENDED DECEMBER 31, 2017 AND 2016

(In Thousands of New Taiwan Dollars)

Equity Attributable to Shareholders of the Parent

-	Capital	Stock			Retained Earnings		Other Equity				
Items	Common Stock	Advance Receipts for Common Stock	Additional Paid- in Capital	Legal Reserve	Special Reserve	Unappropriated Earnings	Exchange Differences Arising on Translation of Foreign Operations	Treasury Stock	Equity Attributable to Shareholders of the Parent	Noncontrolling Interests	Total Equity
Balance at January 1, 2017 Appropriations of prior year's earnings	\$446,780		\$2,052,669	\$37,115	\$751	\$173,816	(\$1,605)	(\$115,476)	\$2,594,050	\$53,136	\$2,647,186
Legal reserve	-	-	-	10,135	-	(10,135)	-		-	-	-
Cash dividends	-	-	-	-	-	(110,610)	-	-	(110,610)	-	(110,610)
Adjustments to share of changes in equities of											
associates and joint ventures	-	*	387	-		-	-	-	387	-	387
Net income in 2017		-	-	-	-	265,670	-	-	265,670	5,511	271,181
Other comprehensive income (loss) in 2017	-				-	(484)	(2,444)	-	(2,928)	141	(2,928)
Total comprehensive income in 2017	-	-	-	-	-	265,186	(2,444)	-	262,742	5,511	268,253
Share-based payment transactions	-	-	429	-	-	-	-	-	429	75	504
Balance at December 31, 2017	\$446,780	\$-	\$2,053,485	\$47,250	\$751	\$318,257	(\$4,049)	(\$115,476)	\$2,746,998	\$58,722	\$2,805,720
Balance at January 1, 2016 Appropriations of prior year's earnings	\$446,780	\$-	\$2,043,087	\$25,877	\$-	\$194,582	\$684	(\$266,072)	\$2,444,938	\$48,368	\$2,493,306
Legal reserve	-	-	-	11,238	-	(11,238)	-	-	-	-	-
Special reserve	-	-	-	-	751	(751)	-	-	-	-	-
Cash dividends	1-	-	-	-	-	(110,610)	-	-	(110,610)	-	(110,610)
Net income in 2016	-	-	-	-	-	101,354	-	-	101,354	4,758	106,112
Other comprehensive income (loss) in 2016	0-				_	479	(2,289)		(1,810)		(1,810)
Total comprehensive income in 2016	-	-	-	-		101,833	(2,289)		99,544	4,758	104,302
Share-based payment transactions	_	_	9,582			-	-	150,596	160,178	10	160,188
Balance at December 31, 2016	\$446,780	\$-	\$2,052,669	\$37,115	\$751	\$173,816	(\$1,605)	(\$115,476)	\$2,594,050	\$53,136	\$2,647,186

## BROGENT TECHNOLOGIES INC. AND SUBSIDIARIES CONSOLIDATED STATEMENTS OF CASH FLOWS FOR THE YEARS ENDED DECEMBER 31, 2017 AND 2016

(In Thousands of New Taiwan Dollars)

Items	2017	2016
Cash Flows From Operating Activities		
Income Before Income Tax	\$327,563	\$129,584
Adjustments for:		
The items of gains and losses:		
Depreciation	46,726	36,699
Amortization	35,713	31,216
Reversal of bad debts	(900)	-
Loss on financial assets at fair value through profit or loss	2,400	515
Interest expense	6,238	5,151
Interest income	(7,216)	(7,836)
Dividend income	(132)	-
Compensation cost of share-based payment transactions	429	10,034
Loss on investment in associates and joint ventures accounted for using equity method	1,238	270
Loss on disposal of property, plant and equipment	44	-
Gain on disposal of investments	-	(2,405)
Unrealized currency exchange loss	9,709	15,579
Total adjustments for the items of gains and losses	94,249	89,223
Changes in operating assets and liabilities:		
Decrease (increase) in financial instruments held for trading	(90,192)	(5,114)
Decrease (increase) in notes receivable	-	66,647
Decrease (increase) in accounts receivable	86,496	(138,415)
Decrease (increase) in accounts receivable-related parties	25,681	(22,586)
Decrease (increase) in construction receipts receivable	(160,611)	(141,270)
Decrease (increase) in inventories	(38,772)	(7,351)
Decrease (increase) in prepayments	(128,572)	7,658
Decrease (increase) in other current assets	23,753	(17,065)
Decrease (increase) in other financial assets	92,637	(63,203)
Decrease (increase) in long-term notes and accounts receivable	(10,205)	44,373
Increase (decrease) in notes payable	(74,818)	51,977
Increase (decrease) in accounts payable	(38,750)	46,814
Increase (decrease) in accounts payable-related parties	-	(8,496)
Increase (decrease) in construction receipts payable	87,806	(158,409)
Increase (decrease) in other payables	21,004	11,609
Increase (decrease) in other payables-related parties	-	(150)
Increase (decrease) in other current liabilities	(1,680)	111
Increase (decrease) in net defined benefit liabilities-noncurrent	80	173
Net changes in operating assets and liabilities	(206,143)	(332,697)
Total adjustments	(111,894)	(243,474)
Cash generated from (used in) operations	215,669	(113,890)
The accompanying notes are an integral part of the consolidated financial statements.		(Continued)

## BROGENT TECHNOLOGIES INC. AND SUBSIDIARIES CONSOLIDATED STATEMENTS OF CASH FLOWS FOR THE YEARS ENDED DECEMBER 31, 2017 AND 2016

(In Thousands of New Taiwan Dollars)

Items	2017	2016
Income taxes paid	(43,279)	(33,363)
Net cash provided by (used in) operating activities	172,390	(147,253)
Cash Flows From Investing Activities		
Proceed from sale of debt investments with no active market	328,252	175,513
Acquisition of held-to-maturity financial assets	2	(33,900)
Acquisition of financial assets carried at cost		(25,356)
Acquisition of investments accounted for using equity method	(2,679)	(6,910)
Acquisition of property, plant and equipment	(77,210)	(227,700)
Decrease (increase) in refundable deposits	(1,665)	504
Acquisition of intangible assets	(9,558)	(39,480)
Decrease (increase) in other financial assets	-	7,500
Decrease (increase) in prepayments for equipment	831	(2,543)
Increase (decrease) in other non-current liabilities	(80,264)	(10,916)
Interest received	7,184	8,004
Dividend received	132	-
Net cash generated from (used in) investing activities	165,023	(155,284)
Cash Flows From Financing Activities		
Increase (decrease) in short-term bank loans	(20,000)	20,000
Proceeds from long-term bank loans	50,000	368,620
Repayments of long-term bank loans	(19,847)	(336,347)
Cash dividends paid	(110,610)	(110,610)
Proceed from purchase of treasury stock by employee	-	150,144
Interest paid	(6,190)	(5,118)
Increase (decrease) in noncontrolling interests	75	10
Net cash (used in) provided by financing activities	(106,572)	86,699
Effect of Exchange Rate Changes on Cash and Cash Equivalents	(2,415)	(5,076)
Net Increase (Decrease) in Cash and Cash Equivalents	228,426	(220,914)
Cash and Cash Equivalents, Beginning of Year	482,221	703,135
Cash and Cash Equivalents, End of Year	\$710,647	\$482,221

# BROGENT TECHNOLOGIES INC. AND SUBSIDIARIES NOTES TO CONSOLIDATED FINANCIAL STATEMENTS FOR THE YEARS ENDED DECEMBER 31, 2017 AND 2016

(Amounts in Thousands of New Taiwan Dollars, Unless Specified Otherwise)

#### 1. GENERAL

Brogent Technologies Inc. (the "Brogent" or the "Company") was incorporated under the Company Law of Taiwan, the Republic of China (R.O.C.) in October, 2001. On December 18, 2012, the Company's shares were traded on the Taipei Exchange (TPEx). The Company and its subsidiaries (collectively as the "Group") are primarily engaged in the research, development, design, production and sales of the simulation entertainment equipment and its key components and peripheral products, embedded/mobile software, streaming media/video, real-time rendering (3D above), interactive multimedia network, and multi-screen seamless integration systems.

The address of the Group's registered office and principal place of business is No.9, Fuxing 4th Rd., Qianzhen Dist., Kaohsiung City, Taiwan.

#### 2. THE AUTHORIZATION OF FINANCIAL STATEMENTS

The accompanying consolidated financial statements were approved and authorized for issue by the Board of Directors on March 12, 2018.

### 3. <u>APPLICATION OF NEW AND REVISED INTERNATIONAL FINANCIAL</u> REPORTING STANDARDS

(1) <u>Initial application of the amendments to the Regulations Governing the Preparation of Financial Reports by Securities Issuers and the International Financial Reporting Standards (IFRS), International Accounting Standards (IAS), IFRIC Interpretations (IFRIC), and SIC Interpretations (SIC) (collectively, "IFRSs") endorsed and issued into effect by the Financial Supervisory Commission (FSC)</u>

The initial application of the amendments to the Regulations Governing the Preparation of Financial Reports by Securities Issuers and the IFRSs endorsed and issued into effect by the FSC did not have a significant effect on the Group's accounting policies.

### Amendments to the Regulations Governing the Preparation of Financial Reports by Securities <u>Issuers</u>

The amendments include additions of several accounting items and requirements for disclosures of impairment of non-financial assets as a consequence of the IFRSs endorsed by the FSC for application starting from 2017. In addition, as a result of the post implementation review of IFRSs in Taiwan, the amendments also include emphasis on certain recognition and measurement considerations and add requirements for disclosures of related party

transactions and goodwill.

The amendments stipulate that other companies or institutions of which the chairman of the board of directors or president serves as the chairman of the board of directors or the president, or is the spouse or second immediate family of the chairman of the board of directors or president of the Group, are deemed to have a substantive related party relationship, unless it can be demonstrated that no control, joint control, or significant influence exists. Furthermore, the amendments require the disclosure of the names of the related parties and the relationship with whom the Group has significant transaction. If the transaction or balance with a specific related party is 10% or more of the Group's respective total transaction or balance, such transaction should be separately disclosed by the name of each related party.

The amendments also require additional disclosure if there is a significant difference between the actual operation after business combination and the expected benefit on acquisition date.

When the amendments are applied retrospectively starting on January 1, 2017, the disclosure of specific related party transactions or balance that are more than 10% of Group's respective total transaction or balance is further enhanced and disclosed in Note 7.

#### (2) The IFRSs endorsed by FSC with effective date starting 2018

	Effective Date Issued by
New, Revised or Amended Standards and Interpretations	IASB
Annual Improvements to IFRSs 2014-2016 Cycle	
Amendment to IFRS 12	January 1, 2017
Amendment to IAS 28	January 1, 2018
Amendment to IFRS 2 "Classification and Measurement of Share-based Payment Transactions"	January 1, 2018
IFRS 9 "Financial Instruments"	January 1, 2018
Amendments to IFRS 9 and IFRS 7 "Mandatory Effective Date of IFRS 9 and Transition Disclosure"	January 1, 2018
IFRS 15 "Revenue from Contracts with Customers"	January 1, 2018
Amendment to IFRS 15 "Clarifications to IFRS 15"	January 1, 2018
Amendment to IAS 7 "Disclosure Initiative"	January 1, 2017
Amendment to IAS 12 "Recognition of Deferred Tax Assets for Unrealized Losses"	January 1, 2017
Amendment to IAS 40 "Transfers of Investment Property"	January 1, 2018
IFRIC 22 "Foreign Currency Transactions and Advance Consideration"	January 1, 2018

Except for the following items, the Group believes that the adoption of aforementioned standards or interpretations will not have a significant effect on the Group's accounting policies.

#### A. IFRS 9 "Financial Instruments"

With regards to financial assets, all recognized financial assets that are within the scope of IAS 39 "Financial Instruments: Recognition and Measurement" are subsequently measured at amortized cost or fair value. Under IFRS 9, the requirement for the classification of financial assets is stated below.

For the Group's debt instruments that have contractual cash flows use solely for the purpose of principal and interest repayments, their classification and measurement are as follows:

- (a) If the objective of the Group's business model is to hold the financial asset for the contractual cash flows purpose, such assets are measured at the amortized cost. Interest revenue should be recognized in profit or loss by using the effective interest method; and assessment on financial asset impairment should be performed on a continuously basis. Impairment loss or reversal of impairment loss, if any, should be recognized in profit and loss.
- (b) If the objective of the Group's business model is to hold the financial asset for the purpose of remitting contractual cash flows payments and to sell the financial assets, such assets are measured at fair value through other comprehensive income and should be assessed for impairment on a continuously basis. Interest revenue should be recognized in profit or loss by using the effective interest method. Any gain or loss on a financial asset measured at fair value through other comprehensive income should be recognized in other comprehensive income, except for gains or losses result from impairment or due to foreign exchange fluctuations. When such financial asset is derecognized or reclassified, the cumulative gains or losses previously recognized in other comprehensive income is reclassified from equity to profit or loss.

The other financial assets which do not meet the aforementioned criteria should be measured at the fair value through profit or loss. However, the Group may irrevocably designate an investment in equity instruments that is not held for trading as measured at fair value through other comprehensive income. All relevant gains and losses shall be recognized in other comprehensive income, except for dividends which are recognized in profit or loss. No subsequent impairment assessment is required, and the cumulative gain or loss previously recognized in other comprehensive income cannot be reclassified from equity to profit or loss.

Based on the facts and circumstances of the financial assets held on December 31, 2017 and as of the current day, the Group initially estimated that the classification and measurement of the following financial assets will be changed by applying IFRS 9:

- (a) Non-publicly traded equity instruments classified as financial assets carried at cost should be measured at fair value in accordance with IFRS 9.
- (b) Financial assets classified as debt investments with no active market and held-to-maturity financial assets are classified as measured at amortized cost under

IFRS 9 as these investments are held within a business model whose objective is solely for contractual cash flows purpose.

IFRS 9 adds a new expected loss impairment model to measure the impairment of financial assets. A loss allowance for expected credit losses should be recognized for financial assets measured at amortized cost and financial assets mandatorily measured at fair value through other comprehensive income. If the credit risk on a financial instrument has not increased significantly since initial recognition, the Group should measure the loss allowance for that financial instrument at an amount equal to 12-month expected credit losses. If the credit risk on a financial instrument has increased significantly since initial recognition and is not deemed to be a low credit risk, the Group should measure the loss allowance for that financial instrument at an amount equal to its lifetime expected credit losses. The Group should always measure the loss allowance at an amount equal to lifetime expected credit losses for trade receivables.

For purchased or originated credit-impaired financial assets, the Group takes into account the expected credit losses on initial recognition in calculating the credit-adjusted effective interest rate. Subsequently, any changes in expected losses are recognized as a loss allowance with a corresponding gain or loss recognized in profit or loss

Preliminary assessment of the Group's assets of accounts receivable and related construction contracts will be performed by applying a simplified approach to expected credit losses in calculating allowance for losses. The Group chose not to re-compile the 2017 annual information when applying the classification, measurement and impairment provisions of the International IFRS 9. The cumulative impact of the first-time projects will be recognized at the date of initial application.

The retroactive application of IFRS 9 financial assets, measurement and impairment provisions reveals the following classification and adjustment: :

Assets and Equity Effect	Carrying Amount as of December 31, 2017 (IAS 39)	Adjustments Arising from Initial Application	Retained Earnings Effect on January 1,2018	Carrying Amount before adjusting as of January 1, 2018 (IFRS 9)
Debt investments with no				
active market-current	\$196,066	(\$196,066)	\$-	\$-
Financial assets at				
amortized cost-current	-	196,066	-	196,066
Held-to-maturity financial				
assets- noncurrent	35,570	(35,570)	-	-
Financial assets at				
amortized				
cost-noncurrent	-	35,570	-	35,570
Financial assets carried at	17,856	(17,856)	-	-

cost - noncurrent
Financial assets at fair
value through profit or

loss-noncurrent		17,856	(2,248)	15,608
Total effect on assets	\$249,492	\$-	(\$2,248)	\$247,244

The main changes in hedge accounting amended the application requirements for hedge accounting to better reflect the Group's risk management activities. Compared with IAS 39, the main changes include: (1) enhancing types of transactions eligible for hedge accounting, specifically broadening the risks eligible for hedge accounting of non-financial items; (2) changing the way derivative instruments are accounted for to reduce profit or loss volatility; and (3) replacing retrospective effectiveness assessment with the principle of economic relationship between the hedging instrument and the hedged item.

#### B. IFRS 15, "Revenue from Contracts with Customers" and related amendment

IFRS 15 establishes principles for recognizing revenue that apply to all contracts with customers, which has supersede IAS 18, "Revenue", IAS 11, "Construction Contracts", and other revenue-related interpretations.

When applying IFRS 15, the Group shall recognize revenue by applying the following steps:

- (a) Identify the contract with the customer;
- (b) Identify the performance obligations in the contract;
- (c) Determine the transaction price;
- (d) Allocate the transaction price to the performance obligations in the contracts; and
- (e) Recognize revenue when the entity satisfies a performance obligation.

The Group applies IFRS 15 and assesses the facts and circumstances of the contracts that were not completed on December 31, 2017. Noting IFRS 15 has not been applied retrospectively nor has it had any cumulative effects for the initial application of the assessment of the recognition, measurement and presentation of revenue resulting from 2018's customer contracts.

#### C. IFRIC 22 "Foreign Currency Transactions and Advance Consideration"

IAS 21 stipulated that a foreign currency transaction shall be recorded initial in the functional currency by applying to the foreign currency amount at the spot exchange rate on the date of the transaction. IFRIC 22 further explains that the date of the transaction is the date on which an entity recognizes a non-monetary asset or non-monetary liability from payment or receipt of advance consideration. If there are multiple payments or receipts in advance, the entity shall determine the date of the transaction for each payment

or receipt of advance consideration.

Except for the aforementioned impact, as of the date that the accompanying consolidated financial statements were authorized for issue, the Group evaluates that there are no significant effect on its financial position and financial performance as a result of the initial adoption of the other standards or interpretations.

#### (3) The IFRSs issued by IASB but not yet endorsed and issued into effect by FSC

New, Revised or Amended Standards and Interpretations	Effective Date Issued by IASB
Annual Improvements to IFRSs 2015–2017 Cycle	January 1, 2019
Amendments to IFRS 9 "Prepayment Features with Negative Compensation"	January 1, 2019
Amendments to IFRS 10 and IAS 28 "Sale or Contribution of Assets between an Investor and its Associate or Joint Venture"	To be determined by IASB
IFRS 16 "Leases"	January 1, 2019
IFRS 17 "Insurance Contracts"	January 1, 2021
Amendments to IAS 28 "Long-term Interests in Associates and Joint Ventures"	January 1, 2019
IFRIC 23 "Uncertainty over Income Tax Treatments"	January 1, 2019

Except for the following items, the Group believes that the adoption of aforementioned standards or interpretations will not have a significant effect on the Group's accounting policies.

#### A. IFRS 16 "Leases"

IFRS 16 sets out the accounting standards for leases that will supersede IAS 17 and a number of related interpretations.

Under IFRS 16, if the Group is a lessee, it shall recognize right-of-use assets and lease liabilities for all leases on the consolidated balance sheets except for low-value and short-term leases. The Group may elect to apply the accounting method similar to the accounting for operating lease under IAS 17 to the low-value and short-term leases. On the consolidated statements of comprehensive income, the Company should present the depreciation expense charged on the right-of-use asset separately from interest expense accrued on the lease liability; interest is computed by using effective interest method. On the consolidated statements of cash flows, cash payments for both the principal and interest portion of the lease liability are classified within financing activities.

When IFRS 16 becomes effective, it is expected that there will be no significant impact on the accounting treatment of the Group as lessor. For leases that are lessees, the Group

may elect to apply this Standard either retrospectively to each prior reporting period presented or retrospectively with the cumulative effect of the initial application of this Standard recognized at the date of initial application. The Group chooses to retrospectively with the cumulative effect of the initial application of this Standard recognized at the date of initial application, and it applies consistently to all leases of the Group that are lessees, and does not retroactively re-compile comparative information from previous reporting periods. For leases previously classified as operating leases, the lease liability is measured based on the present value of the remaining lease payments (the discounted borrower's borrowing interest rate on the initial application date), and the right-of-use asset is measured by the amount of the lease liability. There is no material impact on the rights at the date of initial application.

Except for the aforementioned impact, as of the date the accompanying consolidated financial statements were authorized for issue, the Group continues in evaluating the impact on its financial position and financial performance as a result of the initial adoption of the other standards or interpretations. The related impact will be disclosed when the Group completes the evaluation.

#### 4. <u>SUMMARY OF SIGNIFICANT ACCOUNTING POLICIES</u>

#### (1) Statement of Compliance

The accompanying consolidated financial statements have been prepared in conformity with the Regulations Governing the Preparation of Financial Reports by Securities Issuers, and the International Financial Reporting Standards, International Accounting Standards, IFRIC Interpretations endorsed and issued into effect by the FSC.

#### (2) Basis of Preparation

The accompanying consolidated financial statements have been prepared on the historical cost basis except for financial instruments measured at fair value and defined benefit assets or liabilities. Historical cost is generally based on the fair value of the consideration given in exchange for the assets.

#### (3) Basis of Consolidation

#### A. <u>Basis for preparation of consolidated financial statements</u>

The consolidated financial statements incorporate the financial statements of the Company and entities controlled by the Company (its subsidiaries). Control is achieved where Brogent has the power to govern the financial and operating policies of an entity so as to obtain benefits from its activities. Subsidiaries are fully consolidated from the date on which control is transferred to the Group; and they are de-consolidated from the date when control ceases.

Total comprehensive income of subsidiaries is attributed to the shareholders of the parent and to the noncontrolling interests even if this results in a deficit balance in noncontrolling interests. When necessary, adjustments are made to the financial statements of subsidiaries to bring their accounting policies in line with those used by the Company.

All significant intra-group transactions, balances, income and expenses are eliminated in full upon consolidation.

Changes in the Company's ownership interests in subsidiaries that do not result in the Company losing control over the subsidiaries are accounted for as equity transactions. The carrying amounts of the Company's interests and the noncontrolling interests are adjusted to reflect the changes in their relative interests in the subsidiaries. Any difference between the amount of which the noncontrolling interests are adjusted and the fair value of the consideration paid or received is recognized directly in equity and attributed to shareholders of the parent.

When the Group loses control of a subsidiary, a gain or loss is recognized in profit or loss, and is calculated as the difference of: (a) the aggregate fair value of consideration received and the fair value of any retained interest at the date when control is lost; and (b) the previous carrying amount of the assets (including goodwill), less liabilities of the subsidiary and any noncontrolling interest. The fair value of any investment retained in the former subsidiary at the date when control is lost is regarded as the cost on initial recognition of an investment in an associate. The Group shall account for all amounts recognized in other comprehensive income in relation to the subsidiary on the same basis as if the Group had directly disposed of the related assets and liabilities. That is, when the Group loses control of a subsidiary, all gains or losses previously recognized in other comprehensive income in relation to the subsidiary should be reclassified from equity to profit or loss.

## B. Subsidiaries included in the consolidated financial statements

The detail information of the subsidiaries at the end of reporting period was as follows:

Percentage of Ownership

				Percentage o	1 Ownership	
Name of Investor	Name of Investee	Business Scope	Location	December 31, 2017	December 31, 2016	Note
Brogent	Brogent	Manufacture and sales of	May, 2015	61.11%	61.11%	1
Technologies	Mechanical Inc.	the simulator rides and	Taoyuan City			
Inc.		related key components				
	<b>Brogent Creative</b>	Development and sales	April, 2015	60.00%	60.00%	
	Inc.	of simulator rides and	Kaohsiung City			
		related peripheral				
		products				
	Brogent Hong	Reinvestment and	June, 2015	100%	100%	
	Kong Limited	trading business	Hong Kong			

	Brogent Global	Development and	September, 2015	100%	100%
	Inc.	management business	Kaohsiung City		
		of self-operated outlets			
Brogent Hong	Brogent Rides	Import and export	July, 2015	100%	100%
Kong	(Shanghai)	business	Shanghai		
Limited	Limited				
Brogent	<b>Brogent Creative</b>	Development and	September, 2015	100%	100%
Rides	(Shanghai)	management business	Shanghai		
(Shanghai)	Limited	of self-operated outlets			
Limited					

Note 1: The 2017 financial statements of Brogent Mechanical Inc. is audited by the other auditors.

C. <u>Subsidiaries not included in the consolidated financial statements</u>: None.

#### (4) Foreign Currency Translation

Foreign currency transactions of each of the Group's entities are expressed in the functional currency. Monetary assets and liabilities denominated in foreign currencies are recognized using the exchange rates at the dates of the transactions. Exchange differences arise when monetary items are settled or when monetary items are translated at rates different from those at which they were translated on initial recognition during the period or in previous financial statements shall be recognized in profit or loss in the period in which they arise.

Financial statements for all foreign subsidiaries are translated into the functional currency as follows: assets and liabilities are translated using the closing exchange rate at the balance sheet date; income and expenses are translated at the average exchange rates of that period; opening retained earnings carryforward from prior period are translated using the historical exchange rates; dividends are translated using the exchange rates at the declaration date; and items in other comprehensive income are translated using the rate at the balance sheet date. Cumulative amount of the exchange differences relating to a suspending foreign operation are recognized in other comprehensive income and accumulated in a separate component of equity. Such amount is reclassified from equity to profit or loss when the gain or loss on disposal is recognized.

When a gain or loss on a non-monetary item is recognized in other comprehensive income, any exchange component of that gain or loss shall be recognized in other comprehensive income. Conversely, when a gain or loss on a non-monetary item is recognized in profit or loss, any exchange component of that gain or loss shall be recognized in profit or loss.

#### (5) Classification of Current and Noncurrent Assets and Liabilities

Current assets include: (a) unrestricted cash or cash equivalents; (b) assets held mainly for trading purposes; (c) assets that are expected to be realized within twelve months from the balance sheet date; and (d) assets arising from operating activities that are expected to be realized, or are intended to be sold or consumed within the normal operating cycle. Current liabilities include: (a) liabilities that are to be paid off within twelve months from the balance sheet date; and (b) liabilities that are expected to be paid off within the normal operating cycle. Assets and liabilities that are not classified as current are noncurrent assets and liabilities, respectively.

As the operating cycle for construction contracts usually exceeds one year, the Group uses the operating cycle as its criteria for classifying current and noncurrent assets and liabilities related to construction contracts. For other assets and liabilities, the criterion is one year.

## (6) <u>Cash Equivalents</u>

Cash equivalents refer to short-term, highly liquid investments that are readily convertible to known amounts of cash and are subject to an insignificant risk of changes in value. Time deposits that meet the above criteria and are held for the purpose of meeting short-term cash commitment in operations are classified as cash equivalents.

#### (7) <u>Inventories</u>

Inventories mainly include materials of simulation entertainment equipment. Inventories are accounted for on a perpetual basis, and are stated at cost at the time of acquisition or initial measurement. Cost is determined using the weighted average method. Except for allowance for obsolescence, inventories are subsequently measured at the lower of cost and net realizable value. The item by item approach is used in applying the lower of cost and net realizable value. Write-downs of inventories and any reversal of write-downs are recorded as cost of goods sold for the period.

#### (8) <u>Construction Contracts</u>

If the outcome of a construction contract can be estimated reliably and it is probable that this contract would make a profit, contract revenue and costs should be recognized by reference to the stage of completion of the contract activity at the end of the reporting period. The stage of completion of a contract is measured by the percentage-of-completion method. Contract revenue should include the revenue arising from variations in contract work, claims and incentive payments as long as it is probable that they will result in revenue and can be measured reliably.

If the outcome of a construction contract cannot be estimated reliably, contract revenue should be recognized only to the extent of which the related contract costs incurred are recognized

If it is probable that total contract costs will exceed total contract revenue, the expected loss should be recognized as an expense immediately.

The excess of the cumulative costs incurred plus recognized profits (less recognized losses) over the progress billings on each construction contract is presented as an asset as "Construction receipts receivable". While, the excess of the progress billings over the cumulative costs incurred plus recognized profits (less recognized losses) on each construction contract is presented as a liability as "Construction receipts payable".

#### (9) Investments Accounted for Using Equity Method

Investments accounted for using the equity method include investments in associates and interests in joint ventures.

An associate is an entity over which the Group has significant influence. It is neither a subsidiary nor a joint venture. Significant influence is the power to participate in the financial and operating policy decisions of the investee but does not control or joint control over those policies.

A joint venture is a joint arrangement established between the Group and other parties to have joint control over the net assets of the joint arrangement. The operating results and assets and liabilities of associates and joint venture are incorporated in these consolidated financial statements using the equity method of accounting. Under the equity method, an investment in an associate or a joint venture is initially recognized in the consolidated

statement of financial position at cost and adjusted thereafter to recognize the Group's share of profit or loss and other comprehensive income of the associate and joint venture as well as the distribution received. The Group also recognizes its share in the changes in the equities of associates and joint venture.

Any excess of the cost of acquisition over the Group's share of the net fair value of the identifiable assets, liabilities and contingent liabilities of an associate or a joint venture recognized at the date of acquisition is recognized as goodwill, which is included within the carrying amount of the investment. Any excess of the Group's share of the net fair value of the identifiable assets, liabilities and contingent liabilities over the cost of acquisition, after reassessment, is recognized immediately in profit or loss.

When necessary, the entire carrying amount of the investment (including goodwill) is tested for impairment as a single asset by comparing its recoverable amount (higher of the value in use or the fair value less costs to sell) with its carrying amount. Impairment loss is recognized when the recoverable amount exceeds the carrying amount of the investment. Any reversal of that impairment loss is recognized to the extent that the recoverable amount of the investment subsequently increases.

The Group discontinues the use of the equity method from the date when the Group ceases to have significant influence over an associate. When the Group retains an interest in the former associate, the Group measures the retained interest at fair value. The difference between the carrying amount of the associate at the date the equity method was discontinued and the fair value of any retained interest and any proceeds from disposing of a part interest in the associate is included in the determination of the gain or loss on disposal of the associate. In addition, the Group shall account for all amounts recognized in other comprehensive income in relation to that associate on the same basis as would be required if the associate had directly disposed of the related assets or liabilities. If the Group's ownership interest in an associate is reduced as a result of disposal, but the investment continues to be an associate, the Group should reclassify only a proportionate amount of the gain or loss previously recognized in other comprehensive income to profit or loss.

When the Group subscribes to additional shares in an associate or a joint venture at a percentage different from its existing ownership percentage, the resulting carrying amount of the investment differs from the amount of the Group's proportionate interest in the net assets of the associate or joint venture. The Group records such a difference as an adjustment to investments with the corresponding amount charged or credited to capital surplus. If the Group's ownership interest is reduced due to the additional subscription to the shares of associate or joint venture by other investors, the proportionate amount of the gains or losses previously recognized in other comprehensive income in relation to that associate or joint venture shall be reclassified to profit or loss on the same basis as would be required if the associate or joint venture had directly disposed of the related assets or liabilities.

When a consolidated entity transacts with an associate or a joint venture, profits and losses resulting from the transactions with the associate or joint venture are recognized in the

Group's consolidated financial statements only to the extent of interests in the associate or joint venture that are not owned by the Group.

## (10) Property, Plant and Equipment

Property, plant and equipment are measured at cost less accumulated depreciation and accumulated impairment losses. Costs include any incremental costs that are directly attributable to the construction or acquisition of property, plant and equipment.

Depreciation is computed using the straight-line method over the following estimated useful lives: buildings -5 to 50 years; machinery and equipment -3 to 5 years; transportation equipment -5 years; office equipment -3 to 5 years; and other equipment -3 to 15 years. The estimated useful lives, residual values and depreciation method are reviewed at the end of each financial year, with the effect of any changes in estimates accounted for on a prospective basis.

Any gain or loss arising on the disposal or retirement of property, plant and equipment is determined as the difference between the sales proceeds and the carrying amount of the asset; and is recognized in profit or loss.

#### (11) Intangible Assets

Intangible assets are carried at cost less accumulated amortization and accumulated impairment losses. Cost is the amount of cash or cash equivalents paid or the fair value of other consideration given to acquire an asset at the time of its acquisition or construction.

Computer software and franchise is amortized on an average basis over its estimated useful life of 3 years. Patents is amortized on an average basis over its estimated useful life of 20 years. The exchange of simulation entertainment equipment for profit-sharing right of ticket sales is amortized on an average basis over its estimated useful life of 5 to 10 years. If the fair value of the asset received cannot be measured reliably, its cost is measured at the carrying amount of the asset given up.

The estimated useful life and amortization method are reviewed at the end of each financial year, with the effect of any changes in estimate being accounted for on a prospective basis.

#### (12) <u>Impairment of Tangible and Intangible Assets</u>

At the end of each reporting period, the Group reviews the carrying amounts of its tangible and intangible assets to determine whether there is any indication that those assets have suffered an impairment loss. If any such indication exists, the recoverable amount of the asset is estimated in order to determine the extent of the impairment loss. When it is not possible to estimate the recoverable amount of an individual asset, the Group estimates the recoverable amount of the cash-generating unit to which the asset belongs. When a reasonable and consistent basis of allocation can be identified, corporate assets are also allocated to individual cash-generating units, or otherwise they are allocated to the smallest

group of cash-generating units for which a reasonable and consistent allocation basis can be identified.

Recoverable amount is the higher of fair value less costs to sell and value in use. In assessing value in use, the estimated future cash flows are discounted to their present value using a pre-tax discount rate which reflects the current market assessments of (a) the time value of money, and (b) the risks specific to the asset for which the estimates of future cash flows have not been adjusted.

If the recoverable amount of an asset or cash-generating unit is estimated to be less than its carrying amount, the carrying amount of the asset or cash-generating unit is reduced to its recoverable amount. An impairment loss is recognized immediately in profit or loss.

When an impairment loss is subsequently reversed, the carrying amount of the asset or a cash-generating unit is increased to the revised estimate of its recoverable amount; however, the increased carrying amount shall not exceed the carrying amount that would have been determined had no impairment loss been recognized for the asset or cash-generating unit in prior years. Any reversal of an impairment loss is recognized immediately in profit or loss.

#### (13) **Provisions**

Provisions are recognized when: (a) the Group has a present legal or constructive obligation as a result of a past event; (b) it is probable that the Group will be required to settle the obligation; and (c) a reliable estimate can be made on the amount of the obligation.

The amount recognized as a provision is the best estimate of the consideration required to settle the present obligation at the end of the reporting period, taking into account the risks and uncertainties surrounding the obligation. When a provision is measured using the cash flows estimated to settle the present obligation, its carrying amount is the present value of those cash flows.

#### (14) Employee Benefits

Short-term employee benefits are measured at the undiscounted amount of the benefits expected to be paid in respect of service rendered by employees in a period and should be recognized as expenses in that period when service is rendered.

For defined contribution plan, payments to the benefit plan are recognized as an expense when the employees have rendered service that entitling them to the contribution. For defined benefit plan, the cost of providing benefit is recognized based on actuarial calculations.

Net obligation under a defined benefit plan is defined as the present value of an amount of pension benefits that employees will receive upon retirement for services provided to the Group in current period or prior periods. The liability recognized in the balance sheet in respect of defined benefit plans is the present value of the defined benefit obligation at the balance sheet date less the fair value of plan assets. The net defined benefit obligation is

calculated annually by independent actuaries using the projected unit credit method. The discount rate is referencing to government bonds interest rates (at the balance sheet date).

Remeasurement under a defined benefit plan recognized in other comprehensive income is reflected immediately in retained earnings. Past service costs are recognized immediately in profit or loss.

#### (15) Financial Instruments

Financial assets and liabilities shall be recognized when the Group becomes a party to the contractual provisions of the instruments.

Financial assets and liabilities are initially recognized at fair value. Transaction costs that are directly attributable to the acquisition or issue of financial assets and financial liabilities (other than financial assets and financial liabilities at fair value through profit or loss) are added to or deducted from the fair value of the financial assets or financial liabilities, as appropriate, on initial recognition.

#### (16) <u>Financial Assets</u>

Ordinary purchases or sales of financial assets are recognized and derecognized on a settlement date basis.

Financial assets are classified as "Financial assets at fair value through profit or loss," "Held-to-maturity financial assets," "Financial assets carried at cost," "Debt investments with no active market," or "Loans and receivables" by nature.

#### A. Financial assets at fair value through profit or loss

Financial assets at fair value through profit or loss are stated at fair value at the end of the reporting period, with any gains or losses arising on remeasurement recognized in profit or loss. Such gains or losses include any dividends and interest received.

#### B. Held-to-maturity financial assets

Held-to-maturity investments are non-derivative financial assets with fixed or determinable payments and fixed maturity dates, and it is probable that the Group has the positive intent and ability to hold to maturity. Subsequent to initial recognition, held-to-maturity financial assets are measured at amortized cost using the effective interest method less any impairment.

#### C. Financial assets carried at cost

Financial assets carried at cost are investments in equity instruments that do not have a quoted market price in an active market and whose fair value cannot be reliably measured; financial assets are measured at cost, derivatives are linked to and must be settled by delivery of such unquoted equity instruments; and the Group do not have significant influence over these financial assets. Cost of investments sold are determined using the weighted moving-average method. In a subsequent period, if there is objective evidence that an impairment loss has been incurred, the amount of the impairment loss is

recognized. Such impairment losses shall not be reversed.

#### D. Debt investments with no active market

Debt investments with no active market are bond investments with fixed or determinable payments that are not quoted in an active market. Such financial assets are initially recognized at cost, and subsequently measured at amortized cost using the effective interest method, less any impairment.

# E. Loans and receivables

Loans and receivables are non-derivative financial assets with fixed or determinable payments that are not quoted in an active market. Financial assets, other than (a) financial assets at fair value through profit or loss; (b) available-for-sale financial assets; (c) financial assets of which the holder may not recover substantially all of its initial investment for reasons other than credit deterioration, are measured at amortized cost using the effective interest method less any impairment, except for those loans and receivables with immaterial discounted effect. The effective interest rate calculation includes discounts or premiums and transaction costs.

## F. Impairment of financial assets

Financial assets, other than those carried at fair value through profit or loss, are assessed for indicators of impairment at the end of the reporting period. Those financial assets are considered to be impaired when there is objective evidence that, as a result of one or more events that occurred after the initial recognition of the financial assets, their estimated future cash flows have been negatively affected.

The amount of the impairment loss is measured as the difference between the asset's carrying amount and the present value of the estimated future cash flows (including collateral and guarantee) discounted at the financial asset's original effective interest rate.

The carrying amount of the financial asset is reduced by the impairment loss directly for all financial assets with the exception of loans and receivables, where the carrying amount is reduced through the use of an allowance account. When loans and receivables are considered uncollectible, the allowance account is written off. Recoveries of amounts previously written off are credited against the allowance account when loans and receivables are subsequently collected.

If, in a subsequent period, the amount of the impairment loss decreases and the decrease can be related objectively to an event occurring after the impairment loss was recognized, the previously recognized impairment loss is reversed through profit or loss to the extent that the carrying amount of the financial assets at the date the impairment loss is reversed does not exceed the amortized cost were the impairment loss had not been recognized.

#### G. Derecognition of financial assets

The Group derecognizes a financial asset only when the contractual rights to the cash flows from the financial asset expire, or when it transfers the financial asset and substantially all the risks and rewards of ownership of the financial asset to another entity.

When derecognition a financial asset, the difference between the financial asset's carrying amount and the consideration received (or receivable) is recognized in profit or loss.

#### (17) Financial Liabilities and Equity Instruments

#### A. Classification as debt or equity

Debt and equity instruments issued by the Group are classified as either financial liabilities or as equity in accordance with 1) the substance of the contractual arrangements, and 2) the definitions of a financial liability and an equity instrument.

#### B. Equity instruments

An equity instrument is any contract that evidences a residual interest in the assets of the Group after deducting all of its liabilities. Equity instruments issued by the Group are recognized at the balance of proceeds received, net of direct issue costs.

#### C. Financial liabilities

Financial liabilities other than those held for trading purposes and designated as at fair value through profit or loss are subsequently measured at amortized cost at the end of each reporting period.

Financial liabilities at fair value through profit or loss are stated at fair value at the end of the reporting period, with any gains or losses arising on remeasurement being recognized in profit or loss.

#### D. Derecognition of financial liabilities

The Group derecognizes financial liabilities only when the obligations are discharged, cancelled, or expired. The difference between the carrying amount of the financial liability derecognized and the consideration paid (or payable) is recognized in profit or loss.

# (18) Share-based Payment

For the equity-settled share-based payment arrangements, the equity instruments are measured at the fair value on the grant date, and are recognized as compensation cost over the vesting period with a corresponding adjustment to equity. The fair value of the equity instruments is measured by an appropriate pricing model.

#### (19) Employees' Compensation and Directors' and Supervisors' Remuneration

Employees' compensation and directors' and supervisors' remuneration are recognized as expenses and liabilities, provided that such recognition is required under legal obligation or constructive obligation and those amounts can be estimated reliably. However, if the accrued amounts for employees' compensation and directors' and supervisors' remuneration are

different from the actual distributed amounts as resolved subsequently by the board of directors, the differences shall be recognized based on the accounting for changes in estimates.

#### (20) Income Tax

Income tax expense (benefit) for the period comprises current and deferred tax.

#### A. Current tax

The tax expense for the period comprises current and deferred tax. Income tax is recognized in profit or loss, except to the extent that it relates to items recognized in other comprehensive income or items recognized directly in equity, in which cases the tax is recognized in other comprehensive income or equity.

The current tax expense is calculated on the basis of the tax laws enacted or substantively enacted at the balance sheet date in the countries where the Group operates and generates taxable income. An additional 10% tax is levied on the unappropriated retained earnings and is recorded as income tax expense in the year the stockholders resolve to retain the earnings.

# B. Deferred tax

Deferred tax is recognized, using the liability method, on temporary differences arising between the tax bases of assets and liabilities and their carrying amounts in the financial statements. Deferred tax is determined using tax rate (and laws) that have been enacted or substantially enacted by the balance sheet date and are expected to apply when the related deferred income tax asset is realized or the deferred income tax liability is settled.

Deferred income tax assets are recognized only to the extent that it is probable that future taxable profit will be available to offset against which the temporary differences can be utilized. At each balance sheet date, unrecognized and recognized deferred income tax assets are reassessed.

#### C. Others

Income tax is recognized in profit or loss, except to the extent that it relates to items recognized in other comprehensive income or directly in equity, where the tax is also recognized in other comprehensive income or directly in equity, respectively.

Research and development expenses are recognized as income tax credits, which lead to a tax privilege for the Group.

#### (21) Government Grants

Government grants are recognized at the fair value only when there is reasonable assurance that (a) the Group will comply with any conditions attached to the grants and (b) the grants will be received.

Government grants related to income should be recognized as revenue in a rational and

systematic way over the periods when the related costs are expected to be incurred. However, the government grants that are not yet realized should be presented as deferred revenue. If no rational evaluating approach is available to recognize such government grants, then the amount of government grants should be recognized in full when received.

Government grants related to assets should be recognized as deferred revenue. If the government grants are related to depreciable assets, they should be recognized as revenue over the useful lives in proportions to which depreciation expenses on those assets are charged. If the government grants are not related to depreciable assets and if the government grants require certain obligations to be fulfilled, the enterprise should recognize such government grants over the periods in proportions to which the related costs are incurred by the enterprise to fulfill these obligations.

If the government grants are intended to compensate for expenses or losses that have already incurred, or are intended to give immediate financial support with no future related costs, the amount of government grants should be recognized in full when there is reasonable assurance that the grants will be received.

#### (22) Revenue and Expense Recognition

Income and expenses are recognized in the consolidated statements of comprehensive income when an increase or decrease in economic benefits can be measured reliably. Income includes revenues and gains, while expenses include costs, losses and other expenses. If the expenditures cannot generate future economic benefits, or if the future economic benefits do not meet the criteria for recognition as an asset, the expenditures should be recognized as expenses in the consolidated statements of comprehensive income.

Revenues is recognized when it is realized or realizable and earned, that is, when the earning process is complete or virtually complete. Expense is recognized when it is incurred.

The Group provides customized software development services. When the outcome of the transaction involving the rendering of services can be estimated reliably, revenue associated with the transaction shall be recognized by reference to the stage of completion of the transaction at the end of the reporting period. When the outcome of the transaction involving the rendering of services cannot be estimated reliably, revenue shall be recognized only to the extent of the costs incurred that are recoverable. If it is not probable that the costs incurred will be recovered, revenue is not recognized and the costs incurred are recognized as expenses.

If the outcome of the transaction involving the rendering of services is estimated to bear a loss, the loss should be recognized immediately. However, if the loss is estimated to be smaller in future years, the difference should be reversed and recognized as a gain in that year.

#### (23) <u>Earnings Per Share</u>

Basic earnings per share are calculated as net income divided by the weighted average number of common shares outstanding. Basic earnings per share are retrospectively adjusted to reflect the effect of the capitalization of stock dividends from capital reserve and retained earnings. For the purpose of calculating the diluted earnings per share, potentially dilutive common shares are deemed to have been converted into common stock at the beginning of the period, and the effect on the net income attributable to additional common shares outstanding is considered accordingly.

# 5. <u>CRITICAL ACCOUNTING JUDGMENTS AND KEY SOURCES OF ESTIMATION AND UNCERTAINTY</u>

The preparation of these consolidated financial statements requires management to make critical judgments in applying International Financial Reporting Standards endorsed by the FSC and make critical assumptions and estimates concerning future events. Judgments and estimates are continually evaluated and adjusted based on historical experience and other factors that are considered to be relevant. Actual results may differ from these estimates.

The following are information on key assumptions about the future and other key sources of estimation and uncertainty at the end of the reporting period. Such assumptions and estimates may have a significant risk of causing a material adjustment to the carrying amounts of assets and liabilities within the next financial year.

#### (1) Allowance for bad debts on receivables

The Group assesses the recoverable receivables and estimates its allowance for bad debts based on the credit quality of customers, the collectivity of accounts, and the past history on actual bad debt incurred. When there is an indication for potential uncollectability, an allowance for bad debts will be made. The identification of allowance for doubtful debts requires an estimate. If the expected future cash flow is differs from the original estimate, the difference will create a change in the carrying amount of accounts receivable and bad debts expenses for the year when change in estimate is made.

#### (2) Valuation of Inventory

Inventories are stated at the lower of cost or net realizable value, and the Group uses judgments and estimates to determine the net realizable value of inventory at the end of the reporting period.

Due to the rapid technological changes, the Group estimates the net realizable value of inventory for obsolescence and unmarketable items at the end of each reporting period. Impairment is recognized when cost of inventories is lower than its net realizable value. The net realizable value of the inventory is mainly determined based on assumptions of future demand within a specific time horizon.

## (3) Impairment of Tangible and Intangible Assets

In the process of evaluating the potential impairment of tangible and intangible assets other than goodwill, the Group is required to make subjective judgments in determining the independent cash flows, useful lives, expected future revenue and expenses related to the specific asset groups with the consideration of the nature of industry. Any changes in these estimates based on changed in economic conditions or business strategies could result in significant impairment charges or reversal in future years.

## (4) Realization of Deferred Income Tax Assets

Deferred tax assets are recognized to the extent that it is probable that future taxable profits will be available against which those deferred tax assets can be utilized. Assessment of the realization of the deferred tax assets requires the Group's subjective judgments and estimates, including the future revenue growth and profitability, tax holidays, the amount of tax credits can be utilized and feasible tax planning strategies. Any changes in the global economic environment, the industry trends and relevant laws and regulations could result in significant adjustments to the deferred tax assets.

## (5) Accrued Pension Liabilities

When calculating the present value of defined benefit obligation, the Group should use judgments and estimates to determine relevant actuarial assumptions at the end of the reporting period. Actuarial assumptions comprise the discount rate and expected rate of return on plan assets. Changes in any actuarial assumptions may have a material impact on the amount of defined benefit obligation.

#### (6) Share-based Payment

Equity-settled share-based payments are measured at the fair value of equity instruments in accordance with the given terms to determine the best pricing model. Parameters used for the estimation of the pricing model including stock options' expected duration, expected volatility, expected dividend yield, and other assumptions.

#### (7) Recognition of profits and losses from construction contract project

When the outcome of a construction contract can be reliably estimated, the contract revenue and costs associated with the construction contract should be recognized as income and expenses at the end of the reporting period using the percentage of completion method. Transactions can be reliably estimated only when all of the following criteria is met:

- A. The amount of income can be reliably measured.
- B. It is probably that the economic benefits associated with the transaction will flow into the Group.
- C. The cost and the project completion percentage can be reliably estimated at the end of the reporting period.
- D. The costs attributable to the contract can be clearly identified and reliably measured.

Most of the construction contracts entered by the Group are fixed in contract prices. However, depending on customer's request, change in scope and prices may be required. Any changes in project scope or prices will affect the determination of the revenue, contract

cost attribution, and the estimated cost expected to complete, including changes in software, equipment, testing and labor costs, and estimates of total number of workweeks calculated based on the percentage of completion. All these factors will affect the Group's recognition of the profit or loss of a construction contract project.

#### (8) Changed The Useful Life of Depreciation Assets

The Company's buildings are structured with a steel-reinforced concrete construction. After considering the main structure and actual usage of the buildings, the buildings were assessed to have a longer than expected useful life. Therefore, to be in compliance with the consumption of the future economic benefits of the buildings, the Company has re-considered the estimated useful life of these buildings. In response to the buildings' current status and future economic benefits, the Board of Directors resolved to change the useful life from 20 years to 50 years on December 30, 2015, which was effective in 2016. The change of the estimated useful life decreased depreciation expenses by NT\$3,622 thousand in 2016, with the effect of changes in estimates accounted for on a prospective basis.

## 6. DETAILS OF SIGNIFICANT ACCOUNTS

## (1) Cash and Cash Equivalents

_	December 31, 2017	December 31, 2016
Cash	\$905	\$850
Checking accounts	53	53
Demand deposits	296,821	197,687
Foreign currency demand deposits	54,844	46,027
Cash equivalents	358,024	237,604
Total	\$710,647	\$482,221

Cash equivalents, for the purpose of meeting short-term cash commitments, consist of highly liquid time deposits and short-term investments that are readily convertible to known amounts of cash that are subject to an insignificant risk of changes in value.

### (2) Financial Assets at Fair Value through Profit or Loss-Current

Held for Trading Financial Assets	December 31, 2017	December 31, 2016
Beneficiary certificates	\$226,727	\$135,675
Publicly traded stocks	4,240	
	\$230,967	\$135,675

#### (3) Debt Investments with No Active Market

December 31, 2017	December 31, 2016

Time deposits	\$196,066	\$533,600
1		

Time deposits represent deposits with maturities more than three months.

# (4) Accounts Receivables and Long-term Accounts Receivables

	December 31, 2017	December 31, 2016
Accounts receivable-current	\$225,968	\$313,390
Less: Allowance for doubtful receivables	-	(985)
Accounts receivable, net	\$225,968	\$312,405
Accounts receivable-related parties	\$-	\$25,681
Less: Allowance for doubtful receivables		
Accounts receivable-related parties, net	\$-	\$25,681
	December 31, 2017	December 31, 2016
Long-term accounts receivable	\$28,215	\$18,559
Less: Allowance for doubtful receivables	(18,559)	(18,559)
Long-term accounts receivable, net	\$9,656	\$-

In principle, the payment term granted to customers is normally 60 days from the invoice date. The allowance for bad debts is assessed by reference to the collectability of receivables, taking into account of account aging analysis, historical collection experience and current financial condition of customers.

Except for the impaired balances, for the rest of accounts receivable, the account aging analysis at the end of the reporting period is summarized in the following table. Accounts receivables include amounts that are past due but for which the no allowance for doubtful receivables is recognized. As of the date of balance sheets, the Group does not hold any collateral for accounts receivables.

Aging analysis of accounts receivab		Dogombor 21 2016
Nicken and decomposition in d	December 31, 2017	December 31, 2016
Neither past due nor impaired	\$125,173	\$242,903
Past due but not impaired	704	
within 30 days		- 211
31-90 days	2,313	211
91-180 days	2,040	18,088
over 181 days	105,394	76,884
Total	\$235,624	\$338,086
Movements of the allowance for do	ubtful receivables	
	2017	2016
Balance at January 1	(\$19,544)	(\$19,544)
Amount written off during the year	85	-
Balance transfer to revenue during the	ne 900	
year	900	
Balance at December 31	(\$18,559)	(\$19,544)
(5) <u>Construction Receipts Receivable</u>	(Payable)	
	December 31, 2017	December 31, 2016
Aggregate costs incurred plus		
recognized profits	\$1,466,281	\$1,001,179
Less: Progress billings	(1,119,801)	(727,504)
Net balance sheet position for		
construction in progress	\$346,480	\$273,675
Presented as:		
Construction Receipts Receivable	\$440,021	\$279,410
Construction Receipts Payable	(93,541)	(5,735)
	\$346,480	\$273,675

## (6) **Inventories**

	December 31, 2017	December 31, 2016
Raw materials	\$260	\$618
Supplies	59,392	36,815
Work in process	13,626	12,749
Finished goods	2,558	7,673
Merchandise	2,470	3,415
Simulator ride materials	110,809	89,073
Less: Allowance for losses		
Total	\$189,115	\$150,343

## (7) Held-to-maturity Financial Assets-noncurrent

Held-to-maturity financial assets	December 31, 2017	December 31, 2016	
Non-publicly traded stocks -			
Preferred shares	\$35,570	\$33,900	

Preferred shares are financial assets with fixed or determinable payments and fixed maturity dates, and that the Group has the positive intent and ability to hold to maturity. Preferred shares held are classified as Held-to-maturity Investment.

#### (8) Financial Assets Carried at Cost-noncurrent

Financial Assets Carried At Cost	December 31, 2017	December 31, 2016	
Non-publicly traded equity			
instruments	\$17,856	\$25,356	

Equity instruments are not traded in an active markets, and the Group cannot obtain sufficient information about the industry and the relevant financial information of the investee company. Therefore, it is not possible to reasonably and reliably measure the fair value of equity instruments that are classified as Financial Assets Carried At Cost.

Because the equity instruments of Jump Media Co., Ltd. have gone listed on Taiwan emerging stock market since April 7, 2017, the Group has reclassified the above investments from financial assets carried at cost - noncurrent to financial assets at fair value through profit or loss-current during the period.

### (9) Investments Accounted for Using Equity Method

There is no material joint venture and associate of the Group. The carrying amount of the Group's interests in all individually immaterial associates and related share of the operating results are summarized below:

			Carrying Amount		Carrying Amount			hip and Voting by the Group
Name of Associate	Principal Activities	Place of Incorporation and Operation	December 31, 2017	December 31, 2016	December 31, 2017	December 31, 2016		
Brogent Japan Entertainment Corporation	Development and sales of simulator rides and related peripheral products in Japan	August 2016 Tokyo, Japan	\$8,061	\$6,640	40%	50%		
			201	7		2016		
N	let Income (Loss)			(\$1,238)		(\$270)		
	Other comprehensive income tax	e (loss) for		\$81		(\$632)		
	otal Comprehensive Incom for The Year	ne (Loss)		(\$1,157)		(\$902)		

# (10) Property, Plant and Equipment

	Land	Buildings	Machinery and Equipment	Transportation Equipment	Office Equipment	Other Equipment	Equipment Under Installation and Construction in Progress	Total
Cost								
Balance at January 1	\$139,868	\$632,213	\$11,620	\$1,140	\$37,158	\$67,023	\$48	\$889,070
Additions	-	1,377	7,334	59	3,834	4,135	60,577	77,316
Disposals	-	-	-	-	-	(200)	-	(200)
Reclassifications						1,463	114,718	116,181
Balance at December 31	139,868	633,590	18,954	1,199	40,992	72,421	175,343	1,082,367
Accumulated Depreciation and Impairment								
Balance at January 1	-	45,069	7,594	284	17,870	13,539	-	84,356
Depreciation	-	24,123	3,093	241	8,814	10,455	-	46,726
Disposals						(156)		(156)
Balance at December 31		69,192	10,687	525	26,684	23,838		130,926
Balance at December 31, net	\$139,868	\$564,398	\$8,267	\$674	\$14,308	\$48,583	\$175,343	\$951,441
Balance at January 1, net	\$139,868	\$587,144	\$4,026	\$856	\$19,288	\$53,484	\$48	\$804,714

				2	016			
	Land	Buildings	Machinery and Equipment	Transportation Equipment	Office Equipment	Other Equipment	Equipment Under Installation and Construction in Progress	Total
Cost								
Balance at January 1	\$-	\$153,278	\$11,034	\$1,140	\$20,669	\$22,622	\$395,961	\$604,704
Additions	139,868	57,255	586	-	11,891	37,807	38,243	285,650
Reclassifications		421,680			4,598	6,594	(434,156)	(1,284)
Balance at December 31	139,868	632,213	11,620	1,140	37,158	67,023	48	889,070
Accumulated Depreciation and Impairment								
Balance at January 1	-	26,424	5,470	56	10,013	5,694	-	47,657
Depreciation		18,645	2,124	228	7,857	7,845		36,699
Balance at December 31	_	45,069	7,594	284	17,870	13,539		84,356
Balance at December 31, net	\$139,868	\$587,144	\$4,026	\$856	\$19,288	\$53,484	\$48	\$804,714
Balance at January 1, net	\$-	\$126,854	\$5,564	\$1,084	\$10,656	\$16,928	\$395,961	\$557,047

2016

- A. As of December 31, 2017, the company has reclassified equipment under installation and construction in progress from prepayment for the amount of NT\$114,470 thousand. In January 2017, the equipment has arrived at the warehouse and passed the inspection for acceptance. In the first quarter of 2017, the internal management has decided to transfer the materials for self-use after assembly test.
- B. Research and Testing Center Phase 2 that the Company invested in Kaohsiung Software Technology Park was completed and ready for intended use in March 2016. Related costs have been reclassified to buildings during the period accordingly.
- C. In January, 2016, Brogent Mechanical Inc., a subsidiary of the Company, has purchased land and plant amounting to NT\$168,000 thousand.
- D. The significant components of the Group's buildings include main plants, electricity, decoration, plumbing and drainage, extinguishing protection and air conditioning equipment. The related depreciation for Group's building components is calculated using the estimated useful lives of 50 years, 20 years, 10 years, 10 years and 8 years, respectively.
- E. Part of the land owns by Brogent Mechanical Inc. which locates in Zhongshan Rd., Xinwu Dist., Taoyuan City is used solely for farming purpose. In accordance with the regulations, the farmland is owned and registered in the name of an individual. However, Brogent Mechanical Inc. has obtained the agreement of the counterparty that at any time as the request of Brogent Mechanical Inc., the counterparty shall change the registration of the land to Brogent Mechanical Inc., or other person designated by Brogent Mechanical Inc.,

without any consideration. As of December 31, 2017, the farmland amounting to NT\$2,202 thousand was mainly used for plants, was accounted for 1.6% of the total land areas of the Group.

- F. The amount of capitalized interest for the years ended December 31, 2017 and 2016 was NT\$0 thousand and NT\$1,274 thousand, respectively.
- G. Please refer to Note 8 for details note disclosure for topics of pledged property, plant and equipment.

## (11) <u>Intangible Assets</u>

			2017		
	Computer			Profit sharing	
	Software	Patent	Franchise	right	Total
Cost					
Balance at January 1	\$60,105	\$325	\$14,600	\$113,037	\$188,067
Additions	6,413	302			6,715
Balance at December 31	66,518	627	14,600	113,037	194,782
Accumulated amortization					
and impairment	24.106	50	4.202	10.262	20.012
Balance at January 1	24,106	52	4,392	10,362	38,912
Amortization	19,489	108	4,813	11,303	35,713
Balance at December 31	43,595	160	9,205	21,665	74,625
Balance at December 31, net	\$22,923	\$467	\$5,395	\$91,372	\$120,157
Balance at January 1, net	\$35,999	\$273	\$10,208	\$102,675	\$149,155
			2016		
	Computer			Profit sharing	
	Software	Patent	Franchise	right	Total
Cost					
Balance at January 1	\$24,119	\$-	\$-	\$-	\$24,119
Additions	38,422	325	232	15,763	54,742
Disposals	(2,436)	-	-	-	(2,436)
Reclassifications	-	-	14,368	97,274	111,642
Balance at December 31	60,105	325	14,600	113,037	188,067

Accumulated amortization					
and impairment					
Balance at January 1	10,132	-	-	-	10,132
Amortization	16,410	52	4,392	10,362	31,216
Disposals	(2,436)				(2,436)
Balance at December 31	24,106	52	4,392	10,362	38,912
Balance at December 31, net	\$35,999	\$273	\$10,208	\$102,675	\$149,155
Balance at January 1, net	\$13,987	\$-	\$-	\$-	\$13,987

The Company has entered into a construction contract for indoor playground equipment of a theme park. As stated in the contract, the Company has agreed to exchange the simulation entertainment equipment for the right to share profits generated from sales of the theme part tickets ("profit sharing right"). The cost of profit sharing right was measured at the carrying amount of the simulation entertainment equipment given up.

Since February 2016, profit sharing right was amortized on an average basis over simulation entertainment equipment's estimated useful life of 10 years. Refer to Note 6(22) for the details note disclosure on profit sharing right, and Notes 9(4) and 9(5) for details note disclosure in relation to the related contract commitments.

## (12) Other Current and Noncurrent Assets

	December 31, 2017	December 31, 2016
Other financial assets	\$55,983	\$148,620
Tax refund receivable	356	20,599
Temporary payments	-	6,239
Prepayments for equipment	-	2,543
Others	91,180	10,916
Other prepayment-noncurrent	6,426	2,665
Total	\$153,945	\$191,582
_	December 31, 2017	December 31, 2016
Current portion	\$41,607	\$163,123
Noncurrent portion	112,338	28,582
Total	\$153,945	\$191,582

Please refer to Note 8 for discussion around other financial assets used as collateral.

## (13) **Short-Term Loans**

	I	December 31, 2017	December 31, 2016
	Line of credit borrowings	\$-	\$20,000
	Annual interest rate	-	1.700%
	Short-Term Loans is maintained for w	orking capital purpose.	
(14)	Other Payables		
	I	December 31, 2017	December 31, 2016
	Accrued payroll	\$69,289	\$43,407
	Payables on equipment	805	3,542
	Accrued insurance	2,337	2,604
	Accrued professional fee	1,388	1,083
	Accrued pension	1,159	1,262
	Others	21,123	25,888
	Total	\$96,101	\$77,786
(15)	Long-term Bank Loans	December 31, 2017	December 31, 2016
	Secured Loans		
	Taiwan Cooperative Bank:		
	Loan period from April 2016 to October	er	
	2031; monthly repayment of interest		
	at an annual rate of 1.57%~1.82%		
	effective in April 2016, with monthly	y	
	repayment of principal.	\$217,050	\$230,897
	CTBC Bank:		
	Loan period from January 2016 to		
	January 2032; monthly payment of		
	interest at an annual rate of 1.94%		
	~2.00% effective in January 2016,		
	with quarterly repayment of principa	1. 114,000	120,000

Loan period from September 2017 to September 2020; monthly payment of interest at an annual rate of 1.908% effective in September 2017, 40,000 with quarterly repayment of principal. Loan period from November 2017 to November 2020; monthly payment of interest at an annual rate of 1.908% effective in November 2017, with 10,000 quarterly repayment of principal. 381,050 350,897 Less: Current portion (21,681)(38,576)\$342,474 Noncurrent liabilities \$329,216

The Group's land and buildings were used as first-priority mortgage collateral is securing the loans. Details are summarized in Note 8.

## (16) Pensions

	2017	2016
Defined benefit pension costs	\$319	\$410
Defined contribution pensions	7,714	7,598
Total	\$8,033	\$8,008

- A. The Company has a defined benefit plan under the Labor Standards Law that provides benefits based on an employee's length of service and average monthly salary for the six-month period prior to retirement. The Company makes monthly contributions to the retirement fund deposited with Bank of Taiwan, the trustee, under the name of the independent retirement fund committee. Before the end of each year, the Company assesses the balance in the Funds. If the amount of the balance in the Funds is insufficient to pay-off retirement benefits for employees who conform to retirement requirements in the next year, the Company is required to fund the difference in one appropriation that should be made before the end of March of the next year. The Funds are operated and managed by the government's designated authorities; as such, the Company does not have any right to intervene in the investments of the Funds. As of December 31, 2017 and 2016, the Company's pension account balance was NT\$1,487 thousand and NT\$1,236 thousand, respectively.
- B. Reconciliation on the present value of defined benefit obligation and the fair value of plan assets were as follows:

	December 31, 2017	December 31, 2016
Present value of defined benefit obligation	\$9,331	\$8,416

Fair value of plan assets		(1,496)		
Accrued pension liabilities		\$7,835	\$7,172	
C. Movements in net defined benefit liability	(asset) were as fo	llows:		
·	Present Value		Net Defined	
	of the Defined	Fair Value of	Benefit	
	Benefit Obligation	the Plan Assets	Liability(Asset)	
Balance at January 1, 2017	\$8,416	(\$1,244)	\$7,172	
Service cost	196	-	196	
Net interest expense (income)	147	(23)	124	
Recognized in profit or loss	343	(23)	320	
Remeasurement			_	
Actuarial loss (gain) of return on plan assets	-	11	11	
Actuarial loss (gain) from changes in financial assumptions	332	-	332	
Actuarial loss (gain) from experience				
adjustments	240		240	
Recognized in other comprehensive income	572	11	583	
Contributions by the Company	-	(240)	(240)	
Balance at December 31, 2017	\$9,331	(\$1,496)	\$7,835	
Balance at January 1, 2016	\$8,576	(\$1,000)	\$7,576	
Service cost	276	-	276	
Net interest expense (income)	154	(20)	134	
Recognized in profit or loss	430	(20)	410	
Remeasurement				
Actuarial loss (gain) of return on plan assets	-	13	13	
Actuarial loss (gain) from changes in financial assumptions	65	-	65	
Actuarial loss (gain) from experience				
adjustments	(655)		(655)	
Recognized in other comprehensive income	(590)	13	(577)	
Contributions by the Company		(237)	(237)	
Balance at December 31, 2016	\$8,416	(\$1,244)	\$7,172	

Through the defined benefit plans under the Labor Standards Law, the Company is exposed to the following risks:

(1) Investment risk: The pension funds are invested in equity and debt securities, bank

deposits, and etc. The investment is conducted at the discretion of the government's designated authorities or under the mandated management. However, under the Labor Standards Law, the rate of return on assets shall not be less than the average interest rate on a two-year time deposit published by the local banks; the government is responsible for any shortfall in the event that the rate of return is less than the required rate of return.

- (2) Interest risk: A decrease in the government bond interest rate will increase the present value of the defined benefit obligation; however, this will be partially offset by an increase in the return on the debt investments of the plan assets.
- (3) Salary risk: The present value of the defined benefit obligation is calculated by reference to the future salaries of plan participants. As such, an increase in the salary of the plan participants will increase the present value of the defined benefit obligation.

#### D. Actuarial assumptions:

	December 31, 2017	December 31, 2016
Discount rate	1.50%	1.75%
Future salary increase rate	2.00%	2.00%

In scenario where a reasonable fluctuation in each of the significant actuarial assumptions occur, considering all other assumptions remain constant, the present value of the defined benefit obligation would increase (decrease) as follows:

	December 31, 2017	December 31, 2016
Discount rate		
0.25% increase	(\$332)	(\$318)
0.25% decrease	\$346	\$331
Future salary increase rate		
1% increase	\$1,452	\$1,401
1% decrease	(\$1,255)	(\$1,199)

The sensitivity analysis presented above may not be a representative of the actual change in the present value of the defined benefit obligation as it is unlikely that the change in assumptions would occur in isolation of one another and the assumptions may be correlated.

	December 31, 2017	December 31, 2016
The expected contributions to the plan	_	
for the next year	\$240	\$240
The average duration	17 years	18 years

E. The new pension plan under the Labor Pension Act which became effective on July 1, 2005, is deemed a defined contribution plan. The employees with R.O.C. nationality can choose to continue to use the Labor Standards Law's pension regulations, or be subject to the pension mechanism under the Labor Pension Act, and their seniority prior to the enforcement of this Act shall be maintained. The Company and its domestic subsidiaries have made monthly contributions equal to 6% of each employee's monthly salaries and wages to the employees' individual pension accounts at the Bureau of Labor Insurance. For defined contribution plan, payments to the benefit plan are recognized as an expense.

## (17) Capital Stock

	December 31, 2017	December 31, 2016
Authorized capital	\$500,000	\$500,000
Issued capital	\$446,780	\$446,780

As of December 31, 2017, the authorized shares were 50,000 thousand shares, including 2,000 thousand shares reserved for employee stock options. A holder of issued shares with par value of NT\$10 per share is entitled to vote and to receive dividends. The issued and paid shares were 44,678 thousand shares as of the date of the consolidated financial statements

In order to gather strategic investors, the issuance of 6,000 thousand shares at a premium of NT\$240 per share by private placement had been resolved at the interim shareholders' meeting on December 19, 2014. To fulfill the needs of future operation and enhancing the working capital, the issuance of not more than 3,300 thousand shares by private placement had been resolved at the general shareholders' meeting on June 11, 2014. The privately placed shares may be issued in one or several installments (not more than two times) within one year after the resolution of the shareholders' meeting. The shareholders' meeting authorized the Board of Directors with full power and authority to handle private placement related matters. The record date determined by the resolution of the Board of Directors was June 4, 2015, with 1,030 thousand shares being issued by private placement at a premium of NT\$308 per share, and the aforementioned issuance of new shares had already been registered. As of the date of the consolidated financial statements, 7,030 thousand shares are issued by private placement. All of the rights and obligations for the privately placed shares are consistent with those for the issued common shares of the Company. However, except for being transferred to a transferee meeting the requirement under Article 43-8 of the Securities and Exchange Act, the privately placed shares cannot be sold within three years after delivery of shares.

## (18) Additional Paid-in Capital

Under the R.O.C. Company Law, except for covering accumulated deficit or issuing new shares or cash to shareholders, the capital reserve shall not be used for any other purpose. Unless the legal reserve is insufficient, the capital reserve should not be used to cover accumulated deficit.

The capital reserve arising from paid-in capital in excess of par value on issuance of common stocks and donations can be used to issue new shares or cash to shareholders by the special resolution of the shareholders' meeting, provided that the Company has no accumulated deficit. Further, the amount of capital reserve to be capitalized mentioned above should not exceed 10% of the paid-in capital each year.

## (19) Retained Earnings and Dividend Policy

A.If there are net profits of each fiscal year, the Company shall set aside 5% to15% of the profits as employees' compensations and no more than 2% as directors' and supervisors' remuneration; however, the Company shall first offset the accumulated deficits, if any. The employees' compensations referred above are able be paid in stocks or cash, and the employees include the employees of affiliated companies, who are qualified for certain conditions set by Board of Directors.

When allocating the net profits for each fiscal year, the Company shall first pay all taxes, offset its losses in previous years, and set aside a legal capital reserve at 10% of the profits left over, until the accumulated legal capital reserve has equaled the total capital of the Company. The remainder together with undistributed earnings accrued from prior years ("Accumulated Distributable Earnings") shall be set aside or reverse special capital reserve in accordance with relevant laws or regulations, or reserve for specific business purpose. And the remaining is distributed as dividends and the appropriation proposed by the Board of Directors and to be approved by the shareholders' meeting.

As the Company operates in a volatile business environment and is in the stable growth stage, the residual dividend policy is adopted taking into consideration the Company's operation expansion, working capital and long-term financial planning. The Company measures future capital needs through future capital budgeting, then use retained earnings to fund its capital needs. The remainder will be distributed by way of cash dividend or stock dividend, and the cash dividend shall not be less than 10% of total dividends.

- B. Under the R.O.C. Company Law, the Company shall not pay dividends or bonuses when there is no profit. Except for covering accumulated deficit or issuing new shares or cash to shareholders, the legal reserve shall not be used for any other purpose. The use of legal reserve for the issuance of stocks or cash to shareholders is permitted, provided that the balance of the reserve exceeds 25% of the Company's paid-in capital.
- C. Pursuant to existing regulations, the Company is required to set aside additional special capital reserve equivalent to the net debit balance of the other components of stockholders' equity. For the subsequent decrease in the deduction amount to stockholders' equity, any special reserve appropriated may be reversed to the extent that the net debit balance reverses.
- D.The appropriations of earnings for 2016 had been resolved at the shareholders' meeting on May 31, 2017. The appropriations were as follows:

2016

	Amount	Dividends Per Share (NT\$)
Legal reserve	\$10,135	
Cash dividends	110,610	\$2.50
Total	\$120,745	

E. The appropriations of earnings for 2017 had been approved in the meeting of the Board of Directors held on March 12, 2018 and are to be presented for approval in the shareholders' meeting. The appropriations were as follows:

	2017		
	Amount	Dividends Per Share (NT\$)	
Legal reserve	\$26,567		
Special reserve	4,049		
Reserve special reserve	(751)		
Cash dividends	176,976	\$4.00	
Stock dividend	88,488	2.00	
Total	\$295,329		

# (20) Treasury Stock

In order to retain and recruit talents, motivate employees and enhance their centripetal force, the Company has repurchased 1,000 thousand shares at the price of NT\$249.5 to NT\$283 per share during the period from July 23 to September 1, 2015 for the total amount of NT\$266,072 thousand. As of December 31, 2017, the Company had 44,244 thousand shares outstanding.

No treasury shares transactions were occurred for the years ended December 31, 2017.

The appropriations of treasury stocks transferred to employees had been approved in the meeting of the Board of Directors on January 27, 2016.

A. The details of employee stock options referred above were as follows:

Type of agreement	Grant date  Grant date  Granted numbers (thousand shares)		Vesting conditions
Treasury stocks transferred to employees	2016.1.27	566	Vested

B. The details of the share-based payments referred above were as follows:

	2016			
Stock options	Numbers (thousand shares)	Weighted-average price (NT\$)		
Issued options at January 1	-	<b>\$</b> -		
Stock options granted in current period	566	266.07		
Options exercised in current period	(566)	266.07		
Issued options at December 31				
Options exercisable at December 31	-			

C. The fair value of stock options referred above was estimated at the granted date using Black-Scholes Model. The relevant information was as follows:

Type of Agreement	Grant Date	Stock Price	Exercise Price	Volatility	Expected life ( year )	Risk-free Interest Rate	Fair Value Per Option
Treasury stocks transferred to employees	2016.1.27	268	266.07	46.21%	0.1151	0.21%	\$17.70

- D. The Company recognized the compensation costs amounting to NT\$10,018 thousand at the grant date.
- E. The expense incurred by the transaction of share-based payment in equity was NT\$452 thousand.

## (21) Share-based Payment

A.Brogent Global Inc.

(1) As of 31 December, 2017, Brogent Global Inc. has issued the following employee share options:

Items	Grant Date	Units	Option lifetime	Exercise price
2017 Employee stock option	2017.02.20	500	2017.02.20~ 2027.02.20	NT \$10

- (2) Brogent Global Inc. recognized its employee share options as an operating expense; with related additional paid-in capital amounting to NT\$310 thousand due to the above issued employee stock option.
- (3) Brogent Global Inc. estimated the fair value of employee stock option using Binomial Option Pricing Model with the follows assumptions:

# 2017 Employee share option plan

Dividend ratio	-%
Expected volatility	38.06%
Risk-free interest rate	1.1214%
Expected life	10 years
Fair value at grant date	NT\$ 1.82

## B. Brogent Mechanical Inc.

(1) As of 31 December, 2017, Brogent Mechanical Inc. has issued the following employee share option:

Items	Grant Date	Units	Option lifetime	Exercise price
2016 Employee stock option	2016.11.10	250	2016.11.10~ 2026.11.10	NT \$10

- (2) Due to the above issued employee stock option, Brogent Mechanical Inc. has recognized its employee share options as an operating expense, with related additional paid-in capital amounting for the ended December 31, 2017 and 2016 at NT\$194 and NT\$27 thousand, respectively.
- (3) Brogent Mechanical Inc. estimated the fair value of employee stock option using Binomial Option Pricing Model with the follows assumptions:

	2016 Employee share option plan	
Dividend ratio	-%	
Expected volatility	38.17%	
Risk-free interest rate	1.0692%	
Expected life	10 years	
Fair value at grant date	NT\$ 1.97	

## (22) <u>Net Revenue</u>

Items	2017	2016
Construction contract revenue	\$1,436,045	\$818,109
Mobile phone software revenue	-	57
Royalty revenue	-	25,308
Service and maintenance revenue	56,074	17,043
Sales revenue	3,889	6,837
Profit sharing of ticket sales	18,461	14,316
Total	\$1,514,469	\$881,670

## (23) Other Gains and Losses

Loss on financial assets at fair value through profit or		
loss	(\$2,400)	(\$515)
Net currency exchange gain	(46,404)	(6,841)
Gain on disposal of investment	-	2,405
Loss on disposal of property, plant and equipment	(44)	-
Other gains	36,445	23,789
Other losses	(508)	(177)
Total	(\$12,911)	\$18,661

# (24) Additional Information of Expenses by Nature

	2017		
Items	Cost of Revenue	Operating Expenses	Total
Employee benefit expense			
Salaries and wages	\$31,681	\$170,890	\$202,571
Labor/Health insurance expenses	3,312	11,249	14,561
Pension costs	1,762	6,271	8,033
Other employee benefit expenses	1,827	7,879	9,706
Total	\$38,582	\$196,289	\$234,871
Depreciation expense	\$7,017	\$39,709	\$46,726
Amortization expense	\$23,744	\$11,969	\$35,713
		2016	
Items	Cost of Revenue	Operating Expenses	Total
Employee benefit expense			_
Salaries and wages	\$34,427	\$145,699	\$180,126
Labor/Health insurance expenses	2,782	10,578	13,360
Pension costs	2,068	5,940	8,008
Other employee benefit expenses	1,941	8,697	10,638
Total	\$41,218	\$170,914	\$212,132
Depreciation expense	\$4,831	\$31,868	\$36,699
Amortization expense	\$20,812	\$10,404	\$31,216

As of December 31, 2017 and 2016, the number of the Company's employees was 217 and 242, respectively. The headcount is consistent with the calculation basis of employee benefit expense recognized above.

The accrued amounts of employees' compensation and directors' and supervisors' remuneration for 2017 and 2016 based on income before employees' compensation and directors' and supervisors' were estimated by a pre-determined ratio. The board of directors

has decided to issue compensation of employees and remuneration of directors and supervisors amounting to NT\$28,115 thousand and NT\$5,907 on March 12, 2018, and NT\$13,647 thousand and NT\$2,729 thousand on March 14, 2017, for year ended December 31, 2017 and 2016, respectively. There is no material difference between the aforesaid amounts to be allocated and the amount has been respectively recognized as expenses in the year incurred.

The accrued amounts of employees' compensation and directors' and supervisors' remuneration were recognized as expenses. If the actual distribution amounts that are subsequently resolved by the shareholders' meeting differ from the accrued amounts, the differences should be recognized in profit or loss in next year. The information about the appropriations of employees' compensation and directors' and supervisors' remuneration as proposed by the Board of Directors and resolved by the shareholders' meeting will be posted in the "Market Observation Post System" at the website of Taiwan Stock Exchange.

#### (25) Income Tax

A. Income tax expense recognized in profit or loss consisted of the following:

	2017	2016
Current tax:		
Current tax on profits for the period	\$52,975	\$28,497
Additional income tax on unappropriated		
earnings	49	4
Current adjustments on prior years tax		
estimation	(1,186)	(1,064)
Total current tax	51,838	27,437
Deferred tax:		
The origination and reversal of temporary		
differences	4,544	(3,980)
Loss carryforwards		15
Total deferred tax	4,544	(3,965)
Income tax expense	\$56,382	\$23,472

A reconciliation of income before income tax and income tax expense recognized in profit or loss was as follows:

2017	2016

Income before income tax	\$327,563	\$129,584
Income tax expense at the statutory rate (17%)	\$62,202	\$21,588
Tax-exempt income and non- exempt expense in		
taxable purposes		
Tax-exempt income	(1,342)	-
Non- exempt expense	300	114
Movement of unrecognized temporary differences	(320)	515
Unrecognized loss carryforwards	141	3,616
The origination and reversal of temporary		
differences	-	(1,676)
Changes in. accounting estimates of realizability		
of deferred income tax assets	-	360
Loss carryforwards	(3,462)	15
Income tax adjustments on prior years	(1,186)	(1,064)
Additional income tax on unappropriated earnings	49	4
Income tax expense recognized in profit or loss	\$56,382	\$23,472

According to the Income Tax Act revised in January 2018, income tax ratio for profit-seeking enterprise has been adjusted from 17% to 20%; the change will be effective from 2018. In addition, additional income tax ratio on unappropriated earnings has been adjusted from 10% to 5%. It is expected that the change in the tax rate would have increased (or decreased) the deferred income tax assets and the deferred income tax liabilities for the years ended December 31, 2017 by NT\$1,128 thousand and NT\$0, respectively.

## B. Income tax expense recognized in other comprehensive income:

	2017	2016
Deferred income tax expense (benefit)		
Remeasurement of defined benefit plans	(\$99)	\$99
Exchange differences arising on translation of		
foreign operations	329	(469)
	\$230	(\$371)

C. Changes in deferred income tax assets or liabilities due to temporary differences and loss carryforwards:

			2017		
	January	Recognize in	Recognize in other	Foreign exchange	December
	1,2017	profit or loss	comprehensive profit	adjustments	31,2017
			or loss		
Temporary differences					
Unrealized defined					
benefit pensions	\$495	\$13	\$-	\$-	\$508
Loss on valuation of					
accounts receivable	689	237	-	-	926
Unrealized exchange					
loss (gains)	1,032	1,414	-	-	2,446
Depreciation expense	1,666	(24)	-	-	1,642
Loss (gain) on					
investment using					
equity method	444	(444)	-	-	_
Unrealized warranty					
expense	943	(88)	-	-	855
Remeasurement of					
defined benefit					
plans	(85)	_	99	-	14
Exchange differences					
arising on					
translation of					
foreign operations	329	-	(329)	-	-
Others	_	1			1
Deferred income tax assets	\$5,513	\$1,109	(\$230)	\$-	\$6,392
Deferred net profit	-	(\$5,653)	-	(\$77)	(\$5,730)
Deferred income tax					
liabilities	\$-	(\$5,653)	\$-	(\$77)	(\$5,730)

2016 Foreign exchange January Recognize in Recognize in other December 1,2016 profit or loss comprehensive profit adjustments 31,2016 or loss Temporary differences Unrealized defined benefit pensions \$-\$465 \$30 \$-\$495 Loss on valuation of accounts receivable 278 411 689 Unrealized exchange loss (gains) (1,161)2,193 1,032 Loss (gain) on valuation of financial assets 342 (342)Depreciation expense 1,701 1,666 (35)Unrealized sales profit 863 (863)Loss (gain) on investment using equity method (1,559)2,003 444 Unrealized warranty expense 943 943 Remeasurement of defined benefit plans (98)(85)13 Exchange differences arising on translation of foreign operations (140)329 469 Loss carryforwards 375 (375)

D. Unrecognized deductible temporary difference amount of deferred income tax assets:

\$371

\$-

\$5,513

\$3,965

Deferred income tax assets

\$1,177

	December	December	
	31,2017	31,2016	
Deductible temporary difference from investment using the	\$4,197	\$21,886	

					_
equity	method				
Other deduc	tible temporary	y difference		14,174	15,975
				\$18,371	\$37,861
E.	Unused loss ca	arryforwards as follow:			
	In Taiwan area	<u>a</u> :			
		D	ecember 31,	2017	
	Year Incurred	Audited/Declared amount	Unused Cre	ditable Amount	Usable Until Year
	2017	Estimated amount		\$830	2027
		D	ecember 31,	2016	
	Year Incurred	Audited/Declared amount	Unused Cre	ditable Amount	Usable Until Year
	2015	Audited amount		\$2,115	2025
	2016	Declared amount		18,246	2026
				\$20,361	
F.	Unrecognized	deductible temporary differ	ence amount	of deferred inco	ome tax liabilities:
				December	December
				31,2017	31,2016
	Taxable tempo	orary difference from invest	ment using		
	the equity me	thod		\$52,997	\$-
G.	Integrated inco	ome tax information of the C	Company:		
			Decen	nber 31, 2017	December 31, 2016
	Balance of the	Imputation Credit Account		\$14,692	\$31,854

According to the Income Tax Act, the creditable ratio for individual shareholders residing in the Republic of China is half of the original creditable ratio. However, according to the Income Tax Act revised in January 2018, the part of the Integrated Income Tax System will be repealed on January 1, 2018. There will no longer be any imputation tax credit.

2017(Expected)

15.73%

2016(Actual)

24.79%

H. The Company's income tax returns through 2015 have been assessed and approved by the Tax Authority.

Tax creditable ratio of earnings distribution

## (26) Earnings per Share

	2017	2016
Basic earnings per share	\$6.00	\$2.30
Diluted earnings per share	\$6.00	\$2.30

Earnings per share is computed as follows:

	Amount (In Thousands)	Number of Shares (In Thousands)	Earnings Per Share (NT\$)
2017			
Basic earnings per share			
Net income attributable to common			
shareholders of the parent	\$265,670	44,244	\$6.00
Effect of dilutive potential common shares			
Diluted earnings per share			
Net income attributable to common shareholders of the parent (including effect of dilutive potential common			
shares)	\$265,670	44,244	\$6.00
2016			
Basic earnings per share			
Net income attributable to common shareholders of the parent	\$101,354	44,142	\$2.30
Effect of dilutive potential common shares			
Diluted earnings per share			
Net income attributable to common			
shareholders of the parent (including			
effect of dilutive potential common			
shares)	\$101,354	44,142	\$2.30

# 7. RELATED PARTY TRANSACTIONS

In preparing the consolidated financial statements, the transaction amounts and balances between the Company and its subsidiaries (the Company's related parties) had been eliminated and were not disclosed in this Note. The significant transactions between the Group and other related parties were as follows:

#### (1) Related party name and categories:

Related Party Name	Related Party Categories
Brogent Japan Entertainment Joint-Stock Corporation	Joint venture
KODANSHA TAIWAN MEDIA GROUP CO., LTD.	Associates
KODANSHA LTD.	Associates
SUNNY ENTERPRISES CO., LTD.	Associates
MUSE COMMUNICATION CO., LTD.	Associates

## (2) Significant transactions with related parties

#### A. Revenues

Type of Re	lated Parties	2017	2016
Entities with significant subsidiary	influence over the	\$-	\$25,445
B. Purchases			
Type of Re	lated Parties	2017	2016
Entities with significant subsidiary	influence over the	\$-	\$4,456
C. Receivables from related	l parties		
Financial Statement Type of Related Pa Items		December 31, 2017	December 31, 2016
Accounts Entities with significant influence parties over the subsidiary		\$-	\$25,681
D. Acquirement of other ass	sets		
Type of Re	lated Parties	2017	2016
Entities with significant subsidiary	influence over the	\$-	\$316
E. Other related parties tran	sactions		
Financial Statement Items	Type of Related Parties	2017	2016
Other revenue  Entities with significant influence over the subsidiary  Manufacturing expenses  Entities with significant influence over the subsidiary		\$144	\$120
		\$-	\$1,964
Administrative expenses	Entities with		
	significant influence		
	over the subsidiary	\$-	\$565

The sales prices and payment terms between the Group and its related parties are not significantly different from those of the non-related parties. For other related party transactions without similar classification, prices and terms are determined independently in accordance with terms mutually agreed by both parties.

#### (3) Key management compensation was as follows:

	2017	2016	
Short-term employee benefits	\$19,274	\$15,867	
Post-employment benefits	535	410	
Total	\$19,809	\$16,277	

## 8 · PLEDGED ASSETS

Pledged Assets	December 31, 2017	December 31, 2016	Purpose
Other financial assets-current (Pledged time deposits)	\$34,825	\$133,620	Construction performance guarantee and warranty
Other financial assets-noncurrent (Pledged time deposits)	15,000	15,000	Lease development guarantee
Other financial assets-current (Restricted assets-reserve account)	6,158	-	Construction performance guarantee
Land	139,868	139,868	Long-term loans
Buildings	433,379	449,848	Long-term loans
Total book value	\$629,230	\$738,336	

# 9. <u>SIGNIFICANT CONTINGENT LIABILITIES AND UNRECOGNIZED</u> <u>CONTRACT COMMITMENTS</u>

- (1) As of December 31, 2017 and 2016, the Group had outstanding notes payable for the purpose of construction performance guarantee and warranty amounting to NT\$15,468 thousand.
- (2) As of December 31, 2017 and 2016, the Group had outstanding refundable deposits for the purpose of construction performance guarantee and warranty amounting to NT\$66,519 thousand and NT\$182,826 thousand, respectively.

#### (3) Significant Operating Lease Arrangements

In order to raise up the technical level, corporate image, and focus on research and development resources in response to future continual growth, the Company has increased its capacity to achieve the goal of sustainable management. The Company leased 1.85 hectares of land from the Kaohsiung Software Technology Park to establish the Operations Research and Development Center on February 29, 2012. The lease has a period of 20 years, beginning from March 14, 2012 to March 13, 2032, and the lease agreements can be renewed upon

expiration. As of December 31, 2017, the Company had pledged time deposits for the purpose of lease development guarantee amounting to NT\$15,000 thousand. The lease payments recognized in 2017 and 2016 were NT\$8,805 thousand and NT\$7,424 thousand, respectively.

Notified by Kaohsiung City Government, the monthly lease fee for land has been adjusted from NT\$ 50 to NT\$ 68.75 per square meter starting on February 1, 2016. However, in order to improve the investment in Export Processing Zone, to create high-quality industrial environment and to reduce the impact from the increase of assessed present value of the land announced in 2016, the Zone Administration has introduced a lease fee relief program for the period from January 1 to December 31, 2017. Accordingly, the monthly lease fee of land has been adjusted from NT\$ 68.75 to NT\$ 53.76 per square meter.

The future aggregated minimum lease payments are as follows:

Years Range on the Lease	December 31, 2017	December 31, 2016
Within 1 year	\$12,211	\$9,068
Over 1 year and not later than 5 years	60,441	57,388
Later than 5 years	140,455	155,719
Total	\$213,107	\$222,175

- (4) The Company has entered into a construction contract for indoor playground equipment of the theme park amounting to NT\$375,000 thousand in July 2014. The buyer shall made an initial payment of NT\$150,000 thousand for construction work incurred by the Company; with the remaining NT\$225,000 thousand to be paid off from proceeds from the profit sharing of ticket sales. Upon completion of full payments of \$375,000, the buyer is obligated to continue to share the profit generated from ticket sales.
- (5) The Company has entered into a copyright contract including franchise fees amounting to 6,250 thousand yen and guaranteed royalties amounting to 48,000 thousand yen, with the seller in October 2014. The Company shall continue to remitting royalties payments based on the contract provision even through the guaranteed royalties are insufficient during the copyright period.

## 10. <u>SIGNIFICANT DISASTER LOSS</u>

None

## 11. SIGNIFICANT EVENTS AFTER THE REPORTING PERIOD

None

## 12. OTHERS

#### (1) Financial Instruments

#### A. Categories of financial instruments

	December 31, 2017	December 31, 2016
Financial Assets		
Cash and cash equivalents	\$710,647	\$482,221
Financial assets at fair value through profit or loss	230,967	135,675
Debt investments with no active market-current	196,066	533,600
Accounts and notes receivable	225,968	312,405
Accounts and notes receivable-related parties	-	25,681
Other receivables	2,721	22,066
Held-to-maturity financial assets-noncurrent	35,570	33,900
Financial assets carried at cost-noncurrent	17,856	25,356
Refundable deposits	9,794	9,129
Other financial assets	55,983	148,620
Long-term receivables	9,656	
Total	\$1,495,228	\$1,728,653
Financial Liabilities		
Short-term bank loans	\$-	\$20,000
Accounts and notes payable	50,923	164,491
Other payables	96,101	77,786
Long-term bank loans (including current portion)	381,050	350,897
Total	\$528,074	\$613,174

#### B. Financial risk management objectives

The Group manages its exposure to market risk (including foreign currency risk, interest rate risk and price risk), credit risk and liquidity risk with the objective to reduce the potentially adverse effects the market uncertainties may have on its financial performance.

The plans for material treasury activities are reviewed by the Board of Directors in accordance with procedures required by relevant regulations and internal controls. During the implementation of such plans, the Group must comply with certain treasury procedures that provide guides for overall financial risk management and segregation of duties.

#### C. Market risk

The Group is exposed to the market risks arising from changes in foreign exchange rates and interest rates.

#### (a) Foreign currency risk

Majority of the Group's operating activities are denominated in foreign currencies. Consequently, the Group is exposed to foreign currency risk.

The Group's sensitivity analysis to foreign currency risk is mainly focused on the foreign currency monetary items at the end of the reporting period. Assuming an unfavorable (or favorable) 10% movement in the levels of the United States dollar against the New Taiwan dollar, the net income for the years ended December 31, 2017 and 2016 would have decreased (or increased) by NT\$210,139 thousand and NT\$126,016 thousand, respectively. Assuming an unfavorable (or favorable) 10% movement in the levels of the Canadian dollar against the New Taiwan dollar, the net income for the years ended December 31, 2017 and 2016 would have decreased (or increased) by NT\$3,065 thousand and NT\$1,200 thousand, respectively. Assuming an unfavorable (or favorable) 10% movement in the levels of the Euro against the New Taiwan dollar, the net income for the years ended December 31, 2017 and 2016 would have decreased (or increased) by NT\$7,103 thousand and NT\$3,193 thousand, respectively. Assuming an unfavorable (or favorable) 10% movement in the levels of the Chinese Yuan against the New Taiwan dollar, the net income for the years ended December 31, 2017 and 2016 would have decreased (or increased) by NT\$54,100 thousand and NT\$9,347 thousand, respectively.

#### (b) Interest rate risk

Interest rate risk refers to the risk that the fair value of financial instruments will change as a result of changes in market interest rates. The Group is exposed to interest rate risk arising from fixed-income investments and fixed-rate loans.

The Group's sensitivity analysis to interest rate risk is mainly focused on changes in interest rates of fixed-income investments and fixed-rate loans at the end of the reporting period. Assuming an increase (or decrease) in interest rates of 10 basis point (0.1%), the net income for the years ended December 31, 2017 and 2016 would have decreased (or increased) by NT\$119 thousand and NT\$160 thousand, respectively.

#### (c) Other price risk

The Group is exposed to price risk arising from financial assets and liabilities at fair value through profit or loss.

The Group's sensitivity analysis to price risk is mainly focused on changes in fair value at the end of the reporting period. Assuming an increase (or decrease) of 7% in prices of financial instruments, the net income for the years ended December 31, 2017 and 2016 would have increased (or decreased) by NT\$16,168 thousand and NT\$9,497 thousand, respectively.

#### D. Credit risk management

Credit risk refers to the risk that a counterparty will default on its contractual obligations resulting in financial loss to the Group. The Group is exposed to credit risk from operating activities, primarily accounts receivables, and from financing activities, primarily bank deposits, fixed-income investments and other financial instruments. Credit risk is managed separately for business related and financial related exposures.

#### (a) Business related credit risk

The Group has set the procedures for business related credit risk to maintain the quality of accounts receivable. The Group assesses the credit quality of the customers by taking into account their financial position, the credit rating agencies' rating, the Group's internal credit rating, historical trading records, current economic situation and other factors. The Group also uses some credit enhancement instruments such as prepayment for purchases and credit insurance to reduce certain customers' credit risk.

As of December 31, 2017 and 2016, the Group's top three largest customers accounted for 69.91% and 71.64% of accounts receivable, respectively. The Group believes the concentration of credit risk is insignificant for the remaining accounts receivable.

#### (b) Financial credit risk

The Group monitors and reviews credit risk of bank deposits, fixed-income investments and other financial instruments. The counterparties are banks with good credit quality, financial institutions with investment grade or above, corporations and government agencies, so there is no significant compliance concerns and credit risk.

#### E. Liquidity risk management

The objective of liquidity risk management is to ensure the Group has sufficient cash and cash equivalents, highly liquid securities and adequate bank lines to maintain financial flexibility.

The table below summarizes the maturity profile of the Group's financial liabilities based on contractual undiscounted payments, including principal and interest.

	Less than 1 year	2-3 years	4-5 years	Over 5 years	Total
December 31, 2017		_			_
Accounts and notes payables	\$50,923	\$-	-	-	\$50,923
Other payables	96,101	-	-	-	96,101
Long-term bank loans	45,090	88,973	54,391	237,960	426,414
Total	\$192,114	\$88,973	\$54,391	\$237,960	\$573,438

	Less than 1 year	2-3 years	4-5 years	Over 5 years	Total
December 31, 2016					
Short-term bank loans	\$20,000	\$-	\$-	\$-	\$20,000
Accounts and notes payables	164,491	-	-	-	164,491
Other payables	77,786	-	-	-	77,786
Long-term bank loans	47,847	55,434	54,814	263,279	421,374
Total	\$310,124	\$55,434	\$54,814	\$263,279	\$683,651

#### F. Fair value of financial instruments

(a) Fair value of financial instruments carried at amortized cost

The Group considers that the carrying amounts of financial assets and financial liabilities carried at amortized cost in the consolidated financial statements approximate to their fair values.

- (b) Valuation techniques and assumptions used in fair value measurement are as follows:
  - I. The fair values of cash and cash equivalents, accounts receivable, other financial assets-current, short-term loans and accounts payable are approximately equal to the carry amounts due to their short maturity.
  - II. The fair values of financial assets and financial liabilities with standard terms and trading in active liquid markets are determined with reference to quoted market prices (includes publicly traded stocks and beneficiary certificates).
  - III. The fair values of other financial assets and financial liabilities are determined in accordance with generally accepted pricing models based on discounted cash flow analysis.
- (c) Fair value measurements recognized in the consolidated balance sheets

The following table provides an analysis of financial instruments that are measured subsequent to initial recognition at fair value, grouped into Levels 1 to 3 based on the degree to which the fair value is observable:

- I. Level 1 fair value measurements are those derived from quoted prices (unadjusted) in active markets for identical assets or liabilities;
- II. Level 2 fair value measurements are those derived from inputs other than quoted prices included within Level 1 that are observable for the asset or liability, either directly (i.e. as prices) or indirectly (i.e. derived from prices); and
- III. Level 3 fair value measurements are those derived from valuation techniques that include inputs for the asset or liability that are not based on observable market data

(unobservable inputs).

#### Financial assets and liabilities measured at fair value on a recurring basis

Financial instruments that are measured subsequent to initial recognition at fair value are primarily publicly traded stocks and beneficiary certificates that their fair value measurements are those derived from quoted prices in active markets for identical assets.

The following table presents the Group's financial assets and liabilities measured at fair value on a recurring basis:

_	December 31, 2017				
	Level 1	Level 2	Level 3	Total	
Financial Assets at					
Fair Value Through					
Profit or Loss					
Beneficiary					
certificates	\$226,727	\$-	\$-	\$226,727	
Publicly traded stocks	4,240	_		4,240	
- -	\$230,967	\$-	\$-	\$230,967	
	December 31, 2016				
	Level 1	Level 2	Level 3	Total	
Financial Assets at					
Fair Value Through					
Profit or Loss					
Beneficiary					
certificates	\$135,675	\$-	\$-	\$135,675	

There were no transfers between Level 1 and Level 2 of the fair value hierarchy or assets and liabilities held as of December 31, 2017 and 2016 that are measured at fair value on a recurring basis

There were no purchases and disposals for assets on Level 3 for the years ended December 31, 2017 and 2016, respectively.

#### (2) Capital Risk Management

The Group's objective of capital management is to maintain robust credit rating and good capital ratio to support business operations and maximize shareholders' interests. In order to maintain and adjust the capital structure, the Group may adjust the amount of dividends paid to shareholders, return capital to shareholders or issue new shares.

# (3) <u>Information about Foreign Currency Financial Assets and Liabilities with a Significant Impact on the Group</u>

	De	ecember 31, 20	17	De	ecember 31, 20	16
	Foreign Currencies	Exchange Rate	TWD	Foreign Currencies	Exchange Rate	TWD
Financial Assets						
Monetary items						
USD	\$71,177	29.76	\$2,118,228	\$39,744	32.25	\$1,281,740
CAD	1,282	23.91	30,653	502	23.91	12,003
EUR	1,997	35.57	71,033	1,011	33.90	34,273
CNY	125,044	4.57	571,451	22,123	4.62	102,208
JPY	180	0.26	47	180	0.28	50
Non-monetary items						
JPY	19,590	0.26	5,093	33,333	0.28	9,333
Financial Liabilities						
Monetary items						
USD	\$566	29.76	\$16,844	\$669	32.25	\$21,575
EUR	-	-	-	69	33.90	2,339
CNY	6,664	4.57	30,454	1,891	4.62	8,736

## 13. <u>ADDITIONAL DISCLOSURES</u>

## (1) Related Information on Significant Transactions

No.	Items	Table
1	Financings provided	1
2	Endorsement/guarantee provided	2
3	Marketable securities held at the end of the period (excluding	3
	investments in subsidiaries, associates and jointly controlled entities)	
4	Aggregate purchases or sales of the same securities reaching	None
	NT\$300 million or 20% of the paid-in capital or more	
5	Acquisition of individual real estate reaching NT\$300 million or	None
	20% of the paid-in capital or more	
6	Disposal of individual real estate reaching NT\$300 million or 20%	None
	of the paid-in capital or more	
7	Total purchases from or sales to related parties reaching NT\$100	4
	million or 20% of the paid-in capital or more	
8	Receivables from related parties reaching NT\$100 million or 20%	5
	of the paid-in capital or more	
9	Derivative financial instruments undertaken during the reporting	None
	period	
10	Others: The business relationship between the parent and the	6
	subsidiaries and significant transactions between them	

## (2) <u>Information on Investees</u>

Please see Table 7 attached (excluding the investee in Mainland China).

## (3) <u>Information on Investments in Mainland China</u>

Please see Table 8 attached.

Table 1: Financings provided as of December 31, 2017

(Amounts in Thousands of New Taiwan Dollars, Unless Specified Otherwise)

N	Financing	Counter	Financial	Related	Maximum	Ending Balance	Amount Actually	Interest	Nature for	Transaction	Reason for	Allowance	Coll	ateral	Financing	Financing
0.	Company	-party	Statement	Party	Balance for the	(Foreign	Drawn (Foreign	Rate	Financing	Amounts	Financing	for Bad	Item	Value	Limits	Company's
			Account		Period (Foreign	Currencies in	Currencies in		(Note 4)			Debt			for Each	Total
					Currencies in	Thousands)	Thousands)								Borrowing	Financing
					Thousands)	(Note 3)									Company	Amount Limits
					(Note 3)										(Note 2)	(Note 1)
0	Brogent	Brogent	Other													
	Technologies	Global	receivables	Yes	\$264,352	\$264,352	\$-		2	\$-	Operating	\$-	_	\$-	\$274,699	\$1,098,799
	Inc.	Inc.	from related	168	\$204,332	\$204,332	φ-	-	2	φ-	capital	φ-	-	φ-	\$274,099	\$1,090,799
			parties													
		Brogent	Other													
		Hong	receivables	Yes	264,352	264,352			2		Operating				274,699	1,098,799
		Kong	from related	ies	204,332	204,332	-	-	2	-	capital		-	-	274,099	1,096,799
		Limited	parties													
		Brogent	Other													
		Mechan	receivables	Yes	264.252	264.252			2		Operating				274 600	1 000 700
		ical Inc.	from related	res	264,352	264,352	-	-	2	-	capital		-	-	274,699	1,098,799
			parties													

Note 1: The total amount available for lending purpose shall not exceed forty percent (40%) of Brogent Technologies Inc.'s net equity.

Note 2: Subsidy to individual subsidiaries is limited to 10% of its net equity.

Note 3: The amount was determined by the Board of Directors.

Note 4: The nature of the loan, such as:

1. Business

#### 2. The need for short-term financing

Table 2: Endorsement/guarantee provided as of December 31, 2017

(Amounts in Thousands of New Taiwan Dollars, Unless Specified Otherwise)

No.	Endorsement/	Guaranteed P	arty	Limits on	Maximum	Ending	Amount	Amount of	Ratio of	Maximum	Guarantee	Guarantee	Guarantee
	Guarantee	Name	Nature of	Endorsement/	Balance for	Balance-	Actually	Endorsement/	Accumulated	Endorsement/	Provided by	Provided by	Provided to
	Provider		Relationship	Guarantee	the Period	(Note 3)	Drawn	Guarantee	Endorsement/	Guarantee	Parent	a Subsidiary	Subsidiaries in
				Amount Provided	(Note 3)		(Foreign	Collateralized	Guarantee to	Amount	Company		Mainland
				to Each			Currents in	by Properties	Net Equity per	Allowable			China
				Guaranteed Party			Thousands)		Latest Financial	(Note 2)			
				(Note 1 and 2)					Statements				
0	Brogent	Brogent Rides	Investee of	\$824,099	\$210,180	\$210,180	-	-	7.65%	\$1,373,499	Yes	No	Yes
	Technologies	(Shanghai) Limited	Subsidiary										
	Inc.												
		Brogent Creative	Investee of	824,099	140,120	140,120	-	-	5.10%	1,373,499	Yes	No	Yes
		(Shanghai) Limited	Subsidiary										

Note 1: The amount provided to each guaranteed party shall not exceed thirty percent (30%) of Brogent Technologies Inc.'s net equity.

Note 2: The total amount of guarantee provided shall not exceed fifty percent (50%) of Brogent Technologies Inc.'s net equity.

Note 3: The amount was determined by the Board of Directors.

Table 3: <u>Marketable Securities Held as of December 31, 2017</u> (Excluding Investments in Subsidiaries, Associates and Jointly Controlled Entities)

(Amounts in Thousands of New Taiwan Dollars, Unless Specified Otherwise)

December 31, 2017								
					Carrying Value			
					(Foreign		Fair Value	
					Currencies in	Percentage of	(Foreign	
Held Company	Type and Name of Marketable	Relationship with the		Shares/Units	Thousands)	Ownership	Currencies in	Remark
Name	Securities (Note 1)	Securities Issuer (Note 2)	Financial Statement Item	(In Thousands)	(Note 3)	(%)	Thousands)	( Note 4)
Brogent	Callable Bond							
Technologies								
Inc.								
	Formosa Group (Cayman) Limited	None	Cash equivalents	-	USD 2,000	-	USD 2,000	
	<u>Fund</u>							
	Prudential Financial RMB Money	None	Financial assets at fair value	957	RMB 10,535	-	RMB 10,535	
	Market Fund RMB		through profit or loss-current					
	Yuanta Global USD Corporate Bond	None	Financial assets at fair value	983	9,394	-	9,394	
	Fund		through profit or loss-current					
	Eastspring Investments Umbrella Fund	None	Financial assets at fair value	363	5,100	-	5,100	
	- Global Bond Fund of Fund A TWD		through profit or loss-current					
	M&G Optimal Income Fund - M&G	None	Financial assets at fair value	50	USD 511	-	USD 511	
	Optimal Income Fund		through profit or loss-current					
	JPMorgan Investment Funds - Global	None	Financial assets at fair value	7	USD 1,223	-	USD 1,223	
	Income - USD		through profit or loss-current					
	JPMorgan Funds - Emerging Markets	None	Financial assets at fair value	36	USD 757	-	USD 757	

				December 31, 2017				
					Carrying Value			
					(Foreign		Fair Value	
					Currencies in	Percentage of	(Foreign	
Held Company	Type and Name of Marketable	Relationship with the		Shares/Units	Thousands)	Ownership	Currencies in	Remark
Name	Securities (Note 1)	Securities Issuer (Note 2)	Financial Statement Item	(In Thousands)	(Note 3)	(%)	Thousands)	( Note 4)
	Debt - USD		through profit or loss-current					
	JPMorgan Funds - Global Corporate	None	Financial assets at fair value	62	USD 1,062	-	USD 1,062	
	Bond - USD		through profit or loss-current					
	Nomura Asia Pacific Bond Fund-Acc	None	Financial assets at fair value	483	RMB 5,074	-	RMB 5,074	
			through profit or loss-current					
	Nomura Global Short Duration Bond	None	Financial assets at fair value	113	USD 1,204	-	USD 1,204	
	Fund USD		through profit or loss-current					
Brogent	Common Stock							
Global Inc.								
	This is Holland B.V.	None	Financial assets carried at cost	-	17,856	-	17,856	
			- noncurrent					
	Jump Media International Co., LTD.	None	Financial assets at fair value	264	8,860	0.93%	8,860	
			through profit or loss-current					
	Preferred Stock							
Brogent	This is Holland B.V.	None	Financial assets in	-	35,570	-	35,570	
Global Inc.			held-to-maturity - noncurrent					

Note 1: Marketable securities in the table refer to stocks, bonds, beneficiary certificates and other related derivative securities within the scope of IAS 39, "Financial instruments: Recognition and Measurement".

				December 31, 2017				
					Carrying Value			
					(Foreign		Fair Value	
					Currencies in	Percentage of	(Foreign	
Held Company	Type and Name of Marketable	Relationship with the		Shares/Units	Thousands)	Ownership	Currencies in	Remark
Name	Securities (Note 1)	Securities Issuer (Note 2)	Financial Statement Item	(In Thousands)	(Note 3)	(%)	Thousands)	( Note 4)

Note 2: Leave the column blank if the issuer of marketable securities is non-related party.

Note 4: The number of shares of securities and their amounts pledged as security or pledged for loans and their restrictions on use under some agreements should be stated in the footnote if the securities presented herein have such conditions.

Table 4: Intercompany Relationships and Significant Intercompany Transactions or 20% of the Paid-in Capital or More

(Amounts in Thousands of New Taiwan Dollars, Unless Specified Otherwise)

							Reasons and	Situations of			
							Different of Trac	ding Conditions			
				Transaction Details			and General	Transactions	Notes/Accounts R	deceivables or Payables	
Purchases										Ratio of Total	
/Sales	Name of	Nature of			Ratio of Total	Payment		Payment		Notes/Accounts	
Company	transactions	Relationship	Purchases/Sales	Amounts	Purchases/Sales	Terms	Unit Price	Terms	Ending Balance	Receivables or Payables	Note
Brogent	Brogent Mechanical	Subsidiary	Purchases	\$128,465	18%	OA 60 Days	\$-	\$-	(\$55,934)	(55%)	
Technologies	Inc.										
Inc.											
	Brogent Hong Kong	Subsidiary	Sales	166,391	14%	OA 60 Days	-	-	93,238	21%	
	Limited										
	Brogent Rides	Investee of	Sales	127,383	11%	OA 60 Days	-	-	91,300	21%	

Note 3: For items measured at fair value, the carrying value represents fair value adjustments less accumulated impairment. For items that are not measured at fair value, the carrying value represents original cost or amortized cost less accumulated impairment.

	(Shanghai) Limited	Subsidiary									,
Brogent Global	Brogent Creative	Associate	Sales	127,264	79%	OA 60 Days	-	-	24,651	79%	
Inc.	(Shanghai) Limited										
Brogent Hong	Brogent Creative	Investee of	Sales	219,333	100%	OA 60 Days	-	-	-	-	
Kong Limited	(Shanghai) Limited	Subsidiary									

Table 5: <u>RECEIVABLES FROM RELATED PARTIES AMOUNTING TO AT LEAST NT\$100 MILLION OR 20% OF THE PAID-IN CAPITAL</u>

(Amounts in Thousands of New Taiwan Dollars, Unless Specified Otherwise)

Company Name	Related Party	Nature of	Ending Balance	Turnover	Ove	erdue	Amounts Received	Allowance	Note
		Relationships	(Foreign Currencies	Day	Amount	Action	in Subsequent	for Bad Debts	
			in Thousands)			Taken	Period		
Brogent	Brogent Hong	Subsidiary	\$93,238	82	\$-	-	\$-	\$-	
Technologies Inc.	Kong Limited								
	Brogent Rides	Investee of	91,300	91	-	-	-	-	
	(Shanghai) Limited	Subsidiary							

Note 1: The calculation of turnover days excludes other receivables from related parties.

## Table 6: Intercompany Relationships and Significant Intercompany Transactions

(Amounts in Thousands of New Taiwan Dollars/Foreign Currencies in Thousands)

				7	Transaction situ	ations	
			Nature of			Transacti	Percentage of
	Name of		Relationship			on Terms	Consolidated Net
Numbers	transactions	Counterparty	(Note1)	Financial Statements Items	Amounts	(Note2)	Revenue or Total Assets
0	Brogent	Brogent Mechanical Inc.	1	Payables to related parties	\$57,970	-	2%
	Technologies			Prepayments	71,280	-	2%
	Inc.			Purchases	128,465	-	8%
		Brogent Global Inc.	1	Construction receipts payable	60,000	-	2%
				Sales	9,386	-	1%
		Brogent Hong Kong Limited	1	Receivables to related parties	93,238	-	3%
				Construction receipts payable	240,482	-	7%
				Sales	166,391	-	11%

				7	Fransaction situ	ations	
			Nature of			Transacti	Percentage of
	Name of		Relationship			on Terms	Consolidated Net
Numbers	transactions	Counterparty	(Note1)	Financial Statements Items	Amounts	(Note2)	Revenue or Total Assets
		Brogent Rides (Shanghai) Limited	1	Receivables to related parties	91,300	-	3%
				Construction receipts payable	91,300	-	3%
				Sales	127,383	-	8%
1	Brogent	Brogent Global Inc.	2	Prepayments	43,528	-	1%
	Hong Kong	Brogent Creative (Shanghai) Limited	2	Construction receipts payable	USD 8,253	-	7%
	Limited			Advance by projects	USD 1,450	-	1%
				Sales	USD 7,205	-	14%
2	Brogent	Brogent Creative (Shanghai) Limited	2	Construction receipts payable	24,651	-	1%
	Global Inc.			Receivables to related parties	24,651	-	1%
				Sales	127,264	-	8%

Note1: "1" represents the transactions from parent company to subsidiary.

Note2: The sales prices and payment terms of intercompany sales are not significantly different from those to third parties. For other intercompany transactions, prices and terms are determined in accordance with mutual agreements.

<sup>&</sup>quot;2" represents the transactions from subsidiary to subsidiary.

Table 7: <u>Information on Investees</u> (Excluding the Investee in Mainland China)

(Amounts in Thousands of New Taiwan Dollars, Unless Specified Otherwise)

				Original Invest	ment Amount	Balance	as of Decemb	er 31, 2017			
				December 31,				Carrying		Share of	
				2017(Foreign			Percentage	Value(Foreign	Net Income	Profits/Losses	
Investor	Investee			Currencies in	December	Shares (In	of	Currencies in	(Loss) of the	of Investee	
Company	Company	Location	Business Scope	Thousands)	31, 2016	Thousands)	Ownership	Thousands)	Investee	(Note 1)	Note
Brogent	Brogent	Taoyuan	Manufacture and	\$55,000	\$55,000	7,200	61.11%	\$83,572	\$15,037	\$9,189	Subsidiary
Technologies	Mechanical	City	sales of the								Subsidiary
Inc.	Inc.		simulator rides								
			and its key								
			components								
	Brogent	Kaohsiung	Development and	9,000	\$9,000	900	60.00%	8,332	(831)	(506)	Subsidiary
	Creative Inc.	City	sales of the								Subsidiary
			peripheral								
			products of								
			simulator rides								
	Brogent Hong	Hong Kong	Reinvestment and	54,063	54,063	-	100.00%	103,398	55,610	55,610	Subsidiary
	Kong Limited		trading business	(USD 1,700)	(USD 1,700)			(USD3,474)	(USD 1,827)	(USD 1,827)	
	Brogent Global	Kaohsiung	Development and	300,000	300,000	30,000	100.00%	304,911	34,117	26,487	
	Inc.	City	management	,	,	,		,	,	,	Subsidiary
			business of								
			self-operated								
			outlets								
Brogent Hong	Brogent Japan	Tokyo	Management	10,161	7,458	-	40.00%	8,061	(2,552)	Note 2	
	Entertainment		business and	(JPY 35,000)	(JYP25,000)			(JPY 30,511)			Joint
Kong Limited	Joint-Stock		development		, , ,			, , ,	(JPY (9,407))		Venture
	Corporation		and sales of the								
			peripheral								
			products of								
			simulator rides								
			in Japan								

Note 1: The share of profits (losses) of investee recognized in current period concludes the components of unrealized profit or loss from intercompany transactions.

Note 2: The share of profits/losses of the investee company is not reflected herein as such amount is already included in the share of profits/losses of the investor company.

Table 8: Information on Investments in Mainland China

(Amounts in Thousands of New Taiwan Dollars/Foreign Currencies in Thousands)

					Investme	nt Flows	Accumulated					Accumulated
				Accumulated			Outflow of					Inward
				Outflow of			Investment	Net Income			Carrying	Remittance of
		Total Amount	Method of	Investment from			from Taiwan as	(Loss) of the	Percentage		Amount as of	Earnings as of
		of Paid-in	Investment	Taiwan as of			of December	Investee	of	Share of	December 31,	December 31,
Investee Company	Main Businesses	Capital	(Note 1)	January 1, 2017	Outflow	Inflow	31, 2017	Company	Ownership	Profits/Losses	2017	2017
Brogent Rides (Shanghai)	Import and export	\$22,690	2	\$22,690	\$-	\$-	\$22,690	\$45,139	100%	\$45,139	\$64,526	\$-
Limited	business	(USD 700)		(USD 700)			(USD 700)	(USD 1,483)			(USD 2,168)	
											(Note2)	
Brogent Creative	Development and	14,961	3	-	-	-	-	30,674	100%	30,674	43,483	-
(Shanghai) Limited	management	(RMB 3,000)						(RMB 6,810)			(RMB 9,525)	
	business of										(Note2)	
	self-operated											
	outlets											

Accumulated Investment in Mainland China as of December 31, 2017	Investment Amounts Authorized by Investment Commission, MOEA	Upper Limit on Investment	
\$22,690	\$22,690	\$1,648,199	
(USD 700)	(USD 700)	. , ,	

Note 1: Investment methods are classified into the following three categories; fill in the number of category each case belongs to:

- (1) Directly invest in a company in Mainland China.
- (2) Through investing in an existing company in the third area (Brogent Hong Kong Limited), which then invested in the investee in Mainland China.
- (3) Others.

Note 2: Amount was recognized based on the audited financial statements.

### 14. OPERATING SEGMENTS INFORMATION

#### (1) **Operating Segments**

The Group's revenues are principally from the research, development, design, production and sales of the media-based attraction (MBA). The Group upholds the concept of sustainable development, and achieve the objective of making profits for the shareholders in the coming years. The Group executes the operating strategy of double C by taking a two-pronged approach ("channel" and "content") to transform into the cooperators of the entertainment industry from a supplier of amusement park facilities. In the meantime, the Group implements the diversification strategy, the profit sharing model, and the integration of the one-time outright sale of equipment to expand the sites of global sales and optimize the product content and value.

The Group's operating decision maker reviews the Groups' overall operating results to make decisions about resource allocation and assess the Groups' overall performance. Therefore, the Group has a single operating segment.

#### (2) Geographic Information

	Reve	nue	Noncurrent Assets			
	2017	2016	December 31, 2017	December 31, 2016		
Taiwan	\$25,815	\$107,566	\$957,128	\$956,412		
Asia	1,209,646	389,411	-	-		
Europe	115,568	356,336	114,470	-		
United States	152,023	28,357	-	-		
Australia	11,417	-				
Total	\$1,514,469	\$881,670	\$1,071,598	\$956,412		

The Group categorized the revenues mainly by region. Noncurrent assets include property, plant and equipment, intangible assets and other assets, except for financial instruments, deferred tax assets and pension assets.

#### (3) Production and Service Information

Production/Service	2017	2016		
Construction contract revenue	\$1,436,045	\$818,109		
Mobile phone software revenue	-	25,308		
Royalty revenue	18,461	14,316		
Service and maintenance revenue	56,074	17,043		
Others	3,889	6,894		
Total	\$1,514,469	\$881,670		

## (4) Major Customer's Information

		2017	2016			
Customer	Amount	Percentage of Net Revenue	Amount	Percentage of Net Revenue		
Customer R	\$432,527	28.56	\$105,848	12.00		
Customer T	320,163	21.14	84,256	9.56		
Customer A	161,699	10.68	-	-		
Customer B	131,082	8.66	-	-		
Customer C	105,803	6.99	-	-		
Customer D	77,771	5.14	-	-		
Customer S	51,781	3.42	103,201	11.71		
Customer Q	45,071	2.98	252,980	28.69		
Customer O	28,892	3.45	111,023	12.59		
Customer P	10,795	0.71	118,480	13.44		

智崴資訊科技股份有限公司



董事長 黄仲銘

